# V23054D1020F104 ACTIVE

### Axicom | Axicom Cradle Relay S

TE Internal #: 9-1393812-3

Signal Relays, 260 VDC Contact Voltage, 250 VAC Contact Voltage, 1000 mW Coil Power (DC), Screw Mount / Socket, Axicom Cradle

Relay S

View on TE.com >



Relays, Contactors & Switches > Relays > Signal Relays > Cradle S Signal Relay V23054



Contact Voltage Rating: 260 VDC

Signal Relay Coil Power Rating (DC): 1000 mW

Signal Relay Mounting Type: Screw Mount, Socket

Signal Relay Terminal Type: Plug-In, Solder

All Cradle S Signal Relay V23054 (34)

### **Features**

### **Product Type Features**

Relay Type	Cradle S Relay V23054/V23062
Relay Style	Cradle S Relay
Product Type	Relay

#### **Electrical Characteristics**

Electrical Characteristics	
Coil Power Rating Class	800 – 1000 mW
Actuating System	DC
Input Voltage	250 VDC
Insulation Initial Dielectric Between Open Contacts	500 Vrms
Contact Limiting Short-Time Current	5 A
Insulation Initial Dielectric Between Contacts and Coil	1000 Vrms
Insulation Initial Dielectric Between Coil/Contact Class	500 – 1000 V
Insulation Initial Dielectric Between Adjacent Contacts	100 Vrms
Power Consumption	800 mW
Insulation Initial Resistance	1000 ΜΩ
Contact Limiting Making Current	5 A
Coil Resistance	630 Ω
Contact Limiting Continuous Current	5 A
Coil Type	Monostable



Contact Limiting Breaking Current	5 A
Contact Voltage Rating	260 VDC
Signal Relay Coil Power Rating (DC)	1000 mW
Signal Relay Coil Voltage Rating	24 VDC
Signal Relay Contact Switching Voltage (Max)	260 VDC
Signal Relay Coil Magnetic System	Monostable, DC
Body Features	
Weight	25 g[.881 oz]
Contact Features	
Contact Plating Material	Gold Flash
Contact Current Class	2 – 5 A
Signal Relay Terminal Type	Plug-In, Solder
Signal Relay Contact Current Rating	2 A
Signal Relay Contact Arrangement	4 Form C (CO)
Contact Material	Gold F
Contact Number of Poles	2
Termination Features	
Termination Type	Solder Terminals
Mechanical Attachment	
Signal Relay Mounting Type	Screw Mount, Socket
Signal Relay Mounting Type  Dimensions	Screw Mount, Socket
	Screw Mount, Socket  16 – 20 mm
Dimensions	
Dimensions  Width Class (Mechanical)	16 – 20 mm
Dimensions  Width Class (Mechanical)  Width	16 – 20 mm 19 mm[.748 in]
Dimensions  Width Class (Mechanical)  Width  Height	16 – 20 mm 19 mm[.748 in] 30 mm[1.181 in]
Dimensions  Width Class (Mechanical)  Width  Height  Length Class (Mechanical)	16 – 20 mm 19 mm[.748 in] 30 mm[1.181 in] 25 – 30 mm
Dimensions  Width Class (Mechanical)  Width  Height  Length Class (Mechanical)  Length	16 – 20 mm 19 mm[.748 in] 30 mm[1.181 in] 25 – 30 mm 30 mm[1.181 in]
Dimensions  Width Class (Mechanical)  Width  Height  Length Class (Mechanical)  Length  Height Class (Mechanical)	16 – 20 mm 19 mm[.748 in] 30 mm[1.181 in] 25 – 30 mm 30 mm[1.181 in]
Dimensions  Width Class (Mechanical)  Width  Height  Length Class (Mechanical)  Length  Height Class (Mechanical)  Usage Conditions	16 – 20 mm 19 mm[.748 in] 30 mm[1.181 in] 25 – 30 mm 30 mm[1.181 in] 25 – 30 mm
Dimensions  Width Class (Mechanical)  Width  Height  Length Class (Mechanical)  Length  Height Class (Mechanical)  Usage Conditions  Environmental Ambient Temperature (Max)	16 – 20 mm 19 mm[.748 in] 30 mm[1.181 in] 25 – 30 mm 30 mm[1.181 in] 25 – 30 mm



Performance Type	Standard
Packaging Features	
Packaging Method	Box & Carton

### **Product Compliance**

For compliance documentation, visit the product page on TE.com>

EU RoHS Directive 2011/65/EU	Compliant
EU ELV Directive 2000/53/EC	Compliant
China RoHS 2 Directive MIIT Order No 32, 2016	No Restricted Materials Above Threshold
EU REACH Regulation (EC) No. 1907/2006	Current ECHA Candidate List: JUNE 2023 (235) Candidate List Declared Against: JAN 2023 (233) Does not contain REACH SVHC
Halogen Content	Low Halogen - Br, Cl, F, I < 900 ppm per homogenous material. Also BFR/CFR/PVC Free
Solder Process Capability	Wave solder capable to 265°C

#### Product Compliance Disclaimer

This information is provided based on reasonable inquiry of our suppliers and represents our current actual knowledge based on the information they provided. This information is subject to change. The part numbers that TE has identified as EU RoHS compliant have a maximum concentration of 0.1% by weight in homogenous materials for lead, hexavalent chromium, mercury, PBB, PBDE, DBP, BBP, DEHP, DIBP, and 0.01% for cadmium, or qualify for an exemption to these limits as defined in the Annexes of Directive 2011/65/EU (RoHS2). Finished electrical and electronic equipment products will be CE marked as required by Directive 2011/65/EU. Components may not be CE marked. Additionally, the part numbers that TE has identified as EU ELV compliant have a maximum concentration of 0.1% by weight in homogenous materials for lead, hexavalent chromium, and mercury, and 0.01% for cadmium, or qualify for an exemption to these limits as defined in the Annexes of Directive 2000/53/EC (ELV). Regarding the REACH Regulation, the information TE provides on SVHC in articles for this part number is based on the latest European Chemicals Agency (ECHA) 'Guidance on requirements for substances in articles' posted at this URL: https://echa.europa.eu/guidance-documents/guidance-on-reach

## **Compatible Parts**



## Also in the Series | Axicom Cradle Relay S




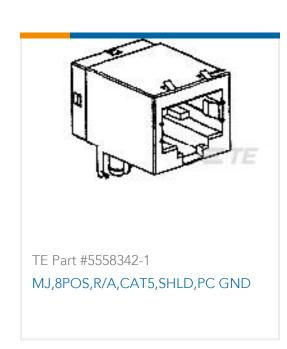


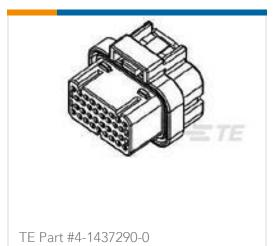
## Customers Also Bought











34POS, SUPERSEAL, REC HSG ASSY,





COMPRUBBER PLUG SILICON



### **Documents**

#### **CAD Files**

SLD,COD 1

3D PDF

3D

**Customer View Model** 

ENG\_CVM\_CVM\_9-1393812-3\_A.2d\_dxf.zip

English

**Customer View Model** 

ENG\_CVM\_CVM\_9-1393812-3\_A.3d\_igs.zip

English

**Customer View Model** 

ENG\_CVM\_CVM\_9-1393812-3\_A.3d\_stp.zip

English

By downloading the CAD file I accept and agree to the **Terms and Conditions** of use.

### **Product Specifications**

**Definitions General Purpose Relays** 

### V23054D1020F104

Signal Relays, 260 VDC Contact Voltage, 250 VAC Contact Voltage, 1000 mW Coil Power (DC), Screw Mount / Socket, Axicom Cradle Relay S



English

**Product Specification** 

English