8-6318491-6 V ACTIVE

Free Height

TE Internal #: 8-6318491-6

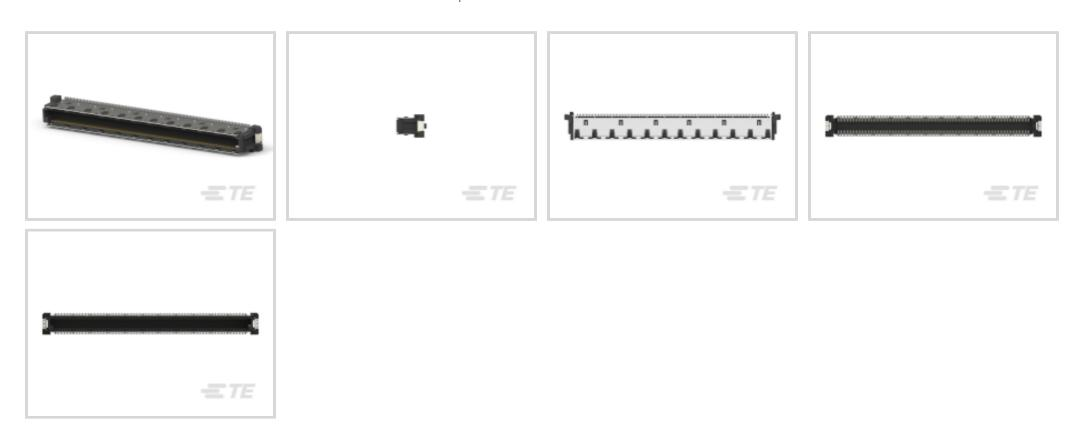
PCB Mount Header, Vertical, Board-to-Board, 220 Position, .5 mm [.

02 in] Centerline, Gold, Surface Mount, Signal, Black, Free Height

View on TE.com >



Connectors > PCB Connectors > PCB Headers & Receptacles



PCB Connector Assembly Type: PCB Mount Header

PCB Mount Orientation: Vertical
Connector System: Board-to-Board

Number of Positions: 220

Centerline (Pitch): .5 mm [.02 in]

Features

Product Type Features

Ground Feature Type	Grounding Contact, Grounding Plate
PCB Connector Assembly Type	PCB Mount Header
Connector System	Board-to-Board
Connector & Contact Terminates To	Printed Circuit Board

Configuration Features

Stackable	Yes
PCB Mount Orientation	Vertical
Number of Positions	220
Board-to-Board Configuration	Parallel

Electrical Characteristics

Dielectric Withstanding Voltage (Max)	200 VAC
Insulation Resistance	2 ΜΩ
Operating Voltage	50 VAC

Body Features



Primary Product Color	Black
Contact Features	
Contact Mating Area Length	1 mm, 1.3 mm
PCB Contact Termination Area Plating Material Thickness	1 μm[39.37 μin]
Contact Layout	Inline
PCB Contact Termination Area Plating Material	Tin
Contact Base Material	Copper Alloy
Contact Mating Area Plating Material	Gold
Contact Mating Area Plating Material Thickness	.2 μm[8 μin]
Contact Type	Pin
Contact Current Rating (Max)	.5 A
Termination Features	
Rectangular Termination Post & Tail Thickness	.2 mm[.008 in]
Rectangular Termination Post & Tail Width	.71 mm[.028 in]
Termination Method to Printed Circuit Board	Surface Mount
Mechanical Attachment	
PCB Mount Alignment Type	Locating Posts
PCB Mount Retention Type	Solder Peg
Mating Alignment	With
Mating Alignment Type	Polarization
PCB Mount Retention	With
PCB Mount Alignment	With
Connector Mounting Type	Board Mount
Housing Features	
Centerline (Pitch)	.5 mm[.02 in]
Housing Material	High Temperature Thermoplastic
Dimensions	
Connector Height	7.45 mm[.293 in]
Stack Height	8 mm, 12 mm[.472 in]
	.2 in
Usage Conditions	
Operating Temperature Range	-40 - 85 °C[-40 - 185 °F]
operating remperature hange	-0 00 C[-+0 - 100 1]



Operation/Application

Circuit Application	Signal
Industry Standards	
UL Flammability Rating	UL 94V-0
Packaging Features	
Packaging Quantity	30
Packaging Type	Tray

Product Compliance

For compliance documentation, visit the product page on TE.com>

EU RoHS Directive 2011/65/EU	Compliant
EU ELV Directive 2000/53/EC	Compliant
China RoHS 2 Directive MIIT Order No 32, 2016	No Restricted Materials Above Threshold
EU REACH Regulation (EC) No. 1907/2006	Current ECHA Candidate List: JUNE 2023 (235) Candidate List Declared Against: JUNE 2022 (224) Does not contain REACH SVHC
Halogen Content	Low Halogen - Br, Cl, F, I < 900 ppm per homogenous material. Also BFR/CFR/PVC Free
Solder Process Capability	Reflow solder capable to 245°C

Product Compliance Disclaimer

This information is provided based on reasonable inquiry of our suppliers and represents our current actual knowledge based on the information they provided. This information is subject to change. The part numbers that TE has identified as EU RoHS compliant have a maximum concentration of 0.1% by weight in homogenous materials for lead, hexavalent chromium, mercury, PBB, PBDE, DBP, BBP, DEHP, DIBP, and 0.01% for cadmium, or qualify for an exemption to these limits as defined in the Annexes of Directive 2011/65/EU (RoHS2). Finished electrical and electronic equipment products will be CE marked as required by Directive 2011/65/EU. Components may not be CE marked. Additionally, the part numbers that TE has identified as EU ELV compliant have a maximum concentration of 0.1% by weight in homogenous materials for lead, hexavalent chromium, and mercury, and 0.01% for cadmium, or qualify for an exemption to these limits as defined in the Annexes of Directive 2000/53/EC (ELV). Regarding the REACH Regulation, the information TE provides on SVHC in articles for this part number is based on the latest European Chemicals Agency (ECHA) 'Guidance on requirements for substances in articles' posted at this URL: https://echa.europa.eu/guidance-documents/guidance-on-reach

Compatible Parts

PCB Mount Header, Vertical, Board-to-Board, 220 Position, .5 mm [.02 in] Centerline, Gold, Surface Mount, Signal, Black, Free Height








TE Part # 9-6318491-6 .5FHP08H,220,S,GIG,08/Sn,HT,NSYes, W/C





.5FHR04H,220,S,GIG,08/Sn,HT,SEYes



TE Part # 3-2040713-6 .5FHP08H,220,S,GIG,30/Sn,TR,NS



TE Part # 9-1939756-6 .5FHP08H,220,S,GIG,30/Sn,HT,NS,WC



TE Part # 3-1939756-6 .5FHP08H,220,S,GIG,30/Sn,HT,NS



TE Part # 3-1939755-6 .5FHR04H,220,S,GIG,30/Sn,HT,NS



TE Part # 3-2040714-6 .5FHR04H,220,S,GIG,30/Sn,TR,NSYes



TE Part # 9-1827253-6 .5FHP05H,220,S,GIG,30/Sn,HT,NSYes

Also in the Series | Free Height

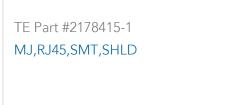


PCB Headers & Receptacles(759)

Customers Also Bought









TE Part #1-1123723-3
3.96 EP HDR ASSY 3P(NATURAL)















Documents

CAD Files

3D PDF

3D

Customer View Model

ENG_CVM_CVM_8-6318491-6_C1.2d_dxf.zip

English

Customer View Model

ENG_CVM_CVM_8-6318491-6_C1.3d_igs.zip

English

Customer View Model

ENG_CVM_CVM_8-6318491-6_C1.3d_stp.zip

English

By downloading the CAD file I accept and agree to the **Terms and Conditions** of use.

Datasheets & Catalog Pages

COM Connectors Brochure (English)

English

Product Specifications

Product Specification

English

0.5mm Pitch Board to Board Connector, Free Height Type

English

Product Environmental Compliance

Product Compliance Document

English

PCB Mount Header, Vertical, Board-to-Board, 220 Position, .5 mm [.02 in] Centerline, Gold, Surface Mount, Signal, Black, Free Height



Product Compliance Document

English