

AMP | AMP Type III+

TE Internal #: 66428-4


Power Contacts, Contact, Gold, 30-26 AWG Wire Size, .05-.15 mm² Wire Size, Wire & Cable, Crimp, Power & Signal, Socket, AMP

Type III+

View on TE.com >



Connectors > Power Connectors > Power Contacts > Pin and Socket Contacts, Type III, LP



Power Contact Type: Contact

Contact Mating Area Plating Material: Gold

Wire Size: .05 – .15 mm²

Connector & Contact Terminates To: Wire & Cable

All Pin and Socket Contacts, Type III, LP (53)

Features

Product Type Features

Power Contact Type	Contact			
Connector & Contact Terminates To	Wire & Cable			
Contact Features				
Contact Size	Size 16			
Contact Mating Area Plating Material	Gold			
Contact Current Rating (Max)	13 A			
Contact Type	Socket			
Contact Retention Within Housing	With			
Mating Pin Diameter	1.57 mm[.062 in]			
Contact Base Material	Brass			
Contact Mating Area Plating Material Thickness	.76 μm[30 μin]			
Contact Mating Area Plating Material Finish	Bright			
Wire Contact Termination Area Plating Thickness	1.27 μm[50 μin]			



Wire Contact Termination Area Plating Material	Tin
Wire Contact Termination Area Plating Material Finish	Bright
Contact Orientation	Straight
Contact Underplating Material	Nickel
Contact Underplating Material Thickness	.76 μm[30 μin]
Termination Features	
Termination Method to Wire & Cable	Crimp
Mechanical Attachment	
Wire Insulation Support	With
Dimensions	
Wire Size	.05 – .15 mm²
Compatible Insulation Diameter Range	1.02 – 1.52 mm[.04 – .06 in]
Usage Conditions	
Operating Temperature Range	-55 – 150 °C[-67 – 302 °F]
Operation/Application	
Circuit Application	Power & Signal
Packaging Features	
Packaging Quantity	1000
Packaging Method	Carton, Loose Piece
Other	
Power Connectors Comment	Insertion Tool No. 91002-1 (for Insulation Dia. 1.78 [.07] or less), No. 200893-2 (for Insulation Dia09 [2.29] max.) Extraction Tool No. 305183., Overall insulation crimp diameter, including crimp barrel, must not exceed 3.18 [.125].

Product Compliance

For compliance documentation, visit the product page on TE.com>

EU RoHS Directive 2011/65/EU	Compliant
EU ELV Directive 2000/53/EC	Compliant
China RoHS 2 Directive MIIT Order No 32, 2016	No Restricted Materials Above Threshold
EU REACH Regulation (EC) No. 1907/2006	Current ECHA Candidate List: JUNE 2023 (235)



(Candidate List Declared Against: JUN	1E
4	023 (235)	

Does not contain REACH SVHC

Halogen Content	Low Halogen - Br, Cl, F, I < 900 ppm per homogenous material. Also BFR/CFR/PVC
	Free


Solder Process Capability

Not applicable for solder process capability

Product Compliance Disclaimer

This information is provided based on reasonable inquiry of our suppliers and represents our current actual knowledge based on the information they provided. This information is subject to change. The part numbers that TE has identified as EU RoHS compliant have a maximum concentration of 0.1% by weight in homogenous materials for lead, hexavalent chromium, mercury, PBB, PBDE, DBP, BBP, DEHP, DIBP, and 0.01% for cadmium, or qualify for an exemption to these limits as defined in the Annexes of Directive 2011/65/EU (RoHS2). Finished electrical and electronic equipment products will be CE marked as required by Directive 2011/65/EU. Components may not be CE marked. Additionally, the part numbers that TE has identified as EU ELV compliant have a maximum concentration of 0.1% by weight in homogenous materials for lead, hexavalent chromium, and mercury, and 0.01% for cadmium, or qualify for an exemption to these limits as defined in the Annexes of Directive 2000/53/EC (ELV). Regarding the REACH Regulation, the information TE provides on SVHC in articles for this part number is based on the latest European Chemicals Agency (ECHA) 'Guidance on requirements for substances in articles' posted at this URL: https://echa.europa.eu/guidance-documents/guidance-on-reach

Compatible Parts





TE Part # CAT-AM71-C83998Y

One-Piece Connector, Sealed, CPC
Series 1



Series 1








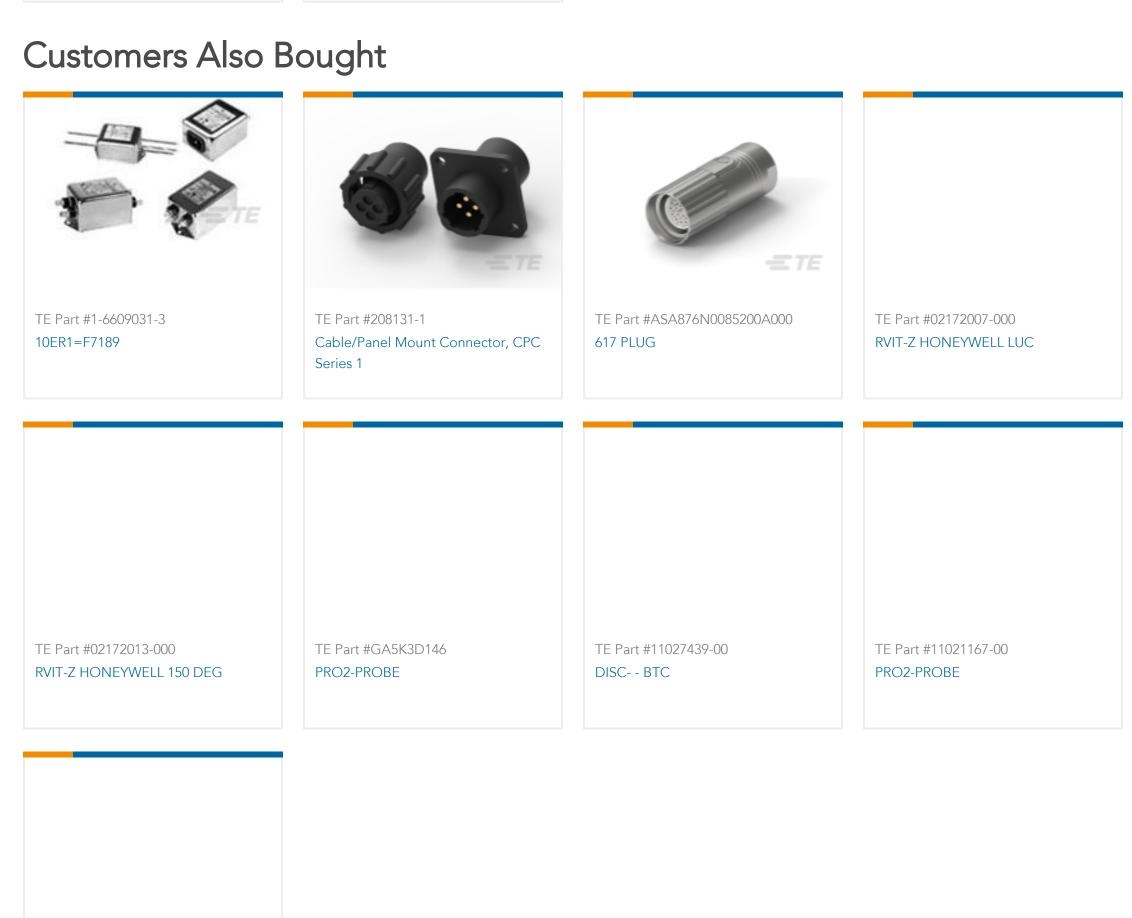




Also in the Series | AMP Type III+







Documents

TE Part #11021176-00

PRO2-PROBE

Product Drawings

III+ SKT,30-26,30AU/FL,LP

English

CAD Files

Customer View Model

ENG_CVM_CVM_66428-4_G.2d_dxf.zip

English

3D PDF



3D

Customer View Model

ENG_CVM_CVM_66428-4_G.3d_igs.zip

English

Customer View Model

ENG_CVM_CVM_66428-4_G.3d_stp.zip

English

By downloading the CAD file I accept and agree to the **Terms and Conditions** of use.

Datasheets & Catalog Pages

AMP Circular Connectors for Commercial Signal & Power Applications

English

Signal Contacts

English

M_SERIES_PIN_AND_SOCKET_CONNECTORS

English

Product Specifications

Application Specification

English

Instruction Sheets

Instruction Sheet (U.S.)

Japanese

Instruction Sheet (U.S.)

English