

FASTON | FASTON 205

TE Internal #: 60284-2

PCB Terminals, Tab, Mating Tab Width .205 in [5.21 mm], PCB Hole Diameter 3.18 mm [.125 in], Through Hole - Solder, Tin Plating,

Copper, FASTON 205

View on TE.com >



Terminals & Splices > PCB Terminals











PCB Terminal Type: Tab

PCB Thickness (Recommended): 1.57 mm [.062 in]

Termination Method to Printed Circuit Board

Mating Tab Width: 5.21 mm [.205 in]

Mating Tab Thickness: .51 mm [.02 in]

PCB Hole Diameter: 3.18 mm [.125 in]

Features

Configuration Features

Connection Capacity	Single
Contact Features	
PCB Contact Termination Area Plating Material Thickness	2.03 – 3.81 μm[80 – 150 μin]
Contact Underplating Material Thickness	1.27 μm[50 μin]
Contact Mating Area Plating Material Thickness	2.03 – 3.81 μm[80 – 150 μin]
PCB Terminal Type	Tab
Mating Tab Width	5.21 mm[.205 in]
Mating Tab Thickness	.51 mm[.02 in]
Terminal Plating Material	Tin
Contact Underplating Material	Copper
Terminal Size	5.2
Terminal Orientation	Straight
Termination Features	

Through Hole - Solder



Product Terminates To	Printed Circuit Board
Mechanical Attachment	
Wire Insulation Support	Without
Dimensions	
Extension Below Board	2.8 mm[.113 in]
Terminal Material Thickness	.5 mm[.019 in]
PCB Thickness (Recommended)	1.57 mm[.062 in]
PCB Hole Diameter	3.18 mm[.125 in]
Profile Height from PCB	9.39 mm[.374 in]
Usage Conditions	
Insulation Option	Uninsulated
Operating Temperature Range	-30 - 110 °C[-22 - 230 °F]
Industry Standards	
Agency/Standard	CSA, UL
Packaging Features	
Packaging Quantity	1000
Packaging Method	Loose Piece

Product Compliance

For compliance documentation, visit the product page on TE.com>

EU RoHS Directive 2011/65/EU	Compliant
EU ELV Directive 2000/53/EC	Compliant
China RoHS 2 Directive MIIT Order No 32, 2016	No Restricted Materials Above Threshold
EU REACH Regulation (EC) No. 1907/2006	Current ECHA Candidate List: JUNE 2023 (235) Candidate List Declared Against: JUNE 2023 (235) Does not contain REACH SVHC
Halogen Content	Low Halogen - Br, Cl, F, I < 900 ppm per homogenous material. Also BFR/CFR/PVC Free
Solder Process Capability	Not applicable for solder process capability
Product Compliance Disclaimer	



This information is provided based on reasonable inquiry of our suppliers and represents our current actual knowledge based on the information they provided. This information is subject to change. The part numbers that TE has identified as EU RoHS compliant have a maximum concentration of 0.1% by weight in homogenous materials for lead, hexavalent chromium, mercury, PBB, PBDE, DBP, BBP, DEHP, DIBP, and 0.01% for cadmium, or qualify for an exemption to these limits as defined in the Annexes of Directive 2011/65/EU (RoHS2). Finished electrical and electronic equipment products will be CE marked as required by Directive 2011/65/EU. Components may not be CE marked. Additionally, the part numbers that TE has identified as EU ELV compliant have a maximum concentration of 0.1% by weight in homogenous materials for lead, hexavalent chromium, and mercury, and 0.01% for cadmium, or qualify for an exemption to these limits as defined in the Annexes of Directive 2000/53/EC (ELV). Regarding the REACH Regulation, the information TE provides on SVHC in articles for this part number is based on the latest European Chemicals Agency (ECHA) 'Guidance on requirements for substances in articles' posted at this URL: https://echa.europa.eu/guidance-documents/guidance-onreach

Compatible Parts
























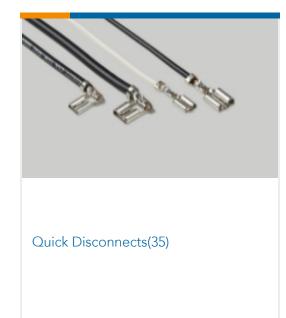


Also in the Series | FASTON 205



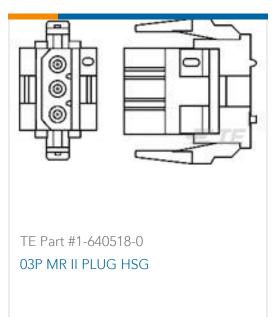






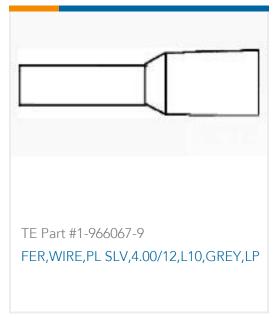
Customers Also Bought



















Documents

Product Drawings
205 FASTON TAB TPBR

English

CAD Files

3D PDF

3D

Customer View Model

ENG_CVM_CVM_60284-2_P_c-60284-2-p.2d_dxf.zip



English

Customer View Model

ENG_CVM_CVM_60284-2_P_c-60284-2-p.3d_igs.zip

English

Customer View Model

ENG_CVM_CVM_60284-2_P_c-60284-2-p.3d_stp.zip

English

By downloading the CAD file I accept and agree to the **Terms and Conditions** of use.

Datasheets & Catalog Pages

FASTON PCB Tabs and Receptacles

English

PRINTED CIRCUIT BOARD TERMINALS AND DISCONNECTS

English