

EUROCARD

TE Internal #: 5148020-5

Eurocard Connectors, Plug, Board-to-Board, 48 Position, .1 in [2.54 mm] Centerline, Printed Circuit Board, 3 Row, Right Angle, 16

Column

View on TE.com >



Connectors > PCB Connectors > Backplane Connectors > Eurocard Connectors











Connector & Housing Type: Plug
Connector System: Board-to-Board

Termination Post & Tail Length: 2.64 mm [.104 in]

Number of Positions: 48

Centerline (Pitch): 2.54 mm [.1 in]

Features

Product Type Features

Connector & Housing Type	Plug
Connector System	Board-to-Board
Connector & Contact Terminates To	Printed Circuit Board
DIN Size	Half
DIN Level	II

Configuration Features

Mating & Unmating Configuration	Make First / Break Last
Number of Positions	48
Number of Rows	3
PCB Mount Orientation	Right Angle
Number of Columns	16
Number of Signal Positions	20
Rows Loaded	А, В, С

Contact Features



Contact Type	Pin
PCB Contact Termination Area Plating Material	Tin
Contact Base Material	Copper Alloy
Contact Current Rating (Max)	1.5 A
Termination Features	
Termination Method to Printed Circuit Board	Through Hole - Solder
Termination Post & Tail Length	2.64 mm[.104 in]
Mechanical Attachment	
Mating Alignment Type	Polarization
Mating Retention	Without
Mating Alignment	With
PCB Mount Alignment	With
Panel Mount Feature	With
PCB Mount Retention	With
PCB Mount Retention Type	Boardlock
Connector Mounting Type	Board Mount
Housing Features	
Housing Material	Polymer - GF
Centerline (Pitch)	2.54 mm[.1 in]
Dimensions	
Connector Height	12.62 mm
PCB Thickness (Recommended)	5.41 mm
Row-to-Row Spacing	2.54 mm[.1 in]
Usage Conditions	
Operating Temperature Range	-55 – 105 °C[-67 – 221 °F]
Operation/Application	
Shielded	No
Circuit Application	Signal
Industry Standards	
UL Flammability Rating	UL 94V-0
Packaging Features	



Product Compliance

For compliance documentation, visit the product page on TE.com>

EU RoHS Directive 2011/65/EU	Compliant
EU ELV Directive 2000/53/EC	Compliant
China RoHS 2 Directive MIIT Order No 32, 2016	No Restricted Materials Above Threshold
EU REACH Regulation (EC) No. 1907/2006	Current ECHA Candidate List: JUNE 2023 (235) Candidate List Declared Against: JUNE 2023 (235) Does not contain REACH SVHC
Halogen Content	Low Halogen - Br, Cl, F, I < 900 ppm per homogenous material. Also BFR/CFR/PVC Free
Solder Process Capability	Reflow solder capable to 260°C

Product Compliance Disclaimer

This information is provided based on reasonable inquiry of our suppliers and represents our current actual knowledge based on the information they provided. This information is subject to change. The part numbers that TE has identified as EU RoHS compliant have a maximum concentration of 0.1% by weight in homogenous materials for lead, hexavalent chromium, mercury, PBB, PBDE, DBP, BBP, DEHP, DIBP, and 0.01% for cadmium, or qualify for an exemption to these limits as defined in the Annexes of Directive 2011/65/EU (RoHS2). Finished electrical and electronic equipment products will be CE marked as required by Directive 2011/65/EU. Components may not be CE marked. Additionally, the part numbers that TE has identified as EU ELV compliant have a maximum concentration of 0.1% by weight in homogenous materials for lead, hexavalent chromium, and mercury, and 0.01% for cadmium, or qualify for an exemption to these limits as defined in the Annexes of Directive 2000/53/EC (ELV). Regarding the REACH Regulation, the information TE provides on SVHC in articles for this part number is based on the latest European Chemicals Agency (ECHA) 'Guidance on requirements for substances in articles' posted at this URL: https://echa.europa.eu/guidance-documents/guidance-on-reach

Compatible Parts














TE Part # 5535070-5
ASSY,RECEPTACLE,EUROCARD,TYPE



TE Part # 5650918-5 ASSY,PIN,EUROCARD,TYPE R/2,LEA




TE Part # 5650868-4
ASSY,RECEPTACLE,EUROCARD,TYPE



TE Part # 8-1393640-5 V42254B2201C480=PC612 FEDERLEI



TE Part # 5650916-5 ASSY,PIN,EUROCARD,TYPE C/2,LEA



TE Part # 5535070-4
ASSY,RECEPTACLE,EUROCARD,TYPE



TE Part # 5536484-5 ASSY,RECEPT,EURO,TYPE C/2,L-FR



TE Part # 5535034-4 ASSY,RECEPTACLE,EUROCARD,TYPE C/2,L-FREE



TE Part # 1377389-1 48P.IEC-F MALE CONN



TE Part # 5650893-5
ASSY,RECEPT,EUROCARD,TYPE R/2,L-FREE,48,



TE Part # 216398-4 48P.IEC-C MALE CONN




TE Part # 5536397-5
ASSY,RECEPT,EURO,TYPE C/2,LEAD




TE Part # 2-1393641-5 V42254B2202C480=PC612 FEDERLEI



TE Part # 5650477-5 ASSY,PIN,EUROCARD,TYPE R/2,LEAD-FREE,48

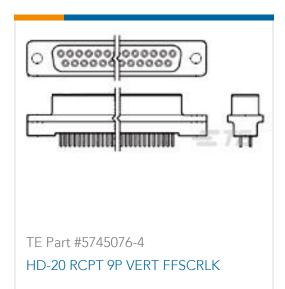


TE Part # 5650948-5
ASSY,PIN,EUROCARD,TYPE C/2,LEA



TE Part # 650478-5 048 EURO TYPE C PIN ST ASSY

Customers Also Bought













TE Part #2-36154-2 PIDG 22-16 22-18 MIL R 10;TAPE





GPBR





TE Part #354647-E STVD 32 F AC GG 7-02 0606 4,5 * 247 E 17

Documents

Product Drawings

ASSY,PIN,EURO, "C/2",L-FREE,48

English

ASSY,PIN,EURO, "C/2",L-FREE,48

English

CAD Files

3D PDF

3D

Customer View Model

ENG_CVM_CVM_5148020-5_A.2d_dxf.zip

English

Customer View Model

ENG_CVM_CVM_5148020-5_A.3d_igs.zip

English

Customer View Model

ENG_CVM_CVM_5148020-5_A.3d_stp.zip

English

By downloading the CAD file I accept and agree to the **Terms and Conditions** of use.

Product Specifications

Application Specification

English

Product Environmental Compliance

MD_5148020-5_032120172338_dmtec

English

Eurocard Connectors, Plug, Board-to-Board, 48 Position, .1 in [2.54 mm] Centerline, Printed Circuit Board, 3 Row, Right Angle, 16 Column



MD_5148020-5_032120172338_dmtec

English