EDSP10SGRNSTR04 ACTIVE

Alcoswitch | Alcoswitch DIP EDSP

TE Internal #: 5-2319764-5

DIP & SIP Switches, Switch, Gold Flash, Black Housing, High Temperature Nylon, Sealed, 10 Switch, -20 – 85 °C, DIP Switch,

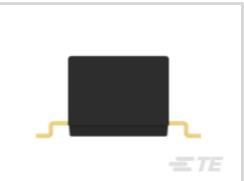
Alcoswitch DIP EDSP

View on TE.com >




Relays, Contactors & Switches > Switches > DIP & SIP Switches











DIP & SIP Switch Product Type: Switch

DIP & SIP Switch Contact Mating Area Plating Material: Gold Flash

DIP & SIP Switch Housing Color: Black

DIP & SIP Switch Housing Material: High Temperature Nylon

Sealed DIP & SIP Switch: Yes

Features

Product Type Features

DIP & SIP Switch Product Type	Switch
Sealed DIP & SIP Switch	Yes
DIP & SIP Switch Type	DIP Switch
Actuator Style	Piano (Side Actuated)
Configuration Features	
Number of Positions	10
Number of Switches	10
Configuration (Pole-Throw)	Single Pole - Single Throw
Electrical Characteristics	
DIP & SIP Switch Voltage Rating	24 VDC
Body Features	
Seal Type	Tape

White

Actuator Color



Contact Features

Solder Tail Contact Plating	Gold Flash over Nickel
Shunt Type	DIP
DIP & SIP Switch Contact Mating Area Plating Material	Gold Flash
DIP & SIP Switch Contact Current Rating	.025 A
Contact Base Material	Copper Alloy

Mechanical Attachment

Mounting Angle	Vertical
DIP & SIP Switch Mounting Type	Surface Mount

Housing Features

DIP & SIP Switch Housing Color	Black
DIP & SIP Switch Housing Material	High Temperature Nylon
DIP & SIP Switch Centerline	2.54 mm[.1 in]

Dimensions

Length	25.3 mm[.996 in]
Height	5 mm[.197 in]

Usage Conditions

Operating Temperature Range	-20 – 85 °C

Packaging Features

Packaging Method	Tape & Reel
Packaging Quantity	700

Product Compliance

For compliance documentation, visit the product page on TE.com>

EU RoHS Directive 2011/65/EU	Compliant
EU ELV Directive 2000/53/EC	Not Yet Reviewed
China RoHS 2 Directive MIIT Order No 32, 2016	No Restricted Materials Above Threshold
EU REACH Regulation (EC) No. 1907/2006	Current ECHA Candidate List: JUNE 2023 (235) Candidate List Declared Against: JUNE 2023 (235) Does not contain REACH SVHC
Halogen Content	Not Low Halogen - contains Br or Cl > 900 ppm.

DIP & SIP Switches, Switch, Gold Flash, Black Housing, High Temperature Nylon, Sealed, 10 Switch, -20 – 85 °C, DIP Switch, Alcoswitch DIP EDSP



Solder Process Capability

Not reviewed for solder process capability

Product Compliance Disclaimer

This information is provided based on reasonable inquiry of our suppliers and represents our current actual knowledge based on the information they provided. This information is subject to change. The part numbers that TE has identified as EU RoHS compliant have a maximum concentration of 0.1% by weight in homogenous materials for lead, hexavalent chromium, mercury, PBB, PBDE, DBP, BBP, DEHP, DIBP, and 0.01% for cadmium, or qualify for an exemption to these limits as defined in the Annexes of Directive 2011/65/EU (RoHS2). Finished electrical and electronic equipment products will be CE marked as required by Directive 2011/65/EU. Components may not be CE marked. Additionally, the part numbers that TE has identified as EU ELV compliant have a maximum concentration of 0.1% by weight in homogenous materials for lead, hexavalent chromium, and mercury, and 0.01% for cadmium, or qualify for an exemption to these limits as defined in the Annexes of Directive 2000/53/EC (ELV). Regarding the REACH Regulation, the information TE provides on SVHC in articles for this part number is based on the latest European Chemicals Agency (ECHA) 'Guidance on requirements for substances in articles' posted at this URL: https://echa.europa.eu/guidance-documents/guidance-on-reach

Compatible Parts












Also in the Series | Alcoswitch DIP EDSP



Customers Also Bought

09/19/2023 03:29PM | Page 3

DIP & SIP Switches, Switch, Gold Flash, Black Housing, High Temperature Nylon, Sealed, 10 Switch, -20 – 85 °C, DIP Switch, Alcoswitch DIP EDSP

















Documents

Product Drawings

E STACK PIANO 10P G SHORT SEAL T&R PD ON

English

CAD Files

3D PDF

3D

Customer View Model

ENG_CVM_CVM_5-2319764-5_A.2d_dxf.zip

English

Customer View Model

ENG_CVM_CVM_5-2319764-5_A.3d_igs.zip

English

Customer View Model

ENG_CVM_CVM_5-2319764-5_A.3d_stp.zip

English

By downloading the CAD file I accept and agree to the **Terms and Conditions** of use

Datasheets & Catalog Pages

SWITCHES_CORE_PROGRAM_CATALOG

English