
FST-21A-3 ACTIVE

TE Internal #: 4-1437186-1 Wire-to-Board Jumpers & Shunts, Wire-to-Board, 3 Position, .1 in [2.54 mm] Centerline, Length 25.4 mm [1 in], Printed Circuit Board, Power

View on TE.com >



Connectors > PCB Connectors > Wire-to-Board Connectors > Wire-to-Board Jumpers & Shunts



Connector System: Wire-to-Board

Number of Positions: 3

Centerline (Pitch): 2.54 mm [.1 in]

Product Length: 25.4 mm [1 in]

Connector & Contact Terminates To: Printed Circuit Board

Features

Product Type Features

Compatible With Discrete Wire Type	Solid
Connector System	Wire-to-Board
Connector & Contact Terminates To	Printed Circuit Board
Configuration Features	
Number of Conductors	3
Number of Rows	1
Number of Positions	3
Electrical Characteristics	
Operating Voltage	300 VAC
Body Features	
Jumper Insulation Material	PTFE
Contact Features	
Pin Arrangement (Left)	A
Pin Arrangement (Right)	A

C For support call+1 800 522 6752

FST-21A-3

Wire-to-Board Jumpers & Shunts, Wire-to-Board, 3 Position, .1 in [2.54 mm] Centerline, Length 25.4 mm [1 in], Printed Circuit Board, Power



Contact Current Rating (Max)	3 A
Housing Features	
Centerline (Pitch)	2.54 mm[.1 in]
Dimensions	
Wire Size	.25 mm ²
Product Length	25.4 mm[1 in]
Usage Conditions	
Operating Temperature Range	-40 – 150 °C[-40 – 302 °F]
Operation/Application	
Circuit Application	Power
Product Compliance For compliance documentation, visit the product page on TE.com>	
EU RoHS Directive 2011/65/EU	Compliant
EU ELV Directive 2000/53/EC	Compliant
China RoHS 2 Directive MIIT Order No 32, 2016	No Restricted Materials Above Threshold
EU REACH Regulation (EC) No. 1907/2006	Current ECHA Candidate List: JUNE 2023 (235)

Halogen Content

Solder Process Capability

(235)Candidate List Declared Against: JAN 2023(233)Does not contain REACH SVHC

Low Bromine/Chlorine - Br and Cl < 900 ppm per homogenous material. Also BFR /CFR/PVC Free

Wave solder capable to 265°C

Product Compliance Disclaimer

This information is provided based on reasonable inquiry of our suppliers and represents our current actual knowledge based on the information they provided. This information is subject to change. The part numbers that TE has identified as EU RoHS compliant have a maximum concentration of 0.1% by weight in homogenous materials for lead, hexavalent chromium, mercury, PBB, PBDE, DBP, BBP, DEHP, DIBP, and 0.01% for cadmium, or qualify for an exemption to these limits as defined in the Annexes of Directive 2011/65/EU (RoHS2). Finished electrical and electronic equipment products will be CE marked as required by Directive 2011/65/EU. Components may not be CE marked. Additionally, the part numbers that TE has identified as EU ELV compliant have a maximum concentration of 0.1% by weight in homogenous materials for lead, hexavalent chromium, and mercury, and 0.01% for cadmium, or qualify for an exemption to these limits as defined in the Annexes of Directive 2000/53/EC (ELV). Regarding the REACH Regulation, the information TE provides on SVHC in articles for this part number is based on the latest European Chemicals Agency (ECHA) 'Guidance on requirements for substances in articles' posted at this URL: https://echa.europa.eu/guidance-documents/guidance-on-reach

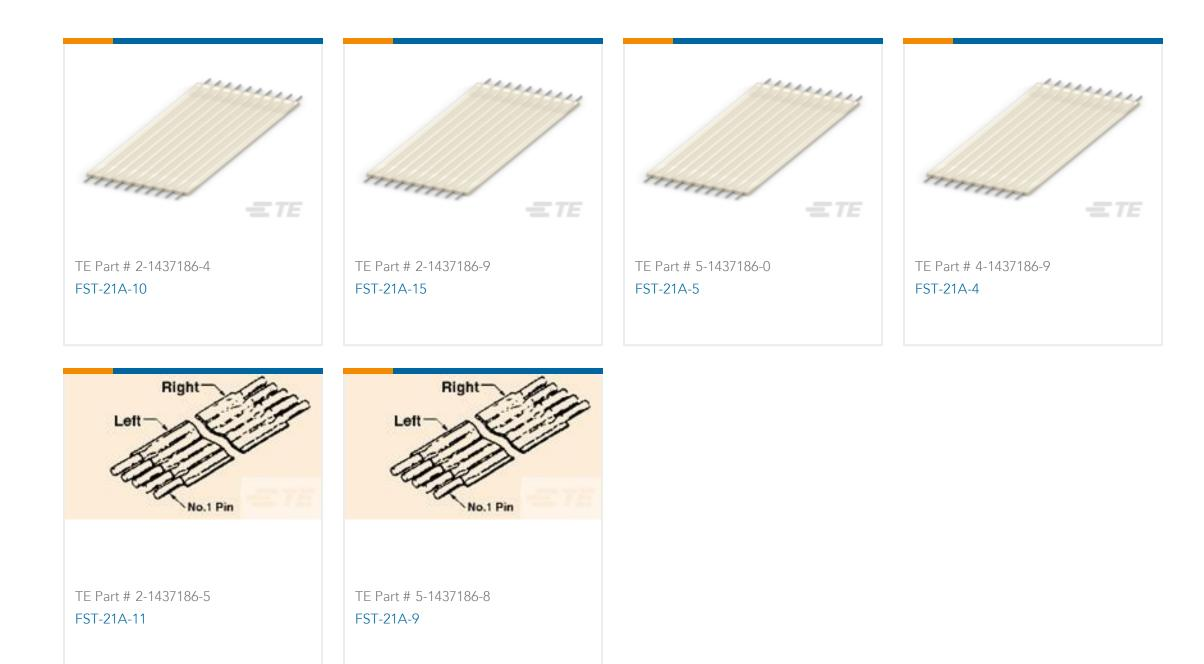
Compatible Parts

& For support call+1 800 522 6752


FST-21A-3

Wire-to-Board Jumpers & Shunts, Wire-to-Board, 3 Position, .1 in [2.54 mm] Centerline, Length 25.4 mm [1 in], Printed Circuit Board, Power





Customers Also Bought



Documents

FST-21A-3

Wire-to-Board Jumpers & Shunts, Wire-to-Board, 3 Position, .1 in [2.54 mm] Centerline, Length 25.4 mm [1 in], Printed Circuit Board, Power



 Product Drawings

 FST-21A-3

 English

 Product Specifications

 Product Specification

 English

 Product Environmental Compliance

 Product Compliance

 English

 Product Compliance

 English

 Product Compliance

 English

 Vul Compliance

 English

 Agency Approvals

 UL Report

 English