

### Buchanan

TE Internal #: 2342071-2

PCB Terminal Blocks, Header, Wire-to-Board, 2 Position, .138 in [3.5 mm] Centerline, 1 Row, Operating Voltage 300 VAC, Printed Circuit

Board

View on TE.com >





Connectors > Terminal Blocks & Strips > PCB Terminal Blocks











Terminal Block Connector Type: Header

Connector System: Wire-to-Board

Number of Positions: 2

Centerline (Pitch): 3.5 mm [ .138 in ]

Number of Rows: 1

### **Features**

## **Product Type Features**

Header Type Fully Shrouded  Terminal Block Connector Type Header  Connector System Wire-to-Board  Connector & Contact Terminates To Printed Circuit Board  Configuration Features  Stacking Configuration Side Stackable  Number of Positions 2  Number of Rows 1  Electrical Characteristics  Operating Voltage 300 VAC  Body Features  Primary Product Color Black		
Connector System Connector & Contact Terminates To Printed Circuit Board  Configuration Features  Stacking Configuration Side Stackable Number of Positions 2 Number of Rows 1  Electrical Characteristics Operating Voltage  Body Features	Header Type	Fully Shrouded
Configuration Features  Stacking Configuration Number of Positions Number of Rows  Electrical Characteristics  Operating Voltage  Body Features  Printed Circuit Board  Printed Circuit Board  Printed Circuit Board  And Side Stackable  2  Side Stackable  2  1  1  Electrical Characteristics  300 VAC	Terminal Block Connector Type	Header
Configuration Features  Stacking Configuration Side Stackable  Number of Positions 2  Number of Rows 1  Electrical Characteristics Operating Voltage  Body Features	Connector System	Wire-to-Board
Stacking Configuration  Number of Positions  2  Number of Rows  1  Electrical Characteristics  Operating Voltage  Body Features	Connector & Contact Terminates To	Printed Circuit Board
Number of Positions 2  Number of Rows 1  Electrical Characteristics  Operating Voltage 300 VAC  Body Features	Configuration Features	
Number of Rows 1  Electrical Characteristics  Operating Voltage 300 VAC  Body Features	Stacking Configuration	Side Stackable
Electrical Characteristics  Operating Voltage 300 VAC  Body Features	Number of Positions	2
Operating Voltage  Body Features  300 VAC	Number of Rows	1
Body Features	Electrical Characteristics	
	Operating Voltage	300 VAC
Primary Product Color Black	Body Features	
	Primary Product Color	Black

Vertical

**Product Orientation** 



#### **Contact Features**

Contact Mating Area Plating Material	Tin
Contact Base Material	Copper Magnesium
Contact Current Rating (Max)	11 A

#### **Termination Features**

Termination Post & Tail Length	1.9 mm[.075 in]
Termination Method to Printed Circuit Board	Through Hole - Solder

### Mechanical Attachment

## **Housing Features**

Housing Material	High Temperature Polyamide
Centerline (Pitch)	3.5 mm[.138 in]

## **Usage Conditions**

Operating Temperature Range	-40 - 105 °C[-40 - 221 °F]

# Operation/Application

Circuit Application	Power & Signal
---------------------	----------------

# Packaging Features

De also sino a Matha a al	Dav	
Packaging Method	Вох	

# **Product Compliance**

For compliance documentation, visit the product page on TE.com>

EU RoHS Directive 2011/65/EU	Compliant
EU ELV Directive 2000/53/EC	Compliant
China RoHS 2 Directive MIIT Order No 32, 2016	No Restricted Materials Above Threshold
EU REACH Regulation (EC) No. 1907/2006	Current ECHA Candidate List: JUNE 2023 (235) Candidate List Declared Against: JAN 2022 (223) Does not contain REACH SVHC
Halogen Content	Low Halogen - Br, Cl, F, I < 900 ppm per homogenous material. Also BFR/CFR/PVC Free
Solder Process Capability	Reflow solder capable to 260°C

Product Compliance Disclaimer



This information is provided based on reasonable inquiry of our suppliers and represents our current actual knowledge based on the information they provided. This information is subject to change. The part numbers that TE has identified as EU RoHS compliant have a maximum concentration of 0.1% by weight in homogenous materials for lead, hexavalent chromium, mercury, PBB, PBDE, DBP, BBP, DEHP, DIBP, and 0.01% for cadmium, or qualify for an exemption to these limits as defined in the Annexes of Directive 2011/65/EU (RoHS2). Finished electrical and electronic equipment products will be CE marked as required by Directive 2011/65/EU. Components may not be CE marked. Additionally, the part numbers that TE has identified as EU ELV compliant have a maximum concentration of 0.1% by weight in homogenous materials for lead, hexavalent chromium, and mercury, and 0.01% for cadmium, or qualify for an exemption to these limits as defined in the Annexes of Directive 2000/53/EC (ELV). Regarding the REACH Regulation, the information TE provides on SVHC in articles for this part number is based on the latest European Chemicals Agency (ECHA) 'Guidance on requirements for substances in articles' posted at this URL: https://echa.europa.eu/guidance-documents/guidance-onreach

# Compatible Parts










# **Customers Also Bought**



DWFR-8/2-0-STK




TE Part #216164-1 15P.HDP22 REC.ASSY.



TE Part #63812-1 250 PL MKI REC. 18-14AWG TPBR











### **Documents**

**Product Drawings** 2POS HDR ST,HT, 3.5MM PITCH, TL 1.9MM

English

**CAD Files** 

3D PDF



3D

**Customer View Model** 

ENG\_CVM\_CVM\_2342071-2\_A.2d\_dxf.zip

English

**Customer View Model** 

ENG\_CVM\_CVM\_2342071-2\_A.3d\_igs.zip

English

**Customer View Model** 

ENG\_CVM\_CVM\_2342071-2\_A.3d\_stp.zip

English

By downloading the CAD file I accept and agree to the **Terms and Conditions** of use

## Datasheets & Catalog Pages

**BUCHANAN TERMINAL BLOCKS CATALOG - EUROSTYLE TERMINAL BLOCKS** 

English

**Product Specifications** 

**Product Specification** 

English

**Agency Approvals** 

UL

English