

TE Internal #: 2108971-8

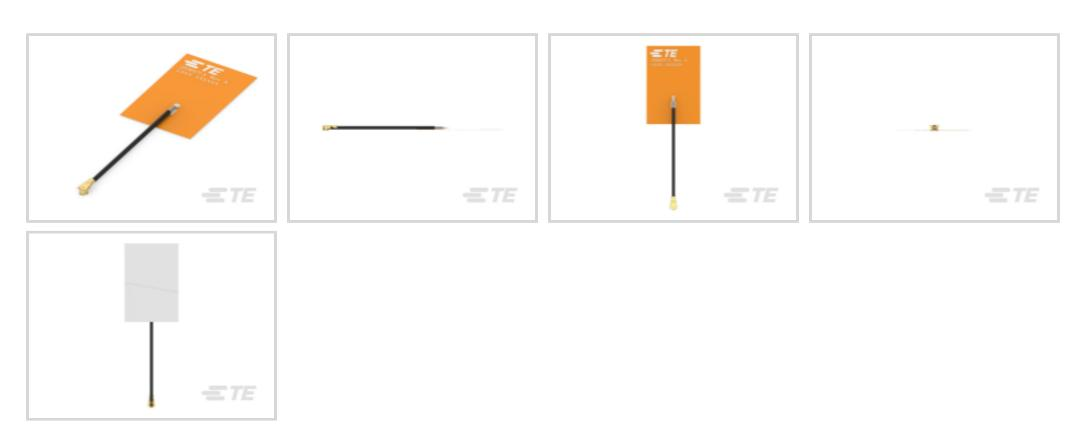
Flexible PCB (FPC) Antenna, Wide Band, UWB, Internal/Embedded

Mount, Adhesive, MHF4, Omnidirectional, Gain 3 < 6 dBi

View on TE.com >



Antennas



Wireless Application: UWB

Mounting Location: Internal/Embedded

Mounting Type: Adhesive
Antenna Termination: MHF4
Antenna Type: Flexible PCB (FPC)

Features

Product Type Features

Antenna Termination	MHF4
Configuration Features	
Antenna Style	Flexible PCB
Mounting Location	Internal/Embedded
Antenna Type	Flexible PCB (FPC)
Band Type	Wide Band
Electrical Characteristics	
Antenna Operation	Passive
VSWR (Max)	<1.9:1
Impedance	50 Ω
Signal Characteristics	
Gain (Max)	3.2 dB
Frequency Band	3100 – 5000 MHz, 5900 – 8500 MHz

3 < 6 dBi

Body Features

Peak Gain



Product Weight	1.09 g[.038 oz]
Mechanical Attachment	
Polarization	Linear
Mounting Type	Adhesive
Dimensions	
Cable Length	.2 m[.65 ft]
Product Width	35.1 mm[1.381 in]
Product Length	24.1 mm[.949 in]
Product Height	.15 mm[.006 in]
Operation/Application	
Wireless Standard	UWB
Directionality	Omnidirectional
Industry Standards	
Wireless Application	UWB
Primary Application	UWB
Product Availability	
Applicable Region	Global
Packaging Features	
Packaging Method	Bag & Box
Other	
Precision Level	Standard

Product Compliance

For compliance documentation, visit the product page on TE.com>

EU RoHS Directive 2011/65/EU	Compliant
EU ELV Directive 2000/53/EC	Compliant
China RoHS 2 Directive MIIT Order No 32, 2016	No Restricted Materials Above Threshold
EU REACH Regulation (EC) No. 1907/2006	Current ECHA Candidate List: JUNE 2023 (235) Candidate List Declared Against: JUNE 2023 (235) Does not contain REACH SVHC
Halogen Content	Low Bromine/Chlorine - Br and Cl < 900



ppm per homogenous material. Also BFR /CFR/PVC Free

Solder Process Capability

Not reviewed for solder process capability

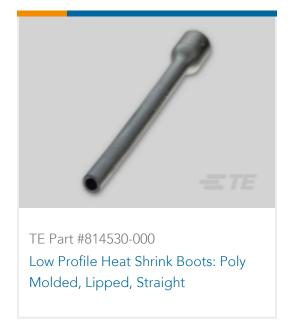
Product Compliance Disclaimer

This information is provided based on reasonable inquiry of our suppliers and represents our current actual knowledge based on the information they provided. This information is subject to change. The part numbers that TE has identified as EU RoHS compliant have a maximum concentration of 0.1% by weight in homogenous materials for lead, hexavalent chromium, mercury, PBB, PBDE, DBP, BBP, DEHP, DIBP, and 0.01% for cadmium, or qualify for an exemption to these limits as defined in the Annexes of Directive 2011/65/EU (RoHS2). Finished electrical and electronic equipment products will be CE marked as required by Directive 2011/65/EU. Components may not be CE marked. Additionally, the part numbers that TE has identified as EU ELV compliant have a maximum concentration of 0.1% by weight in homogenous materials for lead, hexavalent chromium, and mercury, and 0.01% for cadmium, or qualify for an exemption to these limits as defined in the Annexes of Directive 2000/53/EC (ELV). Regarding the REACH Regulation, the information TE provides on SVHC in articles for this part number is based on the latest European Chemicals Agency (ECHA) 'Guidance on requirements for substances in articles' posted at this URL: https://echa.europa.eu/guidance-documents/guidance-on-reach

Compatible Parts




Customers Also Bought













Documents



Product Drawings

FPC ANT, MHF 4L, 200mm, UWB 3~8.5 GHz

English

CAD Files

3D PDF

3D

Customer View Model

ENG_CVM_CVM_2108971-8_1.2d_dxf.zip

English

Customer View Model

ENG_CVM_CVM_2108971-8_1.3d_igs.zip

English

Customer View Model

ENG_CVM_CVM_2108971-8_1.3d_stp.zip

English

By downloading the CAD file I accept and agree to the **Terms and Conditions** of use.

Datasheets & Catalog Pages

2108921-X Antennas Application Notes

English

FPC ANT, MHF/MHF4L, UWB 3-8.5GHz

English

Product Specifications

Product Specification

English

Product Environmental Compliance

Product Compliance

English

Product Compliance

English