2-1747277-3 ACTIVE

Dynamic Series | Dynamic 4000 Series

TE Internal #: 2-1747277-3

PCB Mount Header, Vertical, Wire-to-Board, 3 Position, 6.35 mm [. 249 in] Centerline, Fully Shrouded, Gold, Through Hole - Solder,

Dynamic 4000 Series

View on TE.com >





Connectors > PCB Connectors > PCB Headers & Receptacles > Header Assembly: Wire-to-Board, 24A, Gold Plated











Connector System: Wire-to-Board

Number of Positions: 3

Number of Rows: 1

Centerline (Pitch): 6.35 mm [.249 in]
PCB Mount Orientation: Vertical

All Header Assembly: Wire-to-Board, 24A, Gold Plated (20)

Features

Product Type Features

Connector System	Wire-to-Board
Header Type	Fully Shrouded
Sealable	No
Connector & Contact Terminates To	Printed Circuit Board
PCB Connector Assembly Type	PCB Mount Header
Configuration Features	
Number of Positions	3
Number of Rows	1
PCB Mount Orientation	Vertical
Body Features	
Primary Product Color	Black



Contact Mating Area Plating Material Thickness	.38 μm[15 μin]
Contact Mating Area Plating Material	Gold
Contact Type	Pin
Contact Current Rating (Max)	23 A
Termination Features	
Termination Method to Printed Circuit Board	Through Hole - Solder
Mechanical Attachment	
Mating Alignment Type	Polarization
Mating Retention	With
PCB Mount Retention Type	Retention Leg
Connector Mounting Type	Board Mount
Mating Alignment	With
PCB Mount Alignment	Without
PCB Mount Retention	With
Housing Features	
Housing Material	Polyester GF
Centerline (Pitch)	6.35 mm[.249 in]
Usage Conditions	
Operating Temperature Range	-55 – 105 °C[-67 – 221 °F]
Operation/Application	
Circuit Application	Power
Industry Standards	
UL Flammability Rating	UL 94V-0

Product Compliance

Packaging Features

Packaging Type

For compliance documentation, visit the product page on TE.com>

EU RoHS Directive 2011/65/EU	Compliant
EU ELV Directive 2000/53/EC	Compliant
LO LEV Directive 2000/33/LC	Compilant
China Palls 2 Directive MIIT Order No. 22, 2014	No Restricted Materials Above Threshold
China RoHS 2 Directive MIIT Order No 32, 2016	No Restricted Materials Above Threshold
EU REACH Regulation (EC) No. 1907/2006	

Tube



Current ECHA Candidate List: JUNE 2023

(235)

Candidate List Declared Against: JUNE

2023 (235)

Does not contain REACH SVHC

Halogen Content

Not Low Halogen - contains Br or Cl > 900
ppm.

Solder Process Capability Wave solder capable to 265°C

Product Compliance Disclaimer

This information is provided based on reasonable inquiry of our suppliers and represents our current actual knowledge based on the information they provided. This information is subject to change. The part numbers that TE has identified as EU RoHS compliant have a maximum concentration of 0.1% by weight in homogenous materials for lead, hexavalent chromium, mercury, PBB, PBDE, DBP, BBP, DEHP, DIBP, and 0.01% for cadmium, or qualify for an exemption to these limits as defined in the Annexes of Directive 2011/65/EU (RoHS2). Finished electrical and electronic equipment products will be CE marked as required by Directive 2011/65/EU. Components may not be CE marked. Additionally, the part numbers that TE has identified as EU ELV compliant have a maximum concentration of 0.1% by weight in homogenous materials for lead, hexavalent chromium, and mercury, and 0.01% for cadmium, or qualify for an exemption to these limits as defined in the Annexes of Directive 2000/53/EC (ELV). Regarding the REACH Regulation, the information TE provides on SVHC in articles for this part number is based on the latest European Chemicals Agency (ECHA) 'Guidance on requirements for substances in articles' posted at this URL: https://echa.europa.eu/guidance-documents/guidance-on-reach


Compatible Parts



Also in the Series | Dynamic 4000 Series



PCB Connector Mounting(3)



PCB Headers & Receptacles(20)

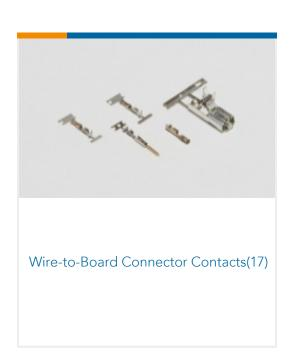


PCB Terminal Blocks(2)



Wire-to-Board Connector Assemblies & Housings(29)





Customers Also Bought



TE Part #1-178141-2 DYNAMIC CONN 6P V HDR ASSY



TE Part #2-353082-2 DYNAMIC D-5200 HDR V ASSY 3P



TE Part #1827538-1
DYNAMIC D-2600 HYBRID V-HDR
ASSY 48P





TE Part #F26167-000 HX-SCE-1K-6.4-50-S1-4



TE Part #91565-1 CCII D-3 S REC TAB 28-24 ASSY



TE Part #1-1747145-5
DZ5200 H-HDR ASSY 5P 5.08MM
PITCH

Documents

Product Drawings

DYNAMIC D4200 V-HDR ASSY 3P/Y

English

CAD Files

3D PDF

English

Customer View Model

ENG_CVM_2-1747277-3_O2.3d_igs.zip

English

Customer View Model

ENG_CVM_2-1747277-3_O2.3d_stp.zip

English

Customer View Model

ENG_CVM_2-1747277-3_O2.2d_dxf.zip

English

By downloading the CAD file I accept and agree to the **Terms and Conditions** of use.



Datasheets & Catalog Pages

1-1773732-4_DYNAMIC_SERIES_CATALOG_ENGLISH

Japanese

1-1773732-4_DYNAMIC_SERIES_CATALOG_ENGLISH

English

Product Specifications

Application Specification

English

Product Environmental Compliance

Product Compliance

English

Product Compliance

English

Agency Approvals

TUV Certificate

English