# 1735042-8 ACTIVE

### FPC

TE Internal #: 1735042-8

FPC Connectors, Flex-to-Board, 8 Position, .039 in [1 mm] Centerline, Non-ZIF, Vertical, Surface Mount, Height .22 in [5.6


mm], Width 4 mm [.157 in]

View on TE.com >




Connectors > PCB Connectors > Wire-to-Board Connectors > FFC, FPC & Ribbon Connectors > FPC Connectors











Connector System: Flex-to-Board

Number of Positions: 8

Centerline (Pitch): 1 mm [ .039 in ] Insertion Force Type: Non-ZIF PCB Mount Orientation: Vertical

### **Features**

# **Product Type Features**

PCB Connector Assembly Type	PCB Mount Receptacle
Connector Product Type	Connector Assembly
Connector System	Flex-to-Board
Insertion Force Type	Non-ZIF
Connector & Contact Terminates To	Flexible Printed Circuit (FPC)
Configuration Features	
Compatible With Wire & Cable Type	FFC, FPC
Number of Rows	1
	·
Number of Positions	8
Number of Positions  PCB Mount Orientation	8 Vertical

# **Body Features**

Primary Product Color Natural



Contact Features	
PCB Contact Termination Area Plating Material Thickness	1 μm[39.37 μin]
Contact Layout	Staggered Type A
Contact Type	Socket
Contact Mating Area Plating Material Thickness	1 μm[39.37 μin]
PCB Contact Termination Area Plating Material Finish	Matte
Contact Shape & Form	Single Beam
Contact Mating Area Plating Material Finish	Matte
PCB Contact Termination Area Plating Material	Tin
Contact Base Material	Phosphor Bronze
Contact Mating Area Plating Material	Tin
Contact Current Rating (Max)	1 A
Termination Features	
Termination Method to Printed Circuit Board	Surface Mount
Mechanical Attachment	
Mating Alignment	With
PCB Mount Alignment	Without
PCB Mount Retention	Without
Connector Mounting Type	Board Mount
Housing Features	
Housing Material	Nylon GF
Centerline (Pitch)	1 mm[.039 in]
Dimensions	
Connector Length	9 mm[.393 in]
Connector Height	5.6 mm[.22 in]
Connector Width	4 mm[.157 in]
Accepts Flex Cable Thickness	.3 mm[.012 in]
Usage Conditions	
Operating Temperature Range	-20 - 85 °C[-4 - 185 °F]
Operation/Application	
Circuit Application	Signal



### **Identification Marking**

Circuit Identification Feature	With
Packaging Features	
Packaging Quantity	800
Packaging Method	Tape & Reel

# **Product Compliance**

For compliance documentation, visit the product page on TE.com>

EU RoHS Directive 2011/65/EU	Compliant
EU ELV Directive 2000/53/EC	Compliant
China RoHS 2 Directive MIIT Order No 32, 2016	No Restricted Materials Above Threshold
EU REACH Regulation (EC) No. 1907/2006	Current ECHA Candidate List: JUNE 2023 (235) Candidate List Declared Against: JUNE 2023 (235) Does not contain REACH SVHC
Halogen Content	Not Low Halogen - contains Br or Cl > 900 ppm.
Solder Process Capability	Reflow solder capable to 245°C

#### Product Compliance Disclaimer

This information is provided based on reasonable inquiry of our suppliers and represents our current actual knowledge based on the information they provided. This information is subject to change. The part numbers that TE has identified as EU RoHS compliant have a maximum concentration of 0.1% by weight in homogenous materials for lead, hexavalent chromium, mercury, PBB, PBDE, DBP, BBP, DEHP, DIBP, and 0.01% for cadmium, or qualify for an exemption to these limits as defined in the Annexes of Directive 2011/65/EU (RoHS2). Finished electrical and electronic equipment products will be CE marked as required by Directive 2011/65/EU. Components may not be CE marked. Additionally, the part numbers that TE has identified as EU ELV compliant have a maximum concentration of 0.1% by weight in homogenous materials for lead, hexavalent chromium, and mercury, and 0.01% for cadmium, or qualify for an exemption to these limits as defined in the Annexes of Directive 2000/53/EC (ELV). Regarding the REACH Regulation, the information TE provides on SVHC in articles for this part number is based on the latest European Chemicals Agency (ECHA) 'Guidance on requirements for substances in articles' posted at this URL: https://echa.europa.eu/guidance-documents/guidance-on-reach

# **Compatible Parts**



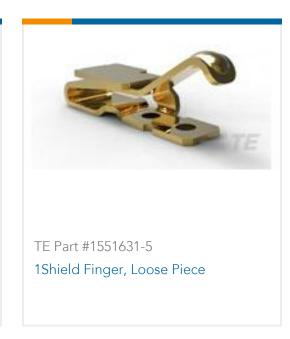


# Customers Also Bought















### **Documents**

### **Product Drawings**

1MM FFC SMT V ASSY 8P EMBOSS

English

### **CAD Files**

3D PDF

3D

**Customer View Model** 

ENG\_CVM\_CVM\_1735042-8\_M.2d\_dxf.zip

English

**Customer View Model** 

ENG\_CVM\_CVM\_1735042-8\_M.3d\_igs.zip

English

**Customer View Model** 

ENG\_CVM\_CVM\_1735042-8\_M.3d\_stp.zip

English

By downloading the CAD file I accept and agree to the **Terms and Conditions** of use



### Datasheets & Catalog Pages

1-1773959-6-flexible-printed-circuit-con

English

1-1773959-7-FPC-Connectors-CN

# **Product Specifications**

**Product Specification** 

English

Product Environmental Compliance

MD\_1735042-8\_08222013710\_dmtec

English

MD\_1735042-8\_08222013710\_dmtec

English