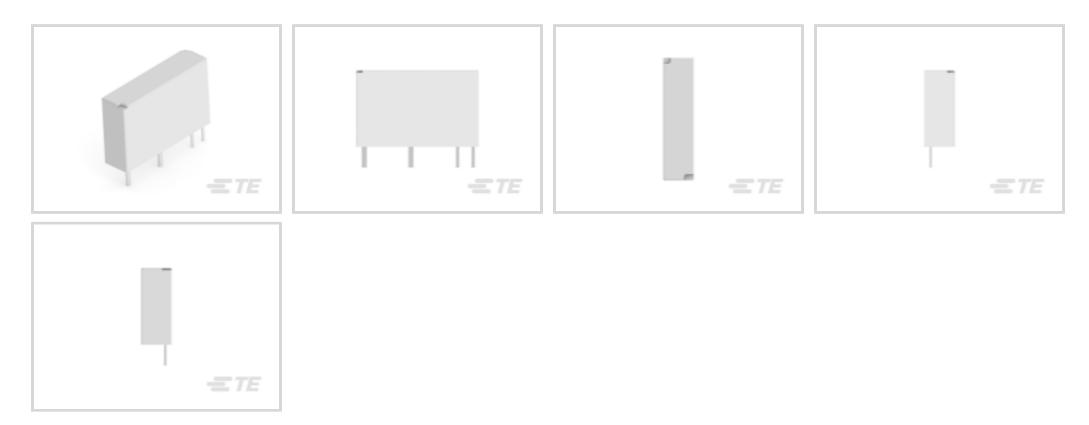
OEG | OEG Slimline PCB Relay PCN

TE Internal #: 1721441-2 Power Relays, Standard, Monostable, DC, .01 VA Coil Power Rating AC, 120 mW Coil Power Rating DC, 208 Ω Coil Resistance, OEG Slimline PCB Relay PCN

View on TE.com >

Relays, Contactors & Switches > Relays > Power Relays > Slim PCB Relay, PCN 3A/5A, 5VDC



Power Relay Type: Standard

Coil Magnetic System: Monostable, DC

Coil Power Rating AC: .01 VA

Coil Power Rating DC: 120 mW

Coil Resistance: 208 Ω

All Slim PCB Relay, PCN 3A/5A, 5VDC (2)



Features

Product Type F	eatures
----------------	---------

Enclosure Type	Sealed
Power Relay Type	Standard
Configuration Features	
Output Switching	Random
Electrical Characteristics	
Insulation Initial Dielectric Between Coil & Contact Class	2500 – 3000 V
Input Voltage Typical	0 – 5 VDC
Output Current Rating	0 – 3 Arms
Actuating System	DC
Insulation Initial Dielectric Between Open Contacts	750 Vrms
Contact Limiting Short-Time Current	3 A
Coil Power Rating	.12 W

Power Relays, Standard, Monostable, DC, .01 VA Coil Power Rating AC, 120 mW Coil Power Rating DC, 208 Ω Coil Resistance, OEG Slimline PCB Relay PCN



Insulation Creepage Class	3 – 5.5 mm
Contact Limiting Continuous Current	3 A
Output Voltage Rating (DC Relays)	0 – 30 VDC
Coil Power Rating Class	100 – 150 mW
Insulation Initial Dielectric Between Adjacent Contacts	750 Vrms
Shock	100G's, 11ms
Insulation Initial Resistance	1000 MΩ
Insulation Initial Dielectric Between Contacts & Coil	3000 Vrms
Output Voltage (Max)	277 V
Contact Limiting Making Current	3 A
Insulation Creepage Between Contact & Coil	3.5 mm[.138 in]
Output Voltage Rating (AC Relays)	0 – 277 Vrms
Output Current (Min)	.1 A
Contact Limiting Breaking Current	3 A
Coil Current	.024 A
Coil Magnetic System	Monostable, DC
Coil Power Rating AC	.01 VA
Coil Power Rating DC	120 mW
Coil Resistance	208 Ω
Coil Special Features	UL Coil Insulation Class F
Coil Voltage Rating	5 VDC
Contact Switching Load (Min)	100mA @ 5V
Contact Switching Voltage (Max)	125 VDC
Contact Voltage Rating	30 VDC
Body Features	
Insulation Special Features	4000V Initial Surge Withstand Voltage between Contacts & Coil, Tracking Index of Relay Base PTI600
Product Weight	3 g[.1058 oz]
Packaging Style	Panel Mount
Case Color	White
Contact Features	
Contact Plating Material	Gold
Switch Arrangement	1 Form A (SPST-NO)
Switch Arrangement	1 Form A (SPST-NO)

C For support call+1 800 522 6752

Power Relays, Standard, Monostable, DC, .01 VA Coil Power Rating AC, 120 mW Coil Power Rating DC, 208 Ω Coil Resistance, OEG Slimline PCB Relay PCN



Contact Special Features	Bifurcated/Twin Contacts
Contact Arrangement	1 Form A (NO)
Contact Current Class	2 – 5 A, 16 A
Contact Current Rating (Max)	3 A
Contact Material	AgNi
Contact Number of Poles	1
Relay Terminal Type	PCB-THT
Termination Features	
Relay Termination Type	Printed Circuit Terminals
Mechanical Attachment	
Relay Mounting Type	Printed Circuit Board
Dimensions	
Length Class (Mechanical)	16 – 20 mm
Height Class (Mechanical)	12 – 13 mm
Insulation Clearance Between Contact & Coil	3.5 mm[.138 in]
Insulation Clearance Class	2.5 – 4 mm
Width Class (Mechanical)	0 – 6 mm
Product Width	5 mm[.197 in]
Product Length	20 mm[.787 in]
Product Height	12.5 mm[.492 in]
Usage Conditions	
Environmental Ambient Temperature (Max)	85 °C[185 °F]
Environmental Ambient Temperature Class	70 – 85 °C
Operating Temperature Range	-40 – 85 °C[-40 – 185 °F]
Packaging Features	
Packaging Method	Tube
Product Compliance For compliance documentation, visit the product page on TE.com>	
EU RoHS Directive 2011/65/EU	Compliant
EU ELV Directive 2000/53/EC	Compliant
China RoHS 2 Directive MIIT Order No 32, 2016	No Restricted Materials Above Threshold

Power Relays, Standard, Monostable, DC, .01 VA Coil Power Rating AC, 120 mW Coil Power Rating DC, 208 Ω Coil Resistance, OEG Slimline PCB Relay PCN



EU REACH Regulation (EC) No. 1907/2006	Current ECHA Candidate List: JUNE 2023 (235) Candidate List Declared Against: JUNE 2023 (235) Does not contain REACH SVHC
Halogen Content	Not Low Halogen - contains Br or Cl > 900 ppm.
Solder Process Capability	Wave solder capable to 265°C


Product Compliance Disclaimer

This information is provided based on reasonable inquiry of our suppliers and represents our current actual knowledge based on the information they provided. This information is subject to change. The part numbers that TE has identified as EU RoHS compliant have a maximum concentration of 0.1% by weight in homogenous materials for lead, hexavalent chromium, mercury, PBB, PBDE, DBP, BBP, DEHP, DIBP, and 0.01% for cadmium, or qualify for an exemption to these limits as defined in the Annexes of Directive 2011/65/EU (RoHS2). Finished electrical and electronic equipment products will be CE marked as required by Directive 2011/65/EU. Components may not be CE marked. Additionally, the part numbers that TE has identified as EU ELV compliant have a maximum concentration of 0.1% by weight in homogenous materials for lead, hexavalent chromium, and mercury, and 0.01% for cadmium, or qualify for an exemption to these limits as defined in the Annexes of Directive 2000/53/EC (ELV). Regarding the REACH Regulation, the information TE provides on SVHC in articles for this part number is based on the latest European Chemicals Agency (ECHA) 'Guidance on requirements for substances in articles' posted at this URL: https://echa.europa.eu/guidance-documents/guidance-on-reach

Compatible Parts




Also in the Series | OEG Slimline PCB Relay PCN



Customers Also Bought

Power Relays, Standard, Monostable, DC, .01 VA Coil Power Rating AC, 120 mW Coil Power Rating DC, 208 Ω Coil Resistance, OEG Slimline PCB Relay PCN







TE Part #1625893-6 5W SM M/OX 5% 150K

Documents

CAD Files

Customer View Model

ENG_CVM_CVM_1721441-2_L1.3d_igs.zip

English

Customer View Model

ENG_CVM_CVM_1721441-2_L1.3d_stp.zip

English

Customer View Model

ENG_CVM_CVM_1721441-2_L1.2d_dxf.zip

English

3D PDF

3D

By downloading the CAD file I accept and agree to the **Terms and Conditions** of use.

Datasheets & Catalog Pages PCN Series Relay Data Sheet English

English

Product Specifications

C For support call+1 800 522 6752

Power Relays, Standard, Monostable, DC, .01 VA Coil Power Rating AC, 120 mW Coil Power Rating DC, 208 Ω Coil Resistance, OEG Slimline PCB Relay PCN



Definitions General Purpose Relays

English

PCN PACKAGE SPECIFICATION

English

Agency Approvals VDE Certificate

English