

TE Internal #: 1717445-5

DC Jack Connectors, Board-to-Board, 8 Position, .098 in [2.5 mm] Centerline, Plug, 30 VDC, Right Angle, Printed Circuit Board, Power

& Signal


View on TE.com >





Connectors > PCB Connectors > Battery Connectors & Holders > DC Jack Connectors











Connector System: Board-to-Board

Number of Positions: 8

Centerline (Pitch): 2.5 mm [.098 in]
Connector & Housing Type: Plug
Operating Voltage: 30 VDC

#### **Features**

### Product Type Features

Connector System	Board-to-Board
Connector & Housing Type	Plug
Connector & Contact Terminates To	Printed Circuit Board
Configuration Features	
Number of Positions	8
PCB Mount Orientation	Right Angle
Electrical Characteristics	
Operating Voltage	30 VDC
Contact Features	
Contact Current Rating (Max)	6 A
Mechanical Attachment	
PCB Mount Retention	Without
Connector Mounting Type	Board Mount



Centerline (Pitch)	2.5 mm[.098 in]
Usage Conditions	
Operating Temperature Range	-20 - 80 °C[-4 - 176 °F]
Operation/Application	
Circuit Application	Power & Signal
Packaging Features	
Packaging Method	Box & Tray

### **Product Compliance**

For compliance documentation, visit the product page on TE.com>

EU RoHS Directive 2011/65/EU	Compliant
EU ELV Directive 2000/53/EC	Compliant
China RoHS 2 Directive MIIT Order No 32, 2016	No Restricted Materials Above Threshold
EU REACH Regulation (EC) No. 1907/2006	Current ECHA Candidate List: JUNE 2023 (235) Candidate List Declared Against: JUNE 2023 (235) Does not contain REACH SVHC
Halogen Content	Not Low Halogen - contains Br or Cl > 900 ppm.
Solder Process Capability	Reflow solder capable to 260°C

#### Product Compliance Disclaimer

This information is provided based on reasonable inquiry of our suppliers and represents our current actual knowledge based on the information they provided. This information is subject to change. The part numbers that TE has identified as EU RoHS compliant have a maximum concentration of 0.1% by weight in homogenous materials for lead, hexavalent chromium, mercury, PBB, PBDE, DBP, BBP, DEHP, DIBP, and 0.01% for cadmium, or qualify for an exemption to these limits as defined in the Annexes of Directive 2011/65/EU (RoHS2). Finished electrical and electronic equipment products will be CE marked as required by Directive 2011/65/EU. Components may not be CE marked. Additionally, the part numbers that TE has identified as EU ELV compliant have a maximum concentration of 0.1% by weight in homogenous materials for lead, hexavalent chromium, and mercury, and 0.01% for cadmium, or qualify for an exemption to these limits as defined in the Annexes of Directive 2000/53/EC (ELV). Regarding the REACH Regulation, the information TE provides on SVHC in articles for this part number is based on the latest European Chemicals Agency (ECHA) 'Guidance on requirements for substances in articles' posted at this URL: https://echa.europa.eu/guidance-documents/guidance-on-reach

## **Compatible Parts**






TE Part # 1717445-6
PLUG ASSY 8POS.GRAY,2.5MM
PITCH BATTERY



TE Part # 1717620-1 2.5MM PITCH BATTERY REC. ASSY 8POS. R/A



TE Part # 1717478-2 REC. ASSEMBLY 8POS. 2.5MM PITCH BATTERY



TE Part # 2-6447142-9
BU CONN FS3 HEADER AKZ

TE Part # 2199274-1 JFS6HN-08RBAB=FS6 HDR 8P DK

TE Part # 6437118-6 BU CONN FS3 HEADER B

TE Part # 6437118-8
BU CONN FS3 HEADER Q1 (10P)



# Customers Also Bought



TE Part #9-1676481-8 CPF 0603 110K 0.1% 25PPM 1K RL



TE Part #1717478-2 REC. ASSEMBLY 8POS. 2.5MM PITCH BATTERY



TE Part #1761686-9
IDC LOW PRO HDR 26P VERT LG LAT



TE Part #2301843-2 AMPL PLUG HD20, R/A, 9P, B/L,4-40 S /LOCK



### **Documents**

### **Product Drawings**

PLUG ASSY 8POS.GRAY,2.5MM PITCH BATTERY

English

### **CAD Files**

3D PDF

3D

**Customer View Model** 

ENG\_CVM\_CVM\_1717445-5\_D\_c-1717445-5-d.2d\_dxf.zip



English

**Customer View Model** 

ENG\_CVM\_CVM\_1717445-5\_D\_c-1717445-5-d.3d\_igs.zip

English

**Customer View Model** 

ENG\_CVM\_CVM\_1717445-5\_D\_c-1717445-5-d.3d\_stp.zip

English

By downloading the CAD file I accept and agree to the **Terms and Conditions** of use.

### **Product Specifications**

Crimping of AMP El Series Connector Contacts

Japanese

**Application Specification** 

Japanese