# 1-292138-8 ACTIVE



#### **AMP CT**

TE Internal #: 1-292138-8


PCB Mount Header, Right Angle, Wire-to-Board, 18 Position, 2 mm [.079 in] Centerline, Fully Shrouded, Tin, Through Hole - Solder,

AMP CT

View on TE.com >




Connectors > PCB Connectors > PCB Headers & Receptacles > CT 2mm Dbl Row Assembly: Horizontal











Connector System: Wire-to-Board

Number of Positions: 18

Number of Rows: 2

Centerline (Pitch): 2 mm [.079 in] PCB Mount Orientation: Right Angle

All CT 2mm Dbl Row Assembly: Horizontal (9)

## **Features**

## **Product Type Features**

Connector System	Wire-to-Board
Header Type	Fully Shrouded
Sealable	No
Connector & Contact Terminates To	Printed Circuit Board
PCB Connector Assembly Type	PCB Mount Header
Configuration Features	
Number of Positions	18
Number of Rows	2
PCB Mount Orientation	Right Angle
Electrical Characteristics	
Operating Voltage	125 VAC



Primary Product Color	Natural
Contact Features	
Contact Mating Area Length	4.7 mm[.185 in]
PCB Contact Termination Area Plating Material Thickness	1 μm[39.37 μin]
Contact Layout	Inline
Mating Pin Diameter	.6 mm[.024 in]
Contact Shape & Form	Round, Rounded
Contact Mating Area Plating Material Finish	Bright
PCB Contact Termination Area Plating Material	Tin
Contact Base Material	Brass
Contact Mating Area Plating Material	Tin
Contact Type	Pin
Contact Current Rating (Max)	4 A
Termination Features	
Round Termination Post & Tail Diameter	.6 mm[.024 in]
Termination Post & Tail Length	3.2 mm[.126 in]
Termination Method to Printed Circuit Board	Through Hole - Solder
Mechanical Attachment	
Mating Alignment Type	Polarization
Mating Retention	Without
PCB Mount Retention Type	Boardlock
Connector Mounting Type	Board Mount
Mating Alignment	With
PCB Mount Alignment	With
PCB Mount Retention	With
Housing Features	
Housing Material	66 Nylon
Centerline (Pitch)	2 mm[.079 in]
Dimensions	
Connector Length	23.9 mm[.941 in]
Connector Height	11 mm[.433 in]
Connector Width	11.1 mm[.437 in]



PCB Thickness (Recommended)	1.6 mm[.063 in]
Row-to-Row Spacing	6.5 mm[.256 in]
Usage Conditions	
Operating Temperature Range	-30 – 105 °C[-22 – 221 °F]
Operation/Application	
Assembly Process Feature	Pick and Place Cover
Circuit Application	Power & Signal
Industry Standards	
Agency/Standard	CSA, UL
Approved Standards	CSA LR7189, UL E28476
UL Flammability Rating	UL 94V-0

180

Box, Tray

# **Product Compliance**

**Packaging Features** 

Packaging Type

Packaging Quantity

For compliance documentation, visit the product page on TE.com>

EU RoHS Directive 2011/65/EU	Compliant
EU ELV Directive 2000/53/EC	Compliant
China RoHS 2 Directive MIIT Order No 32, 2016	No Restricted Materials Above Threshold
EU REACH Regulation (EC) No. 1907/2006	Current ECHA Candidate List: JUNE 2023 (235) Candidate List Declared Against: JUNE 2023 (235) Does not contain REACH SVHC
Halogen Content	Low Halogen - Br, Cl, F, I < 900 ppm per homogenous material. Also BFR/CFR/PVC Free
Solder Process Capability	Wave solder capable to 265°C

#### Product Compliance Disclaimer

This information is provided based on reasonable inquiry of our suppliers and represents our current actual knowledge based on the information they provided. This information is subject to change. The part numbers that TE has identified as EU RoHS compliant have a maximum concentration of 0.1% by weight in homogenous materials for lead, hexavalent chromium, mercury, PBB, PBDE, DBP, BBP, DEHP, DIBP, and 0.01% for cadmium, or qualify for an exemption to these limits as defined in the Annexes of Directive 2011/65/EU (RoHS2). Finished electrical and electronic equipment products will be CE marked as required by Directive 2011/65/EU. Components may not be CE marked. Additionally, the part numbers that TE has identified as EU ELV compliant have a maximum concentration of 0.1% by weight in homogenous materials for lead, hexavalent chromium, and mercury, and 0.01% for cadmium, or qualify for an exemption to these limits



as defined in the Annexes of Directive 2000/53/EC (ELV). Regarding the REACH Regulation, the information TE provides on SVHC in articles for this part number is based on the latest European Chemicals Agency (ECHA) 'Guidance on requirements for substances in articles' posted at this URL: https://echa.europa.eu/guidance-documents/guidance-on-reach

# Compatible Parts








Also in the Series | AMP CT



PCB Connector Mounting(46)



PCB Headers & Receptacles(756)



Wire-to-Board Connector Assemblies & Housings(256)



Wire-to-Board Connector Contacts(8)

# Customers Also Bought



TE Part #2-292138-4
CT DOUBLE ROW ASSY H 24P HDR N



TE Part #1-292141-8
CT DOUBLE ROW ASSY V 18P W/BOS



TE Part #292206-8
MINI CT SGL DIP H 8P NAT



TE Part #1982295-2 ELCON MINI 2P RA HEADER,W/O CODING



TE Part #3-292208-8 MINI CT D/R DIP 38P V NAT



TE Part #2-292208-2 MINI CT D/R DIP 22P V NAT



TE Part #4-292208-0 MINI CT D/R DIP 40P V NAT



TE Part #2-292208-6 MINI CT D/R DIP 26P V NAT

#### **Documents**



### **Product Drawings**

CT DOUBLE ROW ASSY H 18P HDR N

English

**CAD Files** 

3D PDF

3D

**Customer View Model** 

ENG\_CVM\_CVM\_1-292138-8\_O.2d\_dxf.zip

English

**Customer View Model** 

ENG\_CVM\_CVM\_1-292138-8\_O.3d\_igs.zip

English

**Customer View Model** 

ENG\_CVM\_CVM\_1-292138-8\_O.3d\_stp.zip

English

By downloading the CAD file I accept and agree to the **Terms and Conditions** of use

## **Product Specifications**

**Application Specification** 

English

Crimping of AMP 2.0mm Pitch, CT Crimp Typell Rec Contact

English

**Application Specification** 

English

**Product Environmental Compliance** 

**TE Material Declaration** 

English