CRGS0805J10R <

Neohm | Neohm CRGS

TE Internal #: 1-2176244-3 10 Ω, Thick Film, General Purpose Resistor, 5 %, 2 Termination, 0805, Taped & Reeled, .5 W, ±400 ppm/°C, Solder, 2 x 1.25 x .55 mm, Neohm CRGS

View on TE.com >

Passive Components > Resistors > Surface Mount Resistors



Resistor Type: General Purpose Resistor

Number of Terminations: 2

Package Size Code: 0805

Packaging Method: Taped & Reeled

Passive Component Tolerance: 5%

Features



Product Type Features

Product Type	Fixed Resistor
Resistor Type	General Purpose Resistor
Package Size Code	0805
Element Type	Thick Film
Configuration Features	
Number of Resistors	1
Electrical Characteristics	
Voltage Rating	150 V
Passive Component Tolerance	5 %
Resistance Class	Up to 1kΩ
Resistance Value	10 Ω
Power Rating	.5 W
Termination Features	
Number of Terminations	2

C For support call+1 800 522 6752

CRGS0805J10R

10 Ω, Thick Film, General Purpose Resistor, 5 %, 2 Termination, 0805, Taped & Reeled, .5 W, ±400 ppm/°C, Solder, 2 x 1.25 x .55 mm, Neohm CRGS



Dimensions		
Passive Component Dimensions	2 x 1.25 x .55 mm	
Usage Conditions		
Temperature Coefficient	±400 ppm/°C	
Packaging Features		
Packaging Method	Taped & Reeled	

EU RoHS Directive 2011/65/EU	Compliant with Exemptions
EU ELV Directive 2000/53/EC	Compliant with Exemptions
China RoHS 2 Directive MIIT Order No 32, 2016	Restricted Materials Above Threshold
EU REACH Regulation (EC) No. 1907/2006	Current ECHA Candidate List: JUNE 2023 (235) Candidate List Declared Against: JUNE 2023 (235) Does not contain REACH SVHC

Halogen Content

Low Halogen - Br, Cl, F, I < 900 ppm per homogenous material. Also BFR/CFR/PVC Free

Solder Process Capability

Not reviewed for solder process capability

Product Compliance Disclaimer


This information is provided based on reasonable inquiry of our suppliers and represents our current actual knowledge based on the information they provided. This information is subject to change. The part numbers that TE has identified as EU RoHS compliant have a maximum concentration of 0.1% by weight in homogenous materials for lead, hexavalent chromium, mercury, PBB, PBDE, DBP, BBP, DEHP, DIBP, and 0.01% for cadmium, or qualify for an exemption to these limits as defined in the Annexes of Directive 2011/65/EU (RoHS2). Finished electrical and electronic equipment products will be CE marked as required by Directive 2011/65/EU. Components may not be CE marked. Additionally, the part numbers that TE has identified as EU ELV compliant have a maximum concentration of 0.1% by weight in homogenous materials for lead, hexavalent chromium, and mercury, and 0.01% for cadmium, or qualify for an exemption to these limits as defined in the Annexes of Directive 2000/53/EC (ELV). Regarding the REACH Regulation, the information TE provides on SVHC in articles for this part number is based on the latest European Chemicals Agency (ECHA) 'Guidance on requirements for substances in articles' posted at this URL: https://echa.europa.eu/guidance-documents/guidance-on-reach

Compatible Parts


CRGS0805J10R

10 Ω, Thick Film, General Purpose Resistor, 5 %, 2 Termination, 0805, Taped & Reeled, .5 W, ±400 ppm/°C, Solder, 2 x 1.25 x .55 mm, Neohm CRGS






Also in the Series | Neohm CRGS



Customers Also Bought





Documents

Product Drawings CRGS0805 5% 10R

English

CAD Files

3D PDF

3D

CRGS0805J10R

10 Ω, Thick Film, General Purpose Resistor, 5 %, 2 Termination, 0805, Taped & Reeled, .5 W, ±400 ppm/°C, Solder, 2 x 1.25 x .55 mm, Neohm CRGS



Customer View Model

ENG_CVM_CVM_1-2176244-3_BA.2d_dxf.zip

English

Customer View Model

ENG_CVM_CVM_1-2176244-3_BA.3d_igs.zip

English

Customer View Model

ENG_CVM_CVM_1-2176244-3_BA.3d_stp.zip

English

By downloading the CAD file I accept and agree to the **Terms and Conditions** of use.

Datasheets & Catalog Pages SMD Anti-Surge Thick Film Chip Resistor - Type CRGS Series - Tyco Electronics Passives

English