1-1586041-0 ACTIVE

VAL-U-LOK

TE Internal #: 1-1586041-0

Rectangular Power Connectors, Header, Plug, Wire-to-Board, 10 Position, 4.2 mm [.165 in] Centerline, Printed Circuit Board, UL 94V-2

View on TE.com >




Connectors > Power Connectors > Rectangular Power > Rectangular Power Connectors











Rectangular Power Connector Type: Header

Connector & Housing Type: Plug
Connector System: Wire-to-Board

Number of Positions: 10

Centerline (Pitch): 4.2 mm [.165 in]

Features

Product Type Features

| Rectangular Power Connector Type | Header |
|-----------------------------------|-----------------------|
| Connector & Housing Type | Plug |
| Connector System | Wire-to-Board |
| Sealable | No |
| Connector & Contact Terminates To | Printed Circuit Board |
| Configuration Features | |
| Number of Positions | 10 |
| PCB Mount Orientation | Right Angle |

Electrical Characteristics

Number of Rows

Number of Power Positions

10

2

Contact Features

| Contact Layout | Inline | |
|----------------|--------|--|
|----------------|--------|--|



| Contact Mating Area Plating Material | Tin |
|--|------------------------------|
| Contact Current Rating (Max) | 9 A |
| Contact Retention Within Housing | Without |
| Contact Type | Pin |
| PCB Contact Termination Area Plating Material | Tin |
| Contact Mating Area Plating Material Thickness | 2.03 μm[80 μin] |
| Termination Features | |
| Termination Post & Tail Length | 3.5 mm[.138 in] |
| Termination Method to Printed Circuit Board | Through Hole - Solder |
| Mechanical Attachment | |
| Mating Alignment Type | Keyed |
| Mating Retention | With |
| Mating Alignment | With |
| PCB Mount Alignment | Without |
| PCB Mount Retention | Without |
| Mating Retention Type | Latch |
| Connector Mounting Type | Board Mount |
| Housing Features | |
| Centerline (Pitch) | 4.2 mm[.165 in] |
| Housing Color | Natural |
| Housing Material | Nylon |
| Dimensions | |
| Connector Height | 9.8 mm[.386 in] |
| PCB Thickness (Recommended) | .06 mm[1.6 in] |
| Product Width | 13 mm[.512 in] |
| Product Length | 22.2 mm[.874 in] |
| Compatible Insulation Diameter Range | 1.2 – 3.1 mm[.047 – .122 in] |
| Row-to-Row Spacing | 4.2 mm[.165 in] |
| Usage Conditions | |
| Operating Temperature Range | -40 - 105 °C[-40 - 221 °F] |
| Operation/Application | |
| Circuit Application | Power |



Identification Marking

| Circuit Identification Feature | With |
|--------------------------------|-------------------------------|
| Industry Standards | |
| CSA Rating | 208567 |
| UL Rating | Recognized |
| Agency/Standard | CSA, UL |
| Approved Standards | UL E28476 |
| UL Flammability Rating | UL 94V-2 |
| Glow Wire Rating | Standard Part - Not Glow Wire |
| Packaging Features | |
| Packaging Quantity | 170 |
| Packaging Method | Box & Tray, Tray |

Product Compliance

For compliance documentation, visit the product page on TE.com>

| EU RoHS Directive 2011/65/EU | Compliant |
|---|--|
| EU ELV Directive 2000/53/EC | Not Yet Reviewed |
| China RoHS 2 Directive MIIT Order No 32, 2016 | No Restricted Materials Above Threshold |
| EU REACH Regulation (EC) No. 1907/2006 | Current ECHA Candidate List: JUNE 2023 (235) Candidate List Declared Against: JAN 2021 (211) Does not contain REACH SVHC |
| Halogen Content | Not Low Halogen - contains Br or Cl > 900 ppm. |
| Solder Process Capability | Wave solder capable to 265°C |

Product Compliance Disclaimer

This information is provided based on reasonable inquiry of our suppliers and represents our current actual knowledge based on the information they provided. This information is subject to change. The part numbers that TE has identified as EU RoHS compliant have a maximum concentration of 0.1% by weight in homogenous materials for lead, hexavalent chromium, mercury, PBB, PBDE, DBP, BBP, DEHP, DIBP, and 0.01% for cadmium, or qualify for an exemption to these limits as defined in the Annexes of Directive 2011/65/EU (RoHS2). Finished electrical and electronic equipment products will be CE marked as required by Directive 2011/65/EU. Components may not be CE marked. Additionally, the part numbers that TE has identified as EU ELV compliant have a maximum concentration of 0.1% by weight in homogenous materials for lead, hexavalent chromium, and mercury, and 0.01% for cadmium, or qualify for an exemption to these limits as defined in the Annexes of Directive 2000/53/EC (ELV). Regarding the REACH Regulation, the information TE provides on SVHC in articles for this part number is based on the latest European Chemicals Agency (ECHA) 'Guidance on requirements for substances in articles' posted at this URL: https://echa.europa.eu/guidance-documents/guidance-on-reach



Compatible Parts




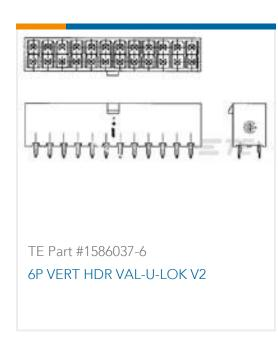





Customers Also Bought

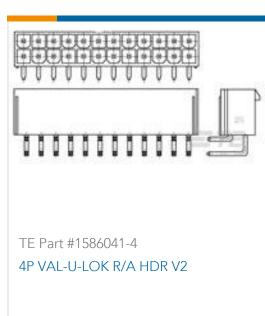
















Documents

Product Drawings

10P VAL-U-LOK R/A HDR V2

English

CAD Files

Customer View Model

ENG_CVM_1-1586041-0_B.3d_stp.zip

English

Customer View Model

ENG_CVM_1-1586041-0_B.2d_dxf.zip

English

Customer View Model

ENG_CVM_1-1586041-0_B.3d_igs.zip

English

3D PDF

Rectangular Power Connectors, Header, Plug, Wire-to-Board, 10 Position, 4.2 mm [. 165 in] Centerline, Printed Circuit Board, UL 94V-2



English

By downloading the CAD file I accept and agree to the **Terms and Conditions** of use.

Datasheets & Catalog Pages

SOFT_SHELL_PIN_AND_SOCKET_CONNECTORS_CATALOG

English

Product Specifications

Application Specification

English

Agency Approvals

UL Report

English