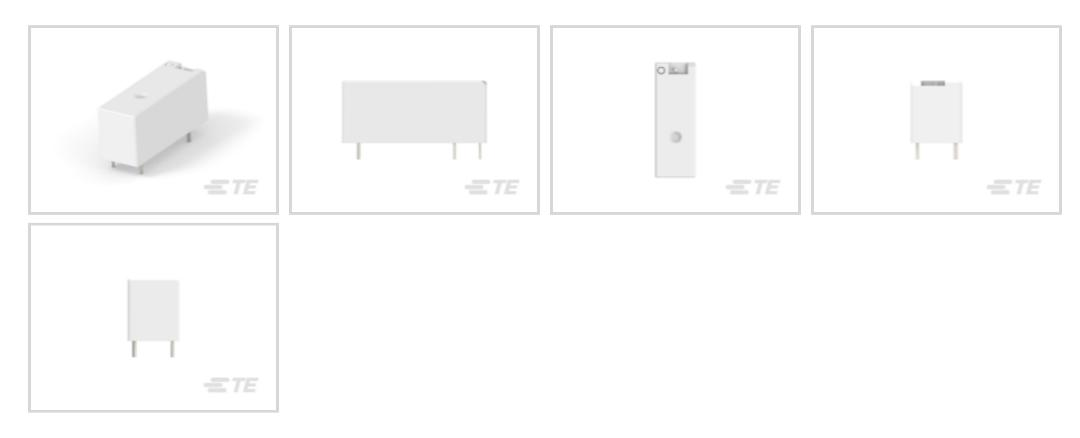
# RYA31024 VACTIVE

# SCHRACK | SCHRACK Miniature Power PCB RYII

TE Internal #: 1-1393224-2 Power Relays, Standard, Monostable, DC, 245 mW Coil Power Rating DC, 2350 Ω Coil Resistance, SCHRACK Miniature Power PCB RYII

#### View on TE.com >

#### Relays, Contactors & Switches > Relays > Power Relays



Power Relay Type: Standard

Coil Magnetic System: Monostable, DC

Coil Power Rating DC: 245 mW

Coil Resistance: 2350  $\Omega$ 

Coil Special Features: UL Coil Insulation Class F

# Features



## Product Type Features

Power Relay Type	Standard
Electrical Characteristics	
Insulation Initial Dielectric Between Coil & Contact Class	4000 V
Insulation Initial Dielectric Between Open Contacts	1000 Vrms
Contact Limiting Making Current	8 A
Contact Limiting Short-Time Current	8 A
Contact Limiting Continuous Current	8 A
Insulation Creepage Class	5.5 – 8 mm
Coil Power Rating Class	200 – 300 mW
Insulation Initial Dielectric Between Contacts & Coil	5000 Vrms
Insulation Creepage Between Contact & Coil	8 mm[.315 in]
Contact Limiting Breaking Current	8 A
Coil Magnetic System	Monostable, DC
Coil Power Rating DC	245 mW

**C** For support call+1 800 522 6752

Power Relays, Standard, Monostable, DC, 245 mW Coil Power Rating DC, 2350  $\Omega$  Coil Resistance, SCHRACK Miniature Power PCB RYII



Coil Resistance	2350 Ω
Coil Special Features	UL Coil Insulation Class F
Coil Voltage Rating	24 VDC
Contact Switching Load (Min)	10mA @ 12V
Contact Switching Voltage (Max)	400 VAC
Contact Voltage Rating	250 VAC
Body Features	
Insulation Special Features	Tracking Index of Relay Base PTI250
Product Weight	8 g[.282 oz]
Contact Features	
Contact Arrangement	1 Form A (NO)
Contact Current Class	5 – 10 A, 16 A
Contact Current Rating (Max)	8 A
Contact Material	AgNi0.15
Contact Number of Poles	1
Relay Terminal Type	PCB-THT
Mechanical Attachment	

Printed Circuit Board

Relay N	lounting <sup>–</sup>	Гуре
---------	-----------------------	------

# Dimensions

Length Class (Mechanical)	25 – 30 mm
Insulation Clearance Class	5 – 8 mm
Height Class (Mechanical)	12 – 13 mm
Insulation Clearance Between Contact & Coil	8 mm[.315 in]
Width Class (Mechanical)	10 – 12 mm
Product Width	10.1 mm[.398 in]
Product Length	28.5 mm[1.122 in]
Product Height	12.3 mm[.484 in]
Usage Conditions	
Environmental Ambient Temperature Class	50 – 70 °C
Environmental Ambient Temperature (Max)	70 °C[158 °F]
Packaging Features	
Packaging Method	Box & Tube, Tube

Power Relays, Standard, Monostable, DC, 245 mW Coil Power Rating DC, 2350  $\Omega$  Coil Resistance, SCHRACK Miniature Power PCB RYII



# Product Compliance


For compliance documentation, visit the product page on TE.com>

EU RoHS Directive 2011/65/EU	Compliant
EU ELV Directive 2000/53/EC	Compliant
China RoHS 2 Directive MIIT Order No 32, 2016	No Restricted Materials Above Threshold
EU REACH Regulation (EC) No. 1907/2006	Current ECHA Candidate List: JUNE 2023 (235) Candidate List Declared Against: JUNE 2023 (235) SVHC > Threshold: Methanone, (diphenylphosphinyl)(2,4,6- trimethylphenyl)- (1% in Component Part) Aticle Safe Usage Statements: Wash thoroughly after handling. Do not handle until all safety precautions have been read and understood. Recycle if possible and dispose of the article by following all applicable governmental regulations relevant to your geographic location.
Halogen Content	Not Low Halogen - contains Br or Cl > 900 ppm.
Solder Process Capability	Wave solder capable to 260°C

Product Compliance Disclaimer

This information is provided based on reasonable inquiry of our suppliers and represents our current actual knowledge based on the information they provided. This information is subject to change. The part numbers that TE has identified as EU RoHS compliant have a maximum concentration of 0.1% by weight in homogenous materials for lead, hexavalent chromium, mercury, PBB, PBDE, DBP, BBP, DEHP, DIBP, and 0.01% for cadmium, or qualify for an exemption to these limits as defined in the Annexes of Directive 2011/65/EU (RoHS2). Finished electrical and electronic equipment products will be CE marked as required by Directive 2011/65/EU. Components may not be CE marked. Additionally, the part numbers that TE has identified as EU ELV compliant have a maximum concentration of 0.1% by weight in homogenous materials for lead, hexavalent chromium, and mercury, and 0.01% for cadmium, or qualify for an exemption to these limits as defined in the Annexes of Directive 2000/53/EC (ELV). Regarding the REACH Regulation, the information TE provides on SVHC in articles for this part number is based on the latest European Chemicals Agency (ECHA) 'Guidance on requirements for substances in articles' posted at this URL: https://echa.europa.eu/guidance-documents/guidance-on-reach


# Compatible Parts



Also in the Series | SCHRACK Miniature Power PCB RYII

Power Relays, Standard, Monostable, DC, 245 mW Coil Power Rating DC, 2350  $\Omega$  Coil Resistance, SCHRACK Miniature Power PCB RYII





# Customers Also Bought



V23061B1004A301	
-----------------	--

# Documents

#### **CAD** Files

Customer View Model

ENG\_CVM\_CVM\_1-1393224-2\_D.3d\_igs.zip

English

Customer View Model

ENG\_CVM\_CVM\_1-1393224-2\_D.3d\_stp.zip

English

Customer View Model

ENG\_CVM\_CVM\_1-1393224-2\_D.2d\_dxf.zip

English

#### 3D PDF

3D

By downloading the CAD file I accept and agree to the  $\ensuremath{\text{Terms}}$  and  $\ensuremath{\text{Conditions}}$  of use.

## Datasheets & Catalog Pages

Miniature Power PCB Relay RYII

English

Power Relays, Standard, Monostable, DC, 245 mW Coil Power Rating DC, 2350  $\Omega$  Coil Resistance, SCHRACK Miniature Power PCB RYII



Product Specifications Definitions General Purpose Relays

English

Agency Approvals VDE Certificate

English