SIEMENS

Data sheet

3VA5170-1MH36-0AA0



circuit breaker 3VA5 UL frame 125 3-pole, starter protection TM120M, AM, In=70A without overload protection short-circuit protection li=5...12 x In cable connection on both sides

Model		
product brand name	SENTRON	
product designation	Molded-case circuit breaker	
product designation / according to UL file	HEAP	
Product version	Starter protection	
design of the load switch / according to UL 489 / Heating, Air Conditioning, and Refrigeration circuit breaker (HACR Type)	Yes	
design of the load switch / according to UL 489 / High- Intensity-Discharge circuit breaker (HID Type)	No	
design of the load switch / according to UL 489 / Switching Duty circuit breaker (SWD Type)	No	
design of the overcurrent release	TM120M	
protection function of the overcurrent release	1	
number of poles	3	
General technical data		
insulation voltage / rated value	800 V	
operating voltage / at AC / rated value	690 V	
power loss [W] / maximum	10.9 W	
Active power loss / for rated value of the current / at AC / in hot operating state / per pole	3.63 W	
mechanical service life (switching cycles) / typical	20 000	
Electrical endurance (switching cycles) / at AC-1 / at 380/415 V 50/60 Hz	8 000	
Electrical endurance (switching cycles) / at AC-1 / at 690 V 50/60 Hz	4 000	
electrical endurance (switching cycles) / at 480 V	8 000	
electrical endurance (switching cycles) / at 600 V	4 000	
Neutral conductors / upgradeable/retrofittable	No	
ground-fault monitoring version	without	
product function		
communication function	No	
 phase failure detection 	No	
other measurement function	No	
Net Weight	1.034 kg	
Current		
marking / according to UL 489 / 100%-rated breaker	No	
operational current		
• at 40 °C	70 A	
● at 45 °C	70 A	
● at 50 °C	70 A	
• at 55 °C	70 A	
• at 60 °C	70 A	

● at 65 °C	70 A		
• at 70 °C	70 A		
Switching capacity according to IEC 60947			
breaking capacity maximum short-circuit current (Icu)			
• at 240 V	150 kA		
• at 415 V	70 kA		
• at 690 V	10 kA		
breaking capacity operating short-circuit current (Ics)			
• at 240 V	150 kA		
• at 415 V	70 kA		
• at 690 V	5 kA		
short-circuit current making capacity (lcm)	O IV 1		
• at 240 V	330 kA		
• at 415 V	154 kA		
• at 690 V	17 kA		
design of short-circuit protection	For switching power values in DC networks, see the 3VA molded case		
g	circuit breaker device manual; link to be found under Service & Support		
	in the last chapter		
Adjustable parameters			
product feature / for L-tripping / selectable characteristic	No		
function product feature / for S-tripping / independent of direction /	No		
selectable characteristic function	INO		
product feature / for I-tripping / can be switched on/off	No		
design of I-trip / adjustable	Yes		
reference value setting current (li) / for I-tripping	x In		
set values setting current (li) / for I-tripping	5;6;7;8;9;10;11;12		
adjustable response factor setting current (li) / for I-	5		
tripping / minimum			
adjustable response factor setting current (li) / for I-	12		
tripping / maximum			
adjustable response value setting current (li) / for l-tripping / minimum	350 A		
adjustable response value setting current (li) / for l-tripping / maximum	840 A		
product feature / for G-tripping / selectable characteristic function	No		
product feature / with neutral conductor protection / can be switched on/off	No		
product feature / with neutral conductor protection / adjustable	No		
type of value list setting current (InN) / for N-tripping	Fest		
reference value setting current (InN) / for N-tripping	s		
setting values setting current (InN) / for N-tripping	0		
adjustable absolute value setting current (InN) / for N-tripping / minimum	0 A		
adjustable absolute value setting current (InN) / for N-tripping / maximum	0 A		
tripping characteristic / of the upper tolerance band	AK_3VA5_1_70A_TM120M1_H_oT		
let-through energy characteristic / at 240 V	DE_3VA5_1_70A_TM_line u starter_3u4p_240V		
let-through energy characteristic / at 415 V	DE_3VA5_1_70A_TM_line u starter_3u4p_415V		
let-through energy characteristic / at 690 V	DE_3VA5_1_70A_TM_line u starter_3u4p_690V		
type of value list setting current (li) / for I-tripping	St		
tripping characteristic / of the let-through current characteristic / at 240 V	DS_3VA5_1_70A_TM_line u starter_3u4p_240V		
tripping characteristic / of the let-through current characteristic / at 415 V	DS_3VA5_1_70A_TM_line u starter_3u4p_415V		
tripping characteristic / of the let-through current characteristic / at 690 V	DS_3VA5_1_70A_TM_line u starter_3u4p_690V		
Ground fault protection / tripping switchable / I2t=ON/OFF	No		
Mechanical Design			
product component			
 undervoltage release 	No		
 voltage trigger 	No		
• trip indicator	No		
height [in]	5.51 in		

Height	140 mm		
width [in]	3 in		
Type of connectable conductor cross-section, round conductor terminal, stranded	1 x (8 AWG - 3/0)		
Width	76.2 mm		
depth [in]	3.01 in		
depth	76.5 mm		
Connections			
arrangement of electrical connectors / for main current circuit	Front connection		
type of electrical connection / for main current circuit	circular conductor terminal on both sides		
Auxiliary circuit			
number of CO contacts / for auxiliary contacts	0		
Accessories			
product extension / optional / motor drive	Yes		
Environmental conditions			
protection class IP / on the front	IP40		
ambient temperature			
during operation / minimum	-25 °C		
during operation / maximum	70 °C		
during storage / minimum	-40 °C		
during storage / maximum	80 °C		
Certificates			
reference code / according to IEC 81346-2	Q		
certificate of suitability / as approval for NAVAL (no combat vessels) / supplement SB	Yes		
General Product Approval	EMC	Declaration of Conformity	

Marine / Shipping

Confirmation

other



Miscellaneous

Further information

Information- and Downloadcenter (Catalogs, Brochures,...)

http://www.siemens.com/lowvoltage/catalogs

Industry Mall (Online ordering system)

https://mall.industry.siemens.com/mall/en/en/Catalog/product?mlfb=3VA5170-1MH36-0AA0

Service&Support (Manuals, Certificates, Characteristics, FAQs,...)

https://support.industry.siemens.com/cs/ww/en/ps/3VA5170-1MH36-0AA0

Image database (product images, 2D dimension drawings, 3D models, device circuit diagrams, ...)

Miscellaneous

http://www.automation.siemens.com/bilddb/cax_en.aspx?mlfb=3VA5170-1MH36-0AA0

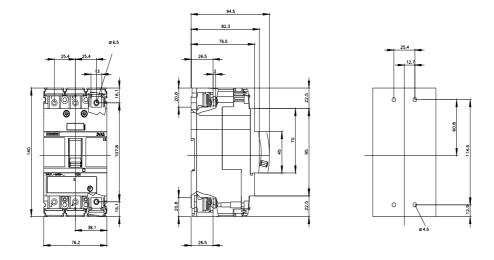
CAx-Online-Generator

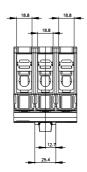
http://www.siemens.com/cax

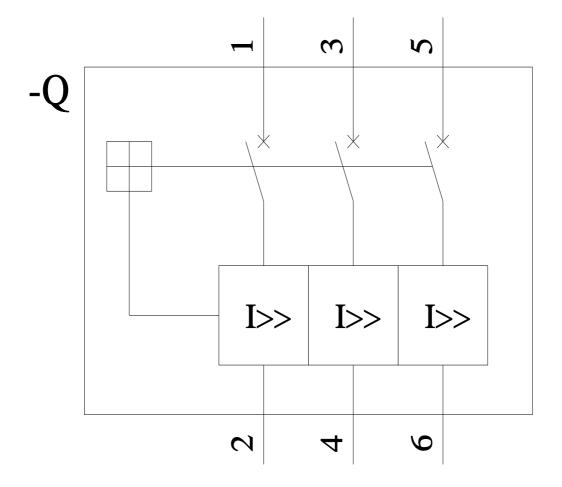
Tender specifications

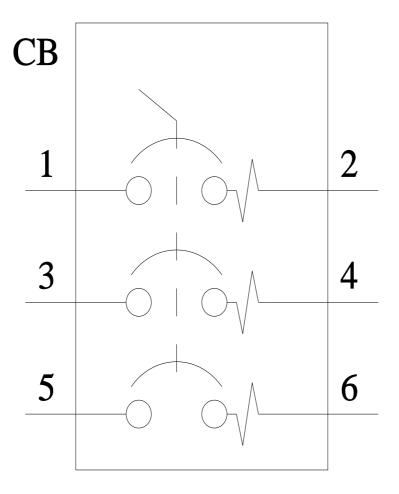
http://www.siemens.com/specifications

ÜΚ









last modified: 7/15/2022 🖸