#### PowerCycling PCX Series Thermoelectric Cooler

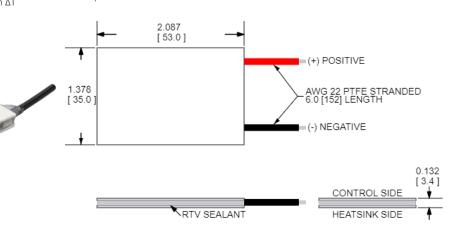
The PCX11-191-F1-3553-TA-RT-W6 is a high-performance thermoelectric cooler designed for thermal cycling between multiple temperature set points and is ideal for applications in healthcare among others, where fast temperature changes are required. The thermoelectric module is specially constructed to reduce the amount of stress induced on the thermoelectric elements during operation. It has a maximum Qc of 147.8 Watts when  $\Delta T$ = 0 and a maximum  $\Delta T$  of 73.6 °C at Qc = 0.

#### **Features**

- High thermal cycling reliability
- Precise temperature control
- Solid-state operation
- Boosted performance with next-gen
- material
- RoHS-compliant

#### **Applications**

- Molecular Diagnostics (DNA Amplification, PCR)
- Point of Care Testing Devices
- Thermal Test Sockets



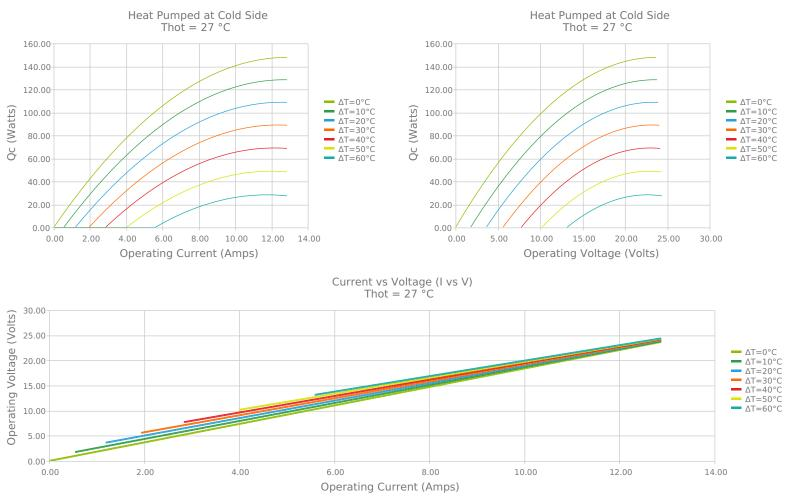
CERAMIC MATERIAL: Al<sub>2</sub>O<sub>3</sub>

INCHES [ MM ]

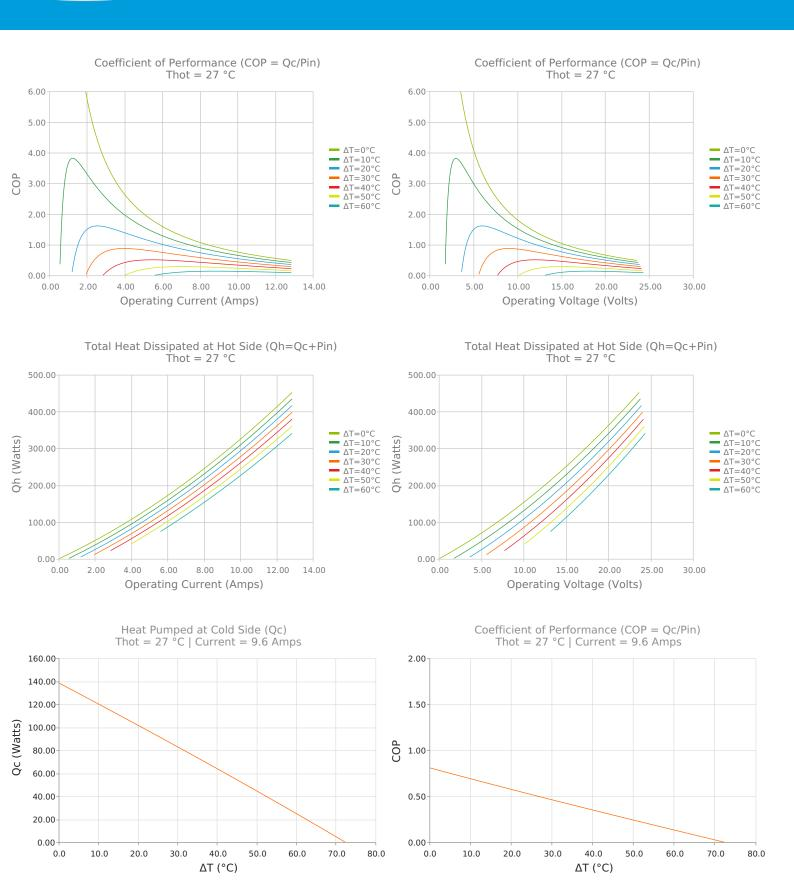
SOLDER CONSTRUCTION: 232°C, SbSn Note: Allow 0.020 in [0.5 mm] around perimeter of the thermoelectric cooler and lead wire attachment to accommodate sealant

#### ELECTRICAL AND THERMAL PERFORMANCE

For maximum performance, be sure to orient the CONTROL side of the TEC against the application to be managed and the HEATSINK side against the heat sink or other heat rejection method. The CONTROL side is always opposite the side with lead attachments. Lead attachment is a passive heat loss and less impactful if located on the side that attaches to the heat exchanger.



Laird



### **SPECIFICATIONS\***

Hot Side Temperature	27.0 °C	50.0 °C	80.0 °C
$Qcmax (\Delta T = 0)$	147.8 Watts	159.1 Watts	170.6 Watts
ΔTmax (Qc = 0)	73.6°C	82.6°C	93.1°C
lmax (I @ ΔTmax)	11.4 Amps	11.2 Amps	10.8 Amps
Vmax (V @ ΔTmax)	22.4 Volts	24.8 Volts	28.0 Volts
Module Resistance	1.84 Ohms	2.07 Ohms	2.37 Ohms
Max Operating Temperature	120 °C		
Weight	50.0 gram(s)		

\* Specifications reflect thermoelectric coefficients updated March 2020

# **FINISHING OPTIONS**

Suffix	Thickness	Flatness / Parallelism	Hot Face	Cold Face	Lead Length
ТА	3.350 ±0.025 mm 0.132 ± 0.0010 in	0.025 mm / 0.025 mm 0.001 in / 0.001 in	Lapped	Lapped	152.4 mm 6.00 in

# **SEALING OPTIONS**

Suffix	Sealant	Color	Temp Range	Description
RT	RTV	Translucent or White	-60 to 204°C	Non-corrosive, silicone adhesive

# NOTES

- 1. Max operating temperature: 120°C
- 2. Do not exceed Imax or Vmax when operating module
- 3. Reference assembly guidelines for recommended installation
- 4. Solder tinning also available on metallized ceramics

Any information furnished by Laird and its agents, whether in specifications, data sheets, product catalogues or otherwise, is believed to be (but is not warranted as being) accurate and reliable, is provided for information only and does not form part of any contract with Laird. All specifications are subject to change without notice. Laird assumes no responsibility and disclaims all liability for losses or damages resulting from use of or reliance on this information. All Laird products are sold subject to the Laird Terms and Conditions of sale (including Laird's limited warranty) in effect from time to time, a copy of which will be furnished upon request.

© Copyright 2019-2023 Laird Thermal Systems, Inc. All rights reserved. Laird<sup>™</sup>, the Laird Ring Logo, and Laird Thermal Systems<sup>™</sup> are trademarks or registered trademarks of Laird Limited or its subsidiaries.

Revision: 03 Date: 08-15-2023

Print Date: 08-24-2023