

SERIES: CDM801 | DESCRIPTION: M8 CONNECTOR

FEATURES

- M8 male connector
- A & B code versions
- panel mount
- IP67





SPECIFICATIONS

parameter	conditions/description	min	typ	max	units
rated voltage	3 & 4 pole models 5, 6, & 8 pole models			60 30	V V
rated current 3, 4, 6 5 pole models 6 8 8 pole models				3 1.5	A A
withstanding voltage for 1 minute			1,500		Vac
contact resistance				10	mΩ
insulation resistance at 500 Vdc for 1 minute		100			MΩ
insertion/withdrawal force		0.3		1.5	kgf
operating temperature		-25		80	°C
life		100			cycles
safety approvals	compliant with IEC61076-2-104				
flammability rating	bility rating see material table				
RoHS	yes				
IP level	IP67 (in mated condition)				
packaging	tray QTY: 80 pcs per tray carton size: 270 x 215 x 107 mm carton QTY: 1,680 pcs per carton				

SOLDERABILITY

parameter conditions/description		min	typ	max	units
hand soldering for maximum 3 seconds		260	280	300	°C
hand soldering	for maximum 3 seconds	260	280		300

PART NUMBER KEY

.....

CDM801 - XXX - MP - F810 - 67 Base Number No. of Poles: 03A = 3 [A-Coding] 04A = 4 [A-Coding] 05B = 5 [B-Coding] 06A = 6 [A-Coding]

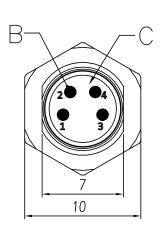
08A = 8 (A-Coding)

.....

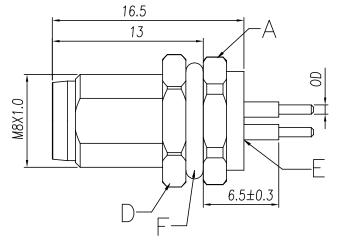
MECHANICAL DRAWING

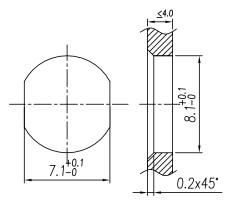
units: mm tolerance: 0.5<X≤6.0: ±0.1 mm 6.0<X≤30.0: ±0.2 mm unless otherwise noted

ITEM	DESCRIPTION	MATERIAL	PLATING/COLOR
А	M8x1.0 screw	brass	nickel
В	terminals; male	brass	gold
С	housing; male	PA66 (UL94V-0)	black
D	M8x1.0 nut	brass	nickel
Е	resin	epoxy resin	black
F	o-ring	FKM	black



.....





Recommended Panel Cutout

No. of Poles	3	4	5	6	8
Coding	A-Coding	A-Coding	2 • • • • 1 • • • • B-Coding	A-Coding	A-Coding
Pin Diameter	1.0 mm	1.0 mm	1.0 mm	0.7 mm	0.6 mm
Recommended PCB Layout Top View	22 4 5 1 3 5 3 3 3 5 3 3 5 3 5 3 5 5 5 5 5 5 5 5 5 5 5 5 5	2.15 b)(b).2 6 1 1 3.4 3.4	3.4 1.95 5 10 5 10 5 5 5 5 5 5 5 5 5 5 5 5 5 5	3.5 4 5 6 7 2.73 2.73 2.73 2.73 2.73 2.73 3.5 4 6 1 2.73 2 2 2 2 2 2 2 2	10 02 05 30 65 30 65 30 65

REVISION HISTORY

rev.	description	date	
1.0	initial release	07/19/2022	
1.01	logo, datasheet style update	08/05/2022	

The revision history provided is for informational purposes only and is believed to be accurate.

CUI Devices offers a one (1) year limited warranty. Complete warranty information is listed on our website.



CUI Devices reserves the right to make changes to the product at any time without notice. Information provided by CUI Devices is believed to be accurate and reliable. However, no responsibility is assumed by CUI Devices for its use, nor for any infringements of patents or other rights of third parties which may result from its use.

CUI Devices products are not authorized or warranted for use as critical components in equipment that requires an extremely high level of reliability. A critical component is any component of a life support device or system whose failure to perform can be reasonably expected to cause the failure of the life support device or system, or to affect its safety or effectiveness.