## SIEMENS

## Data sheet

## 3SU1133-0AB40-1BA0-Z X90



Illuminated pushbutton, 22 mm, round, plastic with metal front ring, green, pushbutton, flat, momentary contact type, with holder, 1NO, LED module with integrated LED 110 V AC, screw terminal, Z=20-unit packaging

product brand name	SIRIUS ACT	
product designation	Illuminated pushbuttons	
design of the product	Complete unit	
product type designation	3SU1	
product line	Plastic with metal front ring, matt, 22 mm	
manufacturer's article number		
<ul> <li>of supplied contact module at position 1</li> </ul>	<u>3SU1400-1AA10-1BA0</u>	
<ul> <li>of supplied LED module</li> </ul>	<u>3SU1401-1BC40-1AA0</u>	
<ul> <li>of the supplied holder</li> </ul>	<u>3SU1550-0AA10-0AA0</u>	
<ul> <li>of the supplied actuator</li> </ul>	<u>3SU1031-0AB40-0AA0</u>	
number of command points	1	
Actuator		
design of the actuating element	Button, flat	
principle of operation of the actuating element	momentary contact type	
product extension optional light source	Yes	
color of the actuating element	green	
material of the actuating element	plastic	
shape of the actuating element	round	
outer diameter of the actuating element	29.45 mm	
number of contact modules	1	
Front ring		
product component front ring	Yes	
design of the front ring	Standard	
material of the front ring	Metal, matt	
color of the front ring	sand gray	
Holder		
material of the holder	Plastic	
Display		
number of LED modules	1	
General technical data		
product function positive opening	No	
product component light source	Yes	
insulation voltage rated value	320 V	
degree of pollution	3	
type of voltage of the operating voltage	AC/DC	
surge voltage resistance rated value	4 kV	
protection class IP	IP66, IP67, IP69(IP69K)	
of the terminal	IP20	
degree of protection NEMA rating	1, 2, 3, 3R, 4, 4X, 12, 13	

shock resistance	
<ul> <li>according to IEC 60068-2-27</li> </ul>	sinusoidal half-wave 15g / 11 ms
<ul> <li>for railway applications according to EN 61373</li> </ul>	Category 1, Class B
vibration resistance	
<ul> <li>according to IEC 60068-2-6</li> </ul>	10 500 Hz: 5g
<ul> <li>for railway applications according to EN 61373</li> </ul>	Category 1, Class B
operating frequency maximum	3 600 1/h
mechanical service life (switching cycles) typical	3 000 000
electrical endurance (switching cycles) typical	10 000 000
thermal current	10 A
reference code according to IEC 81346-2	S
continuous current of the C characteristic MCB	10 A; for a short-circuit current smaller than 400 A
continuous current of the quick DIAZED fuse link	10 A
continuous current of the DIAZED fuse link gG	10 A
Substance Prohibitance (Date)	10/01/2014
operating voltage	
• at AC	
— at 50 Hz rated value	5 500 V
— at 60 Hz rated value	5 500 V
at DC rated value	5 500 V
Power Electronics	
contact reliability	One maloperation per 100 million (17 V, 5 mA), one maloperation per 10
contact renability	million (5 V, 1 mA)
Supply voltage	
type of voltage of the supply voltage of the light source	AC
supply voltage of the light source at AC	
• at 50 Hz rated value	110 V
at 60 Hz rated value	110 V
Control circuit/ Control	
inrush current of LED module maximum	3 A
Auxiliary circuit	
design of the contact of auxiliary contacts	Silver alloy
number of NC contacts for auxiliary contacts	0
number of NC contacts for auxiliary contacts	0
number of NO contacts for auxiliary contacts	0 1
number of NO contacts for auxiliary contacts Connections/ Terminals	1
number of NO contacts for auxiliary contacts Connections/ Terminals type of electrical connection	1 screw-type terminals
number of NO contacts for auxiliary contacts Connections/ Terminals type of electrical connection • of modules and accessories	1
number of NO contacts for auxiliary contacts Connections/ Terminals type of electrical connection • of modules and accessories type of connectable conductor cross-sections	1 screw-type terminals Screw-type terminal
number of NO contacts for auxiliary contacts         Connections/ Terminals         type of electrical connection         • of modules and accessories         type of connectable conductor cross-sections         • solid with core end processing	1 screw-type terminals Screw-type terminal 2x (0.5 0.75 mm <sup>2</sup> )
number of NO contacts for auxiliary contacts         Connections/ Terminals         type of electrical connection         • of modules and accessories         type of connectable conductor cross-sections         • solid with core end processing         • solid without core end processing	1 screw-type terminals Screw-type terminal 2x (0.5 0.75 mm <sup>2</sup> ) 2x (1.0 1.5 mm <sup>2</sup> )
number of NO contacts for auxiliary contacts         Connections/ Terminals         type of electrical connection         • of modules and accessories         type of connectable conductor cross-sections         • solid with core end processing         • solid without core end processing         • finely stranded with core end processing	1 screw-type terminals Screw-type terminal 2x (0.5 0.75 mm <sup>2</sup> ) 2x (1.0 1.5 mm <sup>2</sup> ) 2x (0.5 1.5 mm <sup>2</sup> )
number of NO contacts for auxiliary contacts         Connections/ Terminals         type of electrical connection         • of modules and accessories         type of connectable conductor cross-sections         • solid with core end processing         • solid without core end processing         • finely stranded with core end processing         • finely stranded without core end processing	1 screw-type terminals Screw-type terminal 2x (0.5 0.75 mm <sup>2</sup> ) 2x (1.0 1.5 mm <sup>2</sup> ) 2x (0.5 1.5 mm <sup>2</sup> ) 2x (1,0 1,5 mm <sup>2</sup> )
number of NO contacts for auxiliary contacts         Connections/ Terminals         type of electrical connection         • of modules and accessories         type of connectable conductor cross-sections         • solid with core end processing         • solid without core end processing         • finely stranded with core end processing         • finely stranded without core end processing         • at AWG cables	1 screw-type terminals Screw-type terminal 2x (0.5 0.75 mm <sup>2</sup> ) 2x (1.0 1.5 mm <sup>2</sup> ) 2x (0.5 1.5 mm <sup>2</sup> ) 2x (1,0 1,5 mm <sup>2</sup> ) 2x (18 14)
number of NO contacts for auxiliary contacts         Connections/ Terminals         type of electrical connection         • of modules and accessories         type of connectable conductor cross-sections         • solid with core end processing         • solid without core end processing         • finely stranded with core end processing         • finely stranded without core end processing         • at AWG cables         tightening torque of the screws in the bracket	1 screw-type terminals Screw-type terminal 2x (0.5 0.75 mm <sup>2</sup> ) 2x (1.0 1.5 mm <sup>2</sup> ) 2x (0.5 1.5 mm <sup>2</sup> ) 2x (1,0 1,5 mm <sup>2</sup> ) 2x (18 14) 1 1.2 N·m
number of NO contacts for auxiliary contacts         Connections/ Terminals         type of electrical connection         • of modules and accessories         type of connectable conductor cross-sections         • solid with core end processing         • solid without core end processing         • finely stranded with core end processing         • finely stranded without core end processing         • at AWG cables         tightening torque of the screws in the bracket         tightening torque with screw-type terminals	1 screw-type terminals Screw-type terminal 2x (0.5 0.75 mm²) 2x (1.0 1.5 mm²) 2x (0.5 1.5 mm²) 2x (1,0 1,5 mm²) 2x (18 14)
number of NO contacts for auxiliary contacts         Connections/ Terminals         type of electrical connection         • of modules and accessories         type of connectable conductor cross-sections         • solid with core end processing         • solid without core end processing         • finely stranded with core end processing         • finely stranded without core end processing         • at AWG cables         tightening torque of the screws in the bracket         tightening torque with screw-type terminals         Lamp	1 screw-type terminals Screw-type terminal 2x (0.5 0.75 mm <sup>2</sup> ) 2x (1.0 1.5 mm <sup>2</sup> ) 2x (0.5 1.5 mm <sup>2</sup> ) 2x (1,0 1,5 mm <sup>2</sup> ) 2x (1,0 1,2 N·m
number of NO contacts for auxiliary contacts         Connections/ Terminals         type of electrical connection         • of modules and accessories         type of connectable conductor cross-sections         • solid with core end processing         • solid without core end processing         • finely stranded with core end processing         • finely stranded without core end processing         • at AWG cables         tightening torque of the screws in the bracket         tightening torque with screw-type terminals         Lamp         type of light source	1 screw-type terminals Screw-type terminal 2x (0.5 0.75 mm²) 2x (1.0 1.5 mm²) 2x (0.5 1.5 mm²) 2x (1,0 1,5 mm²) 2x (18 14) 1 1.2 N·m 0.8 0.9 N·m LED
number of NO contacts for auxiliary contacts         Connections/ Terminals         type of electrical connection         • of modules and accessories         type of connectable conductor cross-sections         • solid with core end processing         • solid without core end processing         • finely stranded with core end processing         • finely stranded without core end processing         • at AWG cables         tightening torque of the screws in the bracket         tightening torque with screw-type terminals         Lamp         type of light source         color of the light source	1 screw-type terminals Screw-type terminal 2x (0.5 0.75 mm²) 2x (1.0 1.5 mm²) 2x (0.5 1.5 mm²) 2x (1,0 1,5 mm²) 2x (18 14) 1 1.2 N·m 0.8 0.9 N·m LED green
number of NO contacts for auxiliary contacts         Connections/ Terminals         type of electrical connection <ul> <li>of modules and accessories</li> <li>type of connectable conductor cross-sections</li> <li>solid with core end processing</li> <li>solid without core end processing</li> <li>finely stranded with core end processing</li> <li>finely stranded without core end processing</li> <li>at AWG cables</li> </ul> <li>tightening torque of the screws in the bracket</li> <li>tightening torque with screw-type terminals</li> <li>Lamp</li> <li>type of light source</li> <li>color of the light source</li> <li>light intensity</li>	1 screw-type terminals Screw-type terminal 2x (0.5 0.75 mm²) 2x (1.0 1.5 mm²) 2x (0.5 1.5 mm²) 2x (1,0 1,5 mm²) 2x (18 14) 1 1.2 N·m 0.8 0.9 N·m LED
number of NO contacts for auxiliary contacts         Connections/ Terminals         type of electrical connection         • of modules and accessories         type of connectable conductor cross-sections         • solid with core end processing         • solid without core end processing         • finely stranded with core end processing         • finely stranded without core end processing         • finely stranded without core end processing         • at AWG cables         tightening torque of the screws in the bracket         tightening torque with screw-type terminals         Lamp         type of light source         color of the light source         light intensity         Ambient conditions	1 screw-type terminals Screw-type terminal 2x (0.5 0.75 mm²) 2x (1.0 1.5 mm²) 2x (0.5 1.5 mm²) 2x (1,0 1,5 mm²) 2x (18 14) 1 1.2 N·m 0.8 0.9 N·m LED green
number of NO contacts for auxiliary contacts         Connections/ Terminals         type of electrical connection         • of modules and accessories         type of connectable conductor cross-sections         • solid with core end processing         • solid without core end processing         • finely stranded with core end processing         • finely stranded without core end processing         • at AWG cables         tightening torque of the screws in the bracket         tightening torque with screw-type terminals         Lamp         type of light source         color of the light source         light intensity         Ambient conditions         ambient temperature	1 screw-type terminals Screw-type terminal 2x (0.5 0.75 mm <sup>2</sup> ) 2x (1.0 1.5 mm <sup>2</sup> ) 2x (0.5 1.5 mm <sup>2</sup> ) 2x (1,0 1,5 mm <sup>2</sup> ) 2x (18 14) 1 1.2 N·m 0.8 0.9 N·m LED green 900 1 800 mcd
number of NO contacts for auxiliary contacts         Connections/ Terminals         type of electrical connection         • of modules and accessories         type of connectable conductor cross-sections         • solid with core end processing         • solid without core end processing         • finely stranded with core end processing         • finely stranded without core end processing         • finely stranded without core end processing         • at AWG cables         tightening torque of the screws in the bracket         tightening torque with screw-type terminals         Lamp         type of light source         color of the light source         light intensity         Ambient conditions	1 screw-type terminals Screw-type terminal 2x (0.5 0.75 mm <sup>2</sup> ) 2x (1.0 1.5 mm <sup>2</sup> ) 2x (0.5 1.5 mm <sup>2</sup> ) 2x (1,0 1,5 mm <sup>2</sup> ) 2x (18 1,5 m
number of NO contacts for auxiliary contacts         Connections/ Terminals         type of electrical connection         • of modules and accessories         type of connectable conductor cross-sections         • solid with core end processing         • solid without core end processing         • finely stranded with core end processing         • finely stranded without core end processing         • at AWG cables         tightening torque of the screws in the bracket         tightening torque with screw-type terminals         Lamp         type of light source         color of the light source         light intensity         Ambient conditions         ambient temperature	1 screw-type terminals Screw-type terminal 2x (0.5 0.75 mm <sup>2</sup> ) 2x (1.0 1.5 mm <sup>2</sup> ) 2x (0.5 1.5 mm <sup>2</sup> ) 2x (1,0 1,5 mm <sup>2</sup> ) 2x (18 14) 1 1.2 N·m 0.8 0.9 N·m LED green 900 1 800 mcd
number of NO contacts for auxiliary contacts         Connections/ Terminals         type of electrical connection         • of modules and accessories         type of connectable conductor cross-sections         • solid with core end processing         • solid without core end processing         • finely stranded with core end processing         • finely stranded without core end processing         • at AWG cables         tightening torque of the screws in the bracket         tightening torque with screw-type terminals         Lamp         type of light source         color of the light source         light intensity         Ambient conditions         ambient temperature         • during operation	1 screw-type terminals Screw-type terminal 2x (0.5 0.75 mm²) 2x (1.0 1.5 mm²) 2x (0.5 1.5 mm²) 2x (1,0 1,5 mm²) 2x (18 14) 1 1.2 N·m 0.8 0.9 N·m LED green 900 1 800 mcd -25 +70 °C
number of NO contacts for auxiliary contacts         Connections/ Terminals         type of electrical connection <ul> <li>of modules and accessories</li> <li>type of connectable conductor cross-sections</li> <li>solid with core end processing</li> <li>solid without core end processing</li> <li>finely stranded with core end processing</li> <li>finely stranded without core end processing</li> <li>at AWG cables</li> </ul> <li>tightening torque of the screws in the bracket</li> <li>tightening torque with screw-type terminals</li> <li>Lamp</li> <li>type of light source</li> <li>color of the light source</li> <li>light intensity</li> <li>Ambient conditions         <ul> <li>ambient temperature</li> <li>during operation</li> <li>during storage</li> <li>environmental category during operation according to IEC</li> </ul> </li>	1         screw-type terminals         Screw-type terminal         2x (0.5 0.75 mm²)         2x (1.0 1.5 mm²)         2x (0.5 1.5 mm²)         2x (1,0 1,5 mm²)         2x (18 14)         1 1.2 N·m         0.8 0.9 N·m         LED         green         900 1 800 mcd         -25 +70 °C         -40 +80 °C         3M6, 3S2, 3B2, 3K6 (with relative air humidity of 10 95%, no
number of NO contacts for auxiliary contacts         Connections/ Terminals         type of electrical connection <ul> <li>of modules and accessories</li> <li>type of connectable conductor cross-sections</li> <li>solid with core end processing</li> <li>solid without core end processing</li> <li>finely stranded with core end processing</li> <li>finely stranded without core end processing</li> <li>at AWG cables</li> </ul> <li>tightening torque of the screws in the bracket</li> <li>tightening torque with screw-type terminals</li> <li>Lamp</li> <li>type of light source</li> <li>color of the light source</li> <li>light intensity</li> <li>Ambient conditions         <ul> <li>ambient temperature</li> <li>during operation</li> <li>during storage</li> <li>environmental category during operation according to IEC 60721</li> </ul> </li>	1         screw-type terminals         Screw-type terminal         2x (0.5 0.75 mm²)         2x (1.0 1.5 mm²)         2x (0.5 1.5 mm²)         2x (1,0 1,5 mm²)         2x (18 14)         1 1.2 N·m         0.8 0.9 N·m         LED         green         900 1 800 mcd         -25 +70 °C         -40 +80 °C         3M6, 3S2, 3B2, 3K6 (with relative air humidity of 10 95%, no
number of NO contacts for auxiliary contacts         Connections/ Terminals         type of electrical connection <ul> <li>of modules and accessories</li> <li>type of connectable conductor cross-sections</li> <li>solid with core end processing</li> <li>solid without core end processing</li> <li>finely stranded with core end processing</li> <li>finely stranded without core end processing</li> <li>at AWG cables</li> </ul> <li>tightening torque of the screws in the bracket</li> <li>tightening torque with screw-type terminals</li> <li>Lamp</li> <li>type of light source</li> <li>color of the light source</li> <li>light intensity</li> <li>Ambient conditions         <ul> <li>aution operation</li> <li>during storage</li> <li>environmental category during operation according to IEC 60721</li> </ul> </li>	1 screw-type terminals Screw-type terminal 2x (0.5 0.75 mm <sup>2</sup> ) 2x (1.0 1.5 mm <sup>2</sup> ) 2x (1.0 1.5 mm <sup>2</sup> ) 2x (1,0 1,5 mm <sup>2</sup> ) 2x (18 14) 1 1.2 N·m 0.8 0.9 N·m LED green 900 1 800 mcd -25 +70 °C -40 +80 °C 3M6, 3S2, 3B2, 3K6 (with relative air humidity of 10 95%, no condensation in operation permitted for all devices behind front panel)
number of NO contacts for auxiliary contacts         Connections/ Terminals         type of electrical connection <ul> <li>of modules and accessories</li> <li>type of connectable conductor cross-sections</li> <li>solid with core end processing</li> <li>solid without core end processing</li> <li>finely stranded with core end processing</li> <li>finely stranded without core end processing</li> <li>at AWG cables</li> </ul> <li>tightening torque of the screws in the bracket</li> <li>tightening torque with screw-type terminals</li> <li>Lamp</li> <li>type of light source</li> <li>color of the light source</li> <li>light intensity</li> <li>Ambient conditions         <ul> <li>ambient temperature</li> <li>during operation</li> <li>during storage</li> <li>environmental category during operation according to IEC 60721</li> </ul> </li>	1         screw-type terminals         Screw-type terminal         2x (0.5 0.75 mm²)         2x (1.0 1.5 mm²)         2x (0.5 1.5 mm²)         2x (1,0 1,5 mm²)         2x (1,0 1,5 mm²)         2x (1.0 1,5 mm²)         900 1,800 mcd         -25 +70 °C         -40 +80 °C         3M6, 3S2, 3B2, 3K6 (with relative air humidity of 10 95%, no condensation in operation permitted for all devices behind

width	30 mm
shape of the installation opening	round
mounting diameter	22.3 mm
positive tolerance of installation diameter	0.4 mm
mounting height	11 mm
installation width	29.5 mm
installation depth	49.7 mm
Certificates/ approvals	
Eurthor information	

Further information

Information- and Downloadcenter (Catalogs, Brochures,...)

https://www.siemens.com/ic10

Industry Mall (Online ordering system)

https://mall.industry.siemens.com/mall/en/en/Catalog/product?mlfb=3SU1133-0AB40-1BA0-Z X90

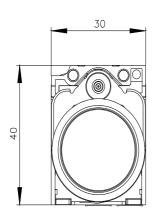
Cax online generator

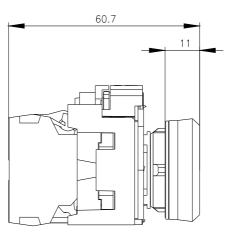
http://support.automation.siemens.com/WW/CAXorder/default.aspx?lang=en&mlfb=3SU1133-0AB40-1BA0-Z X90

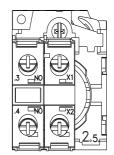
Service&Support (Manuals, Certificates, Characteristics, FAQs,...)

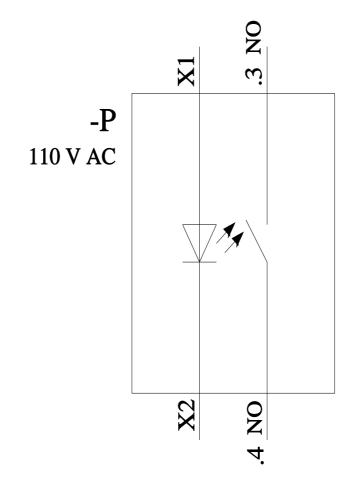
https://support.industry.siemens.com/cs/ww/en/ps/3SU1133-0AB40-1BA0-Z X90

Image database (product images, 2D dimension drawings, 3D models, device circuit diagrams, EPLAN macros, ...) http://www.automation.siemens.com/bilddb/cax\_de.aspx?mlfb=3SU1133-0AB40-1BA0-Z X90&lang=en









last modified:

1/26/2022 🖸