


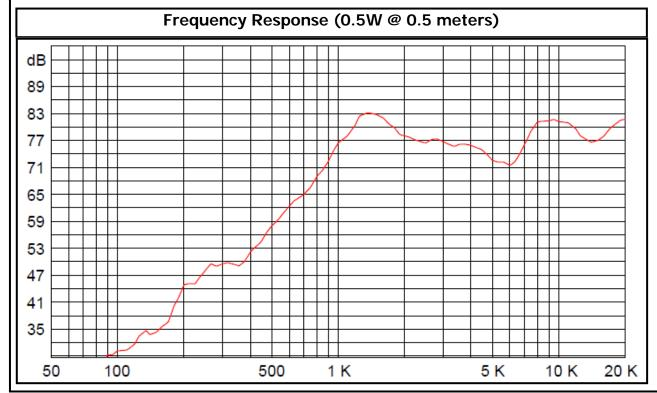
ASE02008MR-LW150-R 20mm Enclosed Speaker



3541 Stop Eight Road • Dayton, Ohio 45414

Product Overview

- 20mm square speaker with 150mm lead wires for instant integration
- 0.5W continuous, 0.7W maximum power handling and 8Ω impedance
- Rugged ABS enclosure designed for optimum sound





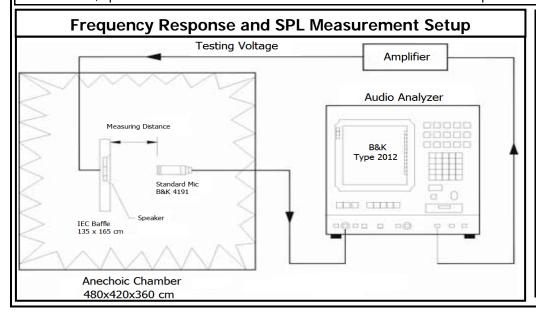






Mechanical and Environment Testing				
Test Description Test Condition				
High Temperature	60°C ±2°C with random humidity for 96 hours			
Low Temperature	-25°C ±2°C with random humidity for 96 hours			
Humidity	40°C with 90% to 95% relative humidity for 96 hours			
Vibration	1.5 mm movement modulated at 10 to 55 Hz for 2 hours			
Drop Test	75 cm free fall onto concrete floor, 10 cycles			
Temperature Cycle Test	-25°C to 60°C, 4 cycles (refer to Temperature Cycle Test Graph)			
After tests, speaker shall rest for 1 hours. SPL shall not deviate ±4 dB from pre-test measurement.				

Temperature Cycle Test Graph		
Room Temperature +60°C +25°C / 1 Hour \ 10 Sec. / 10 Sec.		
Start 1 Hour Return to Start 1 Hour Total 4 Cycles -25°C		



Specification	ASE2008MR-R	
Fo (Hz)	1400	
Frequency Range	800~20 000	

Speaker Parameters

SPECIFICATIONS PARAMETERS VALUES UNITS RATED INPUT POWER 0.5 W W MAX INPUT POWER 0.7 **IMPEDANCE** 8 ± 15% OHM OUTPUT SPL @ 0.5W/0.5M 79 ± 3 dBA (AT 1.4, 1.6, 2.0, 2.5 kHz) **DISTORTION (MAX.)** 5% RESONANT FREQUENCY 1400 ± 20% Hz 800 ~ 20,000 FREQUENCY RANGE Hz HOUSING MATERIAL ABS CONE MATERIAL MYLAR MAGNET MATERIAL RARE EARTH OPERATING TEMPERATURE -25 ~ +60 °C WEIGHT 26 grams

NOTES:

1. ALL DIMENSIONS ARE IN MILLIMETERS.

3. THIS PART IS RoHS 2011/65/EU COMPLIANT.

WITHOUT NOTICE.

2. SPECIFICATIONS SUBJECT TO CHANGE OR WITHDRAWL

THIS DOCUMENT CONTAINS DATA PROPRIETARY TO PROJECTS UNLIMITED, INC. ANY USE OR REPRODUCTION, IN ANY FORM, WITHOUT PRIOR WRITTEN PERMISSION OF PROJECTS UNLIMITED, INC. IS PROHIBITED.

©2003, Projects Unlimited Inc.

REVISION HISTORY					
_TR	DESCRIPTION	DATE	APPROVED		
	RELEASED FROM ENGINEERING	1/23/2014			

Checked by

M.L.

Date

1/6/2014

Approved by

B.R.

Speaker

ASE02008MR-LW150-R

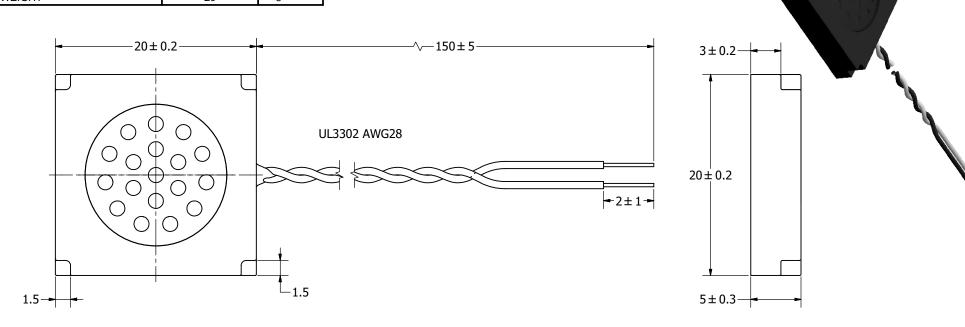
Date

1/6/2014

Drawn Date

1/6/2014

1/1



UNLESS OTHERWISE

DIMENSIONS ARE IN

MILLIMETERS,

TOLERANCES ARE ±0.5 AND ANGLES ARE ±3°.

ASE02008MR-LW150-R.idw

Designed by

J.D.

SIZE

Date

1/6/2014