

Series AMEQR50N-Z up to 1000mA | AC-DC LED driver



Models

FEATURES:

• Universal Input: 90~305 VAC

- High Efficiency: Up to 88%
- Active Power Factor Correction
- Short Circuit / Open Circuit Protection
- IP65/67 Design for outdoor application
- Long Life, High reliability
- Ultra-low ripple without flickering
- 5-year limited warranty





Single output						
	Model	Max Output Power (W)	Output Voltage Range (V)	Output Current (mA)	Input Voltage (VAC/Hz)	Efficiency (%)
	AMEOR50N-501007	50	36-50	1000	90-305/47-63	88.0

NOTE: All specifications in this datasheet are measured at an ambient temperature of 25°C, humidity <75%, nominal input voltage and at rated output load unless otherwise specified.

Input Specifications

Parameters	Conditions	Typical	Maximum	Units	
Input Current	90 VAC, full load		0.80	Arms	
Inrush current <2ms	115 VAC, cold start		40	۸	
	230 VAC, cold start		60	Α	
Leakage current			0.75	mA	
Input dissipation	No Load		1.5	W	
	Output Short		4.5	W	
Power Factor	115 VAC, full load		0.98		
Power Factor	230 VAC, full load	0.95			
Input Fuse		2.0A / 300V			
Start up Time	115 VAC, full load		1.5	Sec.	
Start-up Time	230 VAC, full load		1.0	Sec.	

Output Specifications

Parameters	Conditions	Typical	Maximum	Units
Current accuracy		±5		%
Line regulation	LL to HL	±3		%
Load regulation	Full Output Voltage Range	±5		%
Ripple & Noise			200	mV p-p
Output Current Ripple	Full load		50	mA
Current Overshoot	LL to HL, full load at cold start, % of rated output current		15	%
Hold-up time (min)			0.5	ms
Current adjustment range		NA	NA	%
Minimum Load Voltage	See Models Table Above			

Isolation Specifications

Parameters	Conditions	Typical	Rated	Units
	I/P – O/P		3750	VAC
Tested I/O voltage	I/P – FG		2000	VAC
-	O/P – FG		500	VAC
Isolation Resistance	500Vdc	>100		$M\Omega$
Isolation Capacitance			3000	pF

General Specifications

Parameters	Conditions	Typical	Maximum	Units
Switching frequency			150	KHz
Over voltage protection			63	V
Short circuit protection	Continuous, Hiccup Mode			



Series AMEQR50N-Z up to 1000mA | AC-DC LED driver

Short circuit restart	Auto Recovery				
Open circuit protection	Continuous, Hiccup Mode				
Operating temperature	Without Derating -40 to +60			°C	
Maximum case temperature	90			°C	
Storage temperature	-40 to +85			°C	
Temperature coefficient			0.03	%/°C	
Cooling	Free Air Convection				
Humidity			90	% RH	
Case material Metal (Aluminum)					
IP Rating	IP67				
Weight	750 g				
Dimensions (L X W+ X H)	4.88 X 3.57 X 1.75 inches 124.0 X 90.6 X 44.5 mm				
MTBF	> 400,000 hrs (MIL-HDBK-217F at +25°C)				

Safety Specifications

Parameters		
	Electromagnetic Interference	EN55015 / FCC Part 15, Class B
	Harmonic Current Emissions	EN61000-3-2, Class B
	Voltage fluctuations and flicker	EN61000-3-3
	Electrostatic Discharge Immunity	EN61000-4-2, 8kV Air, 4kV Contact, Level 3, Criteria A
	RF, Electromagnetic Field Immunity	EN61000-4-3, Test-RS Level 3, Criteria A
Standards	Electrical Fast Transient / Burst Immunity	EN61000-4-4, Burst EFT Level 3, Criteria A
Stanuarus	Surge Immunity	EN61000-4-5, Line to Neutral 4kV, Neutral to FG 6kV
	RF, Conducted Disturbance Immunity	EN61000-4-6. Test-CS Level 3, Criteria A
	Power frequency Magnetic Field Immunity	EN61000-4-8, Test 3A/m, Criteria A
	Voltage dips, Short Interruptions Immunity	EN61000-4-11, Criteria B
	Electromagnetic Immunity Requirements Applies to Lighting Equipment	EN61547

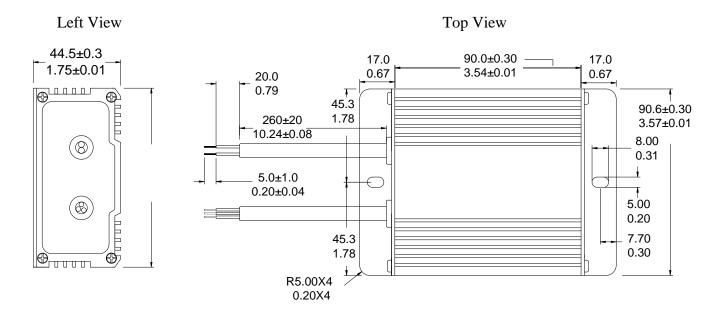
Pin Definition

Wire	Pin
Blue	AC N
Brown	AC L
Yellow/Green	FG
Red	+V Output
Black	-V Output

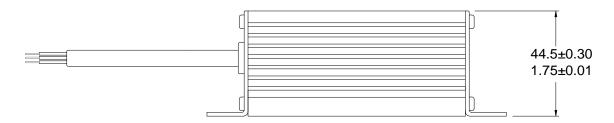
Input Wire specifications: H05RN-F 0.75mm² Output Wire specifications: H05RN-F 1.0mm²



Dimensions





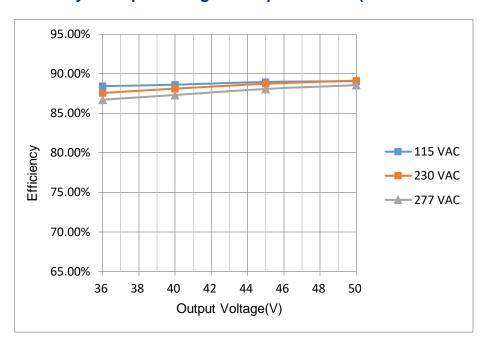


Application circuit

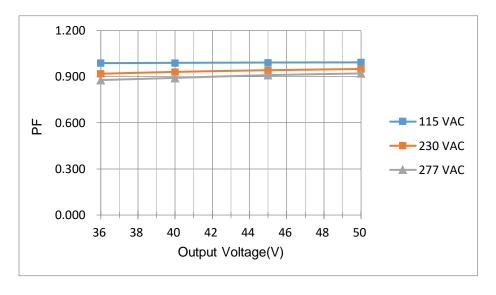




Efficiency Vs. Input Voltage & Output Current (Constant current load)



PF Vs. Input Voltage & Output Current (Constant current load)



NOTE: 1. Datasheets are updated as needed and as such, specifications are subject to change without notice. Once printed or downloaded, datasheets are no longer controlled by Aimtec; refer to www.aimtec.com for the most current product specifications. 2. Product labels shown, including safety agency certifications on labels, may vary based on the date manufactured. 3. Mechanical drawings and specifications are for reference only. 4. All specifications are measured at an ambient temperature of 25°C, humidity<75%, nominal input voltage and at rated output load unless otherwise specified. 5. Aimtec may not have conducted destructive testing or chemical analysis on all internal components and chemicals at the time of publishing this document. CAS numbers and other limited information are considered proprietary and may not be available for release. 6. This product is not designed for use in critical life support systems, equipment used in hazardous environments, nuclear control systems or other such applications which necessitate specific safety and regulatory standards other the ones listed in this datasheet. 7. Warranty is in accordance with Aimtec's standard Terms of Sale available at www.aimtec.com.