

#### **40V SURFACE-MOUNT SCHOTTKY BARRIER DIODE**

## **Product Summary**

V <sub>R</sub> (V)	IF (A)	V <sub>F</sub> Max @ 400mA (V)	IR Max @ 30V (μΑ)
40	0.52	0.5	10

#### Description

This compact SOD323 packaged Schottky diode offers users an excellent performance combination comprising high-current operation, extremely low leakage and low-forward voltage, ensuring suitability for applications requiring efficient operation at higher temperatures (above +85°C) see Operational Efficiency Chart on page 3.

# **Applications**

- DC–DC converters
- Mobile telecoms
- · Charging circuits
- Motor controls

## **Features and Benefits**

- Low Equivalent On-Resistance
- Extremely Low Leakage (10μA @30V)
- High-Current Capability (I<sub>F</sub> = 0.52A)
- Low V<sub>F</sub>, Fast Switching Schottky
- ZLLS400 Complements Low Temperature Equivalent ZHCS400
- Package Thermally Rated to +150°C
- Totally Lead-Free & Fully RoHS Compliant (Notes 1 & 2)
- Halogen and Antimony Free. "Green" Device (Note 3)
- An Automotive Compliant part is available under a separate datasheet (ZLLS400Q)

#### **Mechanical Data**

- Package: SOD323
- Package Material: UL Flammability Classification Rating 94V-0
- Moisture Sensitivity: Level 1 per J-STD-020
- Terminals: Finish Matte Tin Annealed over Alloy 42 Leadframe.
   Solderable per MIL-STD-202, Method 208 (§3)
- Weight: 0.004 grams (Approximate)

#### **SOD323**



Top View

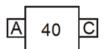
#### Ordering Information (Note 4)

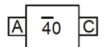
Part Number	Package	Packing		
Part Number	Раскаде	Qty.	Carrier	
ZLLS400TA	SOD323	3,000	Tape & Reel	
ZLLS400TC	SOD323	10,000	Tape & Reel	

Notes:

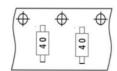
- 1. No purposely added lead. Fully EU Directive 2002/95/EC (RoHS), 2011/65/EU (RoHS 2) & 2015/863/EU (RoHS 3) compliant.
- 2. See https://www.diodes.com/quality/lead-free/ for more information about Diodes Incorporated's definitions of Halogen- and Antimony-free, "Green" and Lead-free.
- 3. Halogen- and Antimony-free "Green" products are defined as those which contain <900ppm bromine, <900ppm chlorine (<1500ppm total Br + Cl) and <1000ppm antimony compounds.
- 4. For packaging details, go to our website at https://www.diodes.com/design/support/packaging/diodes-packaging/

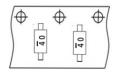
# **Marking Information**





 $40 \& \overline{40}$  = Product Type Marking Code







## **Maximum Ratings** (@T<sub>A</sub> = +25°C, unless otherwise specified.)

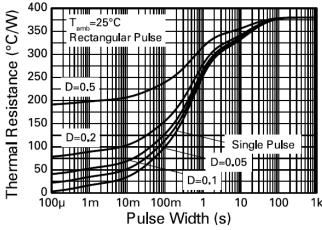
Characteristic		Symbol	Value	Unit
Continuous Reverse Voltage		VR	40	V
Continuous Forward Current		lF	0.52	Α
Peak Repetitive Forward Current Rectangular Pulse Duty Cycle		Ігрк	0.85	Α
Non Repetitive Forward Current	t ≤ 100µs	1	12	Α
Non Repetitive Forward Current	t ≤ 10ms	IFSM	2.5	Α

## **Thermal Characteristics**

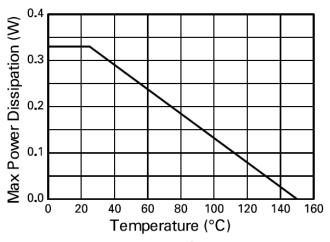
Characteristic	Symbol	Value	Unit	
Power Dissipation (Note 5) Power Dissipation (Note 6)		PD	260 370	mW
Thermal Resistance, Junction to Ambient (Note 5) (Note 6)		Reja	480 330	°C/W
Junction Temperature		TJ	+150	°C
Storage Temperature Range		Tstg	-55 to +150	°C

Notes:

<sup>6.</sup> For a device surface mounted on 1inch sq. copper pad, 2oz. in still air conditions.



**Transient Thermal Impedance** 



**Derating Curve** 

<sup>5.</sup> For a device surface mounted on 1\*MRP FR-4 PC board, 2oz. in still air conditions.

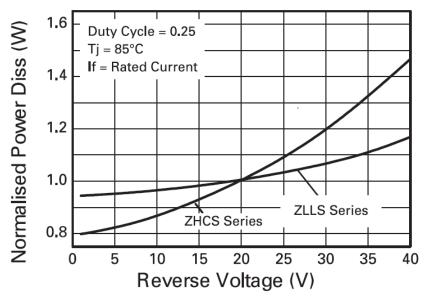


#### Electrical Characteristics (@TA = +25°C, unless otherwise specified.)

Characteristic	Symbol	Min	Тур	Max	Unit	Test Condition
Reverse Breakdown Voltage	V <sub>(BR)R</sub>	40	60	_	V	$I_R = 200\mu A$
		_	305	360		$I_F = 50mA$
		_	335	390	mV	IF = 100mA
		_	395	450		$I_F = 250 \text{mA}$
Forward Valtage (Note 7)	VF	_	445	500		I <sub>F</sub> = 400mA
Forward Voltage (Note 7)		_	550	630		I <sub>F</sub> = 750mA
		_	620	710		I <sub>F</sub> = 1A
		_	710	800		I <sub>F</sub> = 1.5A
		_	405	_		I <sub>F</sub> = 400mA, T <sub>A</sub> = +100°C
Dayleras Current	1-	_	6	10	μΑ	V <sub>R</sub> = 30V
Reverse Current	IR	_	370	_		$V_R = 30V, T_A = +85^{\circ}C$
Diode Capacitance	C <sub>D</sub>	_	15	_	pF	$f = 1MHz, V_R = 30V$
Reverse Recovery Time	t <sub>RR</sub>	_	3	_	ns	Switched from I <sub>F</sub> = 500mA to
Reverse Recovery Charge	Q <sub>RR</sub>	_	210	_	рС	$V_R = 5.5V$ Measured @ $I_R = 50$ mA, di/dt = $50$ mA/ns $I_R = 50$ mA = $10$ $I_R = 10$

Note:

# **Operational Efficiency Chart**

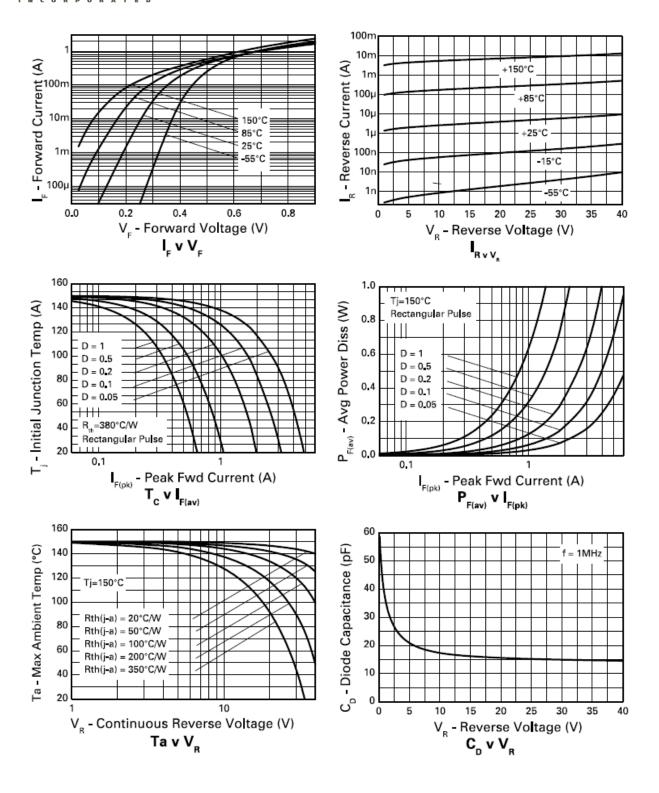


# **Operational Efficiency Example**

The operational efficiency chart indicates the beneficial use of the ZLLS series diodes in applications requiring higher voltage and higher temperature operation. Circuits requiring low-voltage low-temperature operation will benefit from using Zetex low V<sub>F</sub> ZHCS series diodes.

<sup>7.</sup> Measured under pulsed conditions. Pulse width = 300 $\mu$ s. Duty cycle  $\leq$  2%.



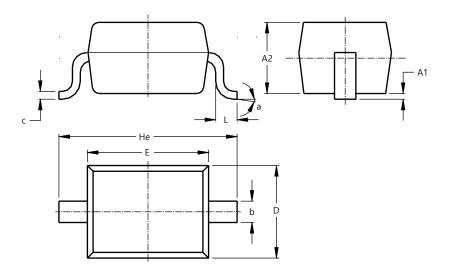




# **Package Outline Dimensions**

Please see http://www.diodes.com/package-outlines.html for the latest version.

#### **SOD323**

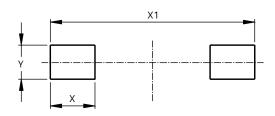


SOD323				
Dim	Min	Max	Тур	
A1		0.10	0.05	
A2	1.00	1.10	1.05	
b	0.25	0.35	0.30	
С	0.10	0.15	0.11	
D	1.20	1.40	1.30	
Е	1.60	1.80	1.70	
He	2.30	2.70	2.50	
١	0.20	0.40	0.30	
а	00	8°		
All Dimensions in mm				

# **Suggested Pad Layout**

Please see http://www.diodes.com/package-outlines.html for the latest version.

#### **SOD323**



Dimensions	Value (in mm)			
Х	0.590			
X1	2.700			
Υ	0.450			



#### **IMPORTANT NOTICE**

- 1. DIODES INCORPORATED (Diodes) AND ITS SUBSIDIARIES MAKE NO WARRANTY OF ANY KIND, EXPRESS OR IMPLIED, WITH REGARDS TO ANY INFORMATION CONTAINED IN THIS DOCUMENT, INCLUDING, BUT NOT LIMITED TO, THE IMPLIED WARRANTIES OF MERCHANTABILITY, FITNESS FOR A PARTICULAR PURPOSE OR NON-INFRINGEMENT OF THIRD PARTY INTELLECTUAL PROPERTY RIGHTS (AND THEIR EQUIVALENTS UNDER THE LAWS OF ANY JURISDICTION).
- 2. The Information contained herein is for informational purpose only and is provided only to illustrate the operation of Diodes' products described herein and application examples. Diodes does not assume any liability arising out of the application or use of this document or any product described herein. This document is intended for skilled and technically trained engineering customers and users who design with Diodes' products. Diodes' products may be used to facilitate safety-related applications; however, in all instances customers and users are responsible for (a) selecting the appropriate Diodes products for their applications, (b) evaluating the suitability of Diodes' products for their intended applications, (c) ensuring their applications, which incorporate Diodes' products, comply the applicable legal and regulatory requirements as well as safety and functional-safety related standards, and (d) ensuring they design with appropriate safeguards (including testing, validation, quality control techniques, redundancy, malfunction prevention, and appropriate treatment for aging degradation) to minimize the risks associated with their applications.
- 3. Diodes assumes no liability for any application-related information, support, assistance or feedback that may be provided by Diodes from time to time. Any customer or user of this document or products described herein will assume all risks and liabilities associated with such use, and will hold Diodes and all companies whose products are represented herein or on Diodes' websites, harmless against all damages and liabilities.
- 4. Products described herein may be covered by one or more United States, international or foreign patents and pending patent applications. Product names and markings noted herein may also be covered by one or more United States, international or foreign trademarks and trademark applications. Diodes does not convey any license under any of its intellectual property rights or the rights of any third parties (including third parties whose products and services may be described in this document or on Diodes' website) under this document.
- 5. Diodes' products are provided subject to Diodes' Standard Terms and Conditions of Sale (https://www.diodes.com/about/company/terms-and-conditions/terms-and-conditions-of-sales/) or other applicable terms. This document does not alter or expand the applicable warranties provided by Diodes. Diodes does not warrant or accept any liability whatsoever in respect of any products purchased through unauthorized sales channel.
- 6. Diodes' products and technology may not be used for or incorporated into any products or systems whose manufacture, use or sale is prohibited under any applicable laws and regulations. Should customers or users use Diodes' products in contravention of any applicable laws or regulations, or for any unintended or unauthorized application, customers and users will (a) be solely responsible for any damages, losses or penalties arising in connection therewith or as a result thereof, and (b) indemnify and hold Diodes and its representatives and agents harmless against any and all claims, damages, expenses, and attorney fees arising out of, directly or indirectly, any claim relating to any noncompliance with the applicable laws and regulations, as well as any unintended or unauthorized application.
- 7. While efforts have been made to ensure the information contained in this document is accurate, complete and current, it may contain technical inaccuracies, omissions and typographical errors. Diodes does not warrant that information contained in this document is error-free and Diodes is under no obligation to update or otherwise correct this information. Notwithstanding the foregoing, Diodes reserves the right to make modifications, enhancements, improvements, corrections or other changes without further notice to this document and any product described herein. This document is written in English but may be translated into multiple languages for reference. Only the English version of this document is the final and determinative format released by Diodes.
- 8. Any unauthorized copying, modification, distribution, transmission, display or other use of this document (or any portion hereof) is prohibited. Diodes assumes no responsibility for any losses incurred by the customers or users or any third parties arising from any such unauthorized use.
- 9. This Notice may be periodically updated with the most recent version available at <a href="https://www.diodes.com/about/company/terms-and-conditions/important-notice">https://www.diodes.com/about/company/terms-and-conditions/important-notice</a>

The Diodes logo is a registered trademark of Diodes Incorporated in the United States and other countries. All other trademarks are the property of their respective owners.

© 2023 Diodes Incorporated. All Rights Reserved.

www.diodes.com