

# XSG.00.250.NTN

# SUMMARY

#### # Wires

Coax

Series	
Termination type	
IP rating	
AWG wire size	
Cable Ø	
Status	

00 Female print PCB 50 0.00 - 0.00 0.00 - 0.00 mm Active

1




Image is for illustrative purpose only

### Download

Request a quote PCB Eagle Pattern PCB Altium Pattern PCB KiCad Pattern Catalog

# **TECHNICAL DETAILS**

#### **Mechanics**

Shell Style/Model	XSG*: Elbow receptacle, two nuts, threaded shell, for printed circuit, coaxial.
Keying	Circular, female
Housing Material	Brass (nickel plated [SAE AMS QQ N 290]) shell, collet nut, latch sleeve and mid pieces
Weight	5.42 g

#### Performance

Configuration	00.250 : 1 Coax (50 Ohm)
Insulator	T: PTFE
Rated Current	4 Amps

#### **Specifications**

Contact Type: Coaxial 50 Ohm (Printed Circuit Board) Contact Dia.: 0.7 mm (0.028in) Test voltage: 2.1 kV (rms) R (max): 6.1 mOhm Vtest: 2100 V (AC), 3000 V (DC)

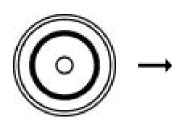
Impedance: 50 Ohm VSWR: 1.09 + 0.11 \* f/GHz

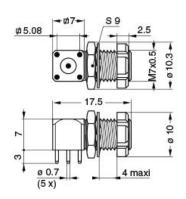
LEMO products and services are provided "as is". LEMO makes no warranties or representations with regard to LEMO product & services or use of them, express, implied or statutory, including for accuracy, completeness, or security. The user is fully responsible for his products and applications using LEMO components.

#### Others

Endurance (Shell): 5000 mating cycles F ret (min): 100 N Salt Spray Corrosion: >144 hr

### DRAWINGS







#### Dimensions

	А	L	e
mm.	10	17.5	M7x0.5
in.	0,39	0,69	

### **RECOMMENDED BY LEMO**

Tools

LEMO products and services are provided "as is". LEMO makes no warranties or representations with regard to LEMO product & services or use of them, express, implied or statutory, including for accuracy, completeness, or security. The user is fully responsible for his products and applications using LEMO components.