


Vishay General Semiconductor

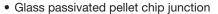
High Voltage Ultrafast Rectifier



PRIMARY CHARACTERISTICS					
I _{F(AV)} 5.0 A					
V _{RRM}	500 V, 600 V				
I _{FSM} 65 A					
t _{rr}	25 ns				
V _F at I _F	1.5 V				
T _J max.	150 °C				
Package	TO-220AC				
Diode variation	Single die				

FEATURES

Power pack



- · Ultrafast recovery time
- Soft recovery characteristics
- · Low switching losses, high efficiency
- · High forward surge capability
- Solder dip 275 °C max., 10 s per JESD 22-B106
- Material categorization: for definitions of compliance please see www.vishav.com/doc?99912

TYPICAL APPLICATIONS

For use in high voltage and high frequency power factor corrector, freewheeling diodes, and secondary DC/DC rectification application.

MECHANICAL DATA

Case: TO-220AC

Molding compound meets UL 94V-0 flammability rating

Base P/N-E3 - RoHS-compliant, commercial grade

Terminals: matte tin plated leads, solderable per

J-STD-002 and JESD 22-B102

E3 suffix meets JESD 201 class 1A whisker test

Polarity: as marked

Mounting Torque: 10 in-lbs max.

MAXIMUM RATINGS (T _C = 25 °C unless otherwise noted)				
PARAMETER		UGE5HT UGE5JT		UNIT
Max. repetitive peak reverse voltage	V_{RRM}	500	600	V
Max. working reverse voltage	V_{RWM}	400	480	V
Max. RMS voltage		350	420	V
Max. DC blocking voltage		500	600	V
Max. average forward rectified current	I _{F(AV)}	5.0		Α
Peak forward surge current 8.3 ms single half sine-wave superimposed on rated load	I _{FSM}	65		А
Operating junction and storage temperature range	T _J , T _{STG}	-55 to +150		°C



Vishay General Semiconductor

ELECTRICAL CHARACTERISTICS (T _C = 25 °C unless otherwise noted)						
PARAMETER	TEST CONDITIONS SYMBOL UGE5HT UGE5JT		UGE5JT	UNIT		
Max. instantaneous forward voltage	I _F = 5 A	T _J = 25 °C	V _F	1.75		- V
	IF = 3 A	T _J = 125 °C		1.50		
Max. DC reverse current at V _{RWM}		T _J = 25 °C		30		μΑ
		T _J = 100 °C	I _R	800		
		T _J = 125 °C		4.0		mA
Max. reverse recovery time	I _F = 0.5 A, I _R = 1.0 A, I _{rr} = 0.25 A		t _{rr}	25		- ns
	$I_F = 1.0 \text{ A}, \text{ dI/dt} = 50 \text{ A/}\mu\text{s}, \\ V_R = 30 \text{ V}, I_{rr} = 0.1 I_{RM}$			5	50	
Typical softness factor (t _b /t _a)		$I_F = 5.0 \text{ A}, \text{ dI/dt} = 240 \text{ A/}\mu\text{s}, \\ V_R = 400 \text{ V}, I_{rr} = 0.1 I_{RM}$		0.9		-
Max. reverse recovery current	$I_F = 5.0 \text{ A}, \text{ dI/dt} = 40 \text{ A/}\mu\text{s}, \\ V_R = 400 \text{ V}, T_C = 125 ^{\circ}\text{C}$		I _{RM}	3.0		A
	$I_F = 5.0 \text{ A}, \text{ dI/dt} = 240 \text{ A/}\mu\text{s}, \\ V_R = 400 \text{ V}, T_C = 125 ^{\circ}\text{C}$			9.	9.0	
Peak forward recovery time	$I_F = 5.0 \text{ A}, \text{ dI/dt} = 64 \text{ A/}\mu\text{s}, V_F = 1.1 V_F \text{ max}.$		t _{rr}	50	00	ns

THERMAL CHARACTERISTICS (T _C = 25 °C unless otherwise noted)					
PARAMETER	SYMBOL	UGE5HT	UGE5JT	UNIT	
Typical thermal resistance from junction to case	R ₀ JC (1)	3.0		°C/W	

Notes

⁽¹⁾ Pulse test: 300 µs pulse width, 1 % duty cycle

ORDERING INFORMATION (Example)							
PACKAGE	KAGE PREFERRED P/N UNIT WEIGH		PACKAGE CODE	BASE QUANTITY	DELIVERY MODE		
TO-220AC	UGE5JT-E3/45	1.80	45	50/tube	Tube		

RATINGS AND CHARACTERISTICS CURVES (T_A = 25 °C unless otherwise noted)

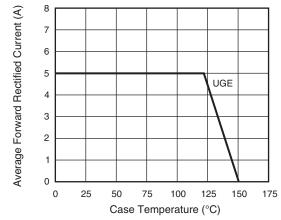


Fig. 1 - Forward Current Derating Curve

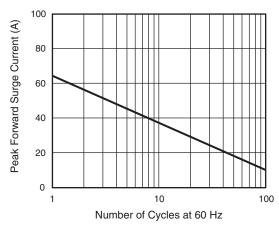
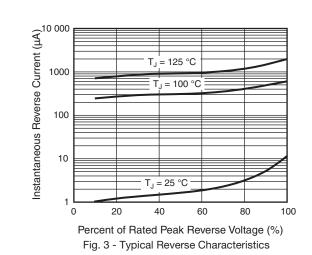
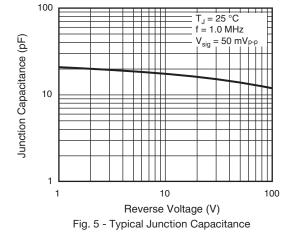


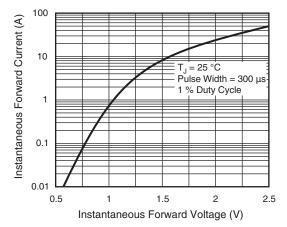
Fig. 2 - Max. Non-Repetitive Peak Forward Surge Current



Vishay General Semiconductor







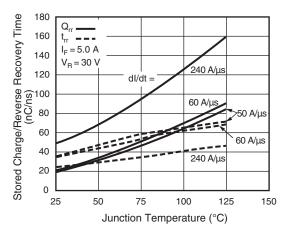
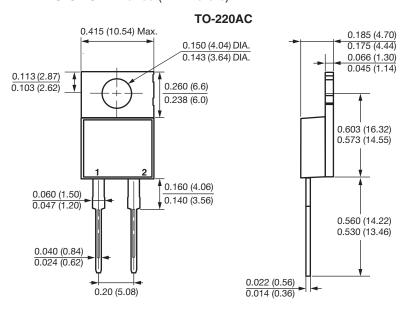


Fig. 4 - Typical Instantaneous Forward Characteristics

Fig. 6 - Reverse Switching Characteristics

PACKAGE OUTLINE DIMENSIONS in inches (millimeters)





Legal Disclaimer Notice

Vishay

Disclaimer

ALL PRODUCT, PRODUCT SPECIFICATIONS AND DATA ARE SUBJECT TO CHANGE WITHOUT NOTICE TO IMPROVE RELIABILITY, FUNCTION OR DESIGN OR OTHERWISE.

Vishay Intertechnology, Inc., its affiliates, agents, and employees, and all persons acting on its or their behalf (collectively, "Vishay"), disclaim any and all liability for any errors, inaccuracies or incompleteness contained in any datasheet or in any other disclosure relating to any product.

Vishay makes no warranty, representation or guarantee regarding the suitability of the products for any particular purpose or the continuing production of any product. To the maximum extent permitted by applicable law, Vishay disclaims (i) any and all liability arising out of the application or use of any product, (ii) any and all liability, including without limitation special, consequential or incidental damages, and (iii) any and all implied warranties, including warranties of fitness for particular purpose, non-infringement and merchantability.

Statements regarding the suitability of products for certain types of applications are based on Vishay's knowledge of typical requirements that are often placed on Vishay products in generic applications. Such statements are not binding statements about the suitability of products for a particular application. It is the customer's responsibility to validate that a particular product with the properties described in the product specification is suitable for use in a particular application. Parameters provided in datasheets and / or specifications may vary in different applications and performance may vary over time. All operating parameters, including typical parameters, must be validated for each customer application by the customer's technical experts. Product specifications do not expand or otherwise modify Vishay's terms and conditions of purchase, including but not limited to the warranty expressed therein.

Except as expressly indicated in writing, Vishay products are not designed for use in medical, life-saving, or life-sustaining applications or for any other application in which the failure of the Vishay product could result in personal injury or death. Customers using or selling Vishay products not expressly indicated for use in such applications do so at their own risk. Please contact authorized Vishay personnel to obtain written terms and conditions regarding products designed for such applications.

No license, express or implied, by estoppel or otherwise, to any intellectual property rights is granted by this document or by any conduct of Vishay. Product names and markings noted herein may be trademarks of their respective owners.