

SPECIFICATION FOR APPROVAL

Customer :	
Description : DC FAN	
Customer Part No.NA	REV. :
Delta Model No. : THD2348MU-00	REV.: 00
Sample Issue No. :	
Sample Issue Date : OCT.23.20209	

PLEASE SEND ONE COPY OF THIS SPECIFICAITON BACK AFTER YOU SIGNED APPROVAL FOR PRODUCTION PRE-ARRANGMENT.

APPROVED BY:

DATE :

DELTA ELECTRONICS, INC. TAOYUAN PLANT 252, SHANGYING ROAD, GUISHAN INDUSTRIAL ZONE, TAOYUAN CITY 33341, TAIWAN TEL:886-(0)3-3591968 FAX:886-(0)3-3591991

*** SAMPLE HISTORY***

CUSTOMER:

CUSTOMER P/N:

DELTA MODEL: THD2348MU-00

REV.	REV. DESCRIPTION		C	CHECKED		APPROVED	ISSUE
NEV.	DESCRIPTION	DRAWN	ME	EE	CE	AFFRUVED	DATE
00	ISSUE SPEC	周子斌 DAVID.CHOU 10/23'20	周子斌 DAVID.CHOU 10/23'20	張家豪 JAIHO.CHANG 10/23'20		李健銘 JASON.LEE 謝清森 SEN.HSIEH 10/23'20	10/23'20

DELTA ELECTRONICS, INC. 252, SHANGYING ROAD, GUISHAN INDUSTRIAL ZONE, TEL : 886-(0)3-3591968 TAOYUAN CITY 33341, TAIWAN

FAX: 886-(0)3-3591991

STATEMENT OF DEVIATION

■ NONE

□ DESCRIPTION:

DELTA ELECTRONICS, INC. 252, SHANGYING ROAD, GUISHAN INDUSTRIAL ZONE, TAOYUAN CITY 33341, TAIWAN

TEL : 886-(0)3-3591968 FAX : 886-(0)3-3591991

Specification For Approval

Customer :				
Description : DC FAN				
Customer P/N :		rev. :		
Delta model no. :	THD2348MU-00	Delta Safety Model No.:	THD2348MU-00	
Sample revision. :	00	Issue no.:		
Sample issue date :	OCT.23.2020	Quantity :		

1. SCOPE:

THIS SPECIFICATION DEFINES THE ELECTRICAL AND MECHANICAL CHARACTERISTICS OF THE DC BRUSHLESS AXIAL FLOW FAN.

2. CHARACTERS:

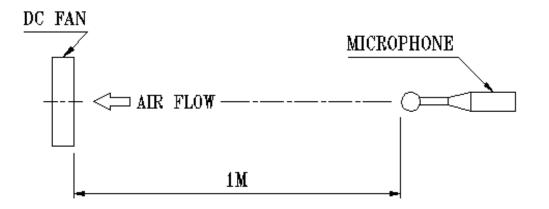
ITEM	DESCRIPTION	
RATED VOLTAGE	48.0 VDC	
OPERATION VOLTAGE	36.0-60.0 VDC	
INPUT CURRENT(AVG.)	3.75 (4.79 MAX.) A (SAFETY CURRENT ON LABEL : 5.88A)	
INPUT POWER(AVG.)	180.0 (230.00 MAX.) W	
SPEED	5000 +10% RPM	
MAX. AIR FLOW (AT ZERO STATIC PRESSURE)	25.909 (MIN. 23.319) M3 /MIN. 915.00 (MIN. 823.5) CFM	
MAX. AIR PRESSURE (AT ZERO AIRFLOW)	58.20 (MIN. 47.142) mmH2O 2.291(MIN. 1.856) inchH2O	
ACOUSTICAL NOISE (AVG.)	70.0 (MAX. 74.0) dB-A	
INSULATION TYPE	UL: CLASS A	
INSULATION STRENGTH	10 MEG OHM MIN. AT 500 VDC (BETWEEN FRAME AND (+) TERMINAL)	
DIELECTRIC STRENGTH	5 mA MAX. AT 500 VAC 50/60 Hz ONE MINUTE, (BETWEEN FRAME AND (+) TERMINAL)	

DELTA MODEL: THD2348MU-00

LIFE EXPECTANCE (L10) AT LABEL VOLTAGE	70,000 HOURS CONTINOUS OPERATION AT 40 °C WITH 15 ~ 65 %RH.
ROTATION	CLOCKWISE VIEW FROM NAME PLATE SIDE
LOCKED CURRENT SHUT DOWN	THE CURRENT WILL SHUT DOWN WHEN ROTOR LOCKED AND FIXED.

NOTES:

- 1. ALL READINGS ARE MEASURED AFTER STABLY WARMING UP THROUGH 10 MINUTES.
- 2. STANDARD AIR PROPERTY IS AIR AT (Td) 25°C TEMPERATURE, (RH) 65% RELATIVE HUMIDITY , AND (Pb) 760 mmHg BAROMETRIC PRESSURE.
- 3. THE VALUES WRITTEN IN PARENS , (), ARE LIMITED SPEC.
- 4. ACOUSTICAL NOISE MEASURING CONDITION:



NOISE IS MEASURED AT RATED VOLTAGE IN FREE AIR IN ANECHOIC CHAMBER WITH B & K SOUND LEVEL METER WITH MICROPHONE AT A DISTANCE OF ONE METER FROM THE FAN INTAKE.

PAGE 2

DELTA MODEL: THD2348MU-00-5

3.MECHANICAL:

3-1. DIMENSIONS	SEE DIMENSIONS DRAWING
3-2. FRAME	ALUMINUM
3-3. IMPELLER PLASTIC BLACK UL: 94	/-0(SECONDARY MATERIALS NOT ALLOWED)
3-4. BEARING SYSTEM	TWO BALL BEARINGS
3-5. WEIGHT	1600 GRAM
3-6. ROTOR WEIGHT	530 GRAMS
3-7. SALT FOG TEST COMPLY	GR487
3-8. INGRESS PROTECTION RATING	IP55

4. ENVIRONMENTAL:

4-1. OPERATING TEMPERATURE	25 TO +70 DEGREE C
4-2. STORAGE TEMPERATURE	40 TO +75 DEGREE C
4-3. OPERATING HUMIDITY	5 TO 90 % RH
4-3-1. OPERATING HUMIDITY AT 40 °C	5 TO 95 % RH
4-4. STORAGE HUMIDITY	5 TO 95 % RH

5. PROTECTION:

- 5-1. LOCKED ROTOR PROTECTION IMPEDANCE OF MOTOR WINDING PROTECTS MOTOR FROM FIRE IN 96 HOURS OF LOCKED ROTOR CONDITION AT THE RATED VOLTAGE.
- 5-2. POLARITY PROTECTION BE CAPABLE OF WITHSTANDING IF REVERSE CONNECTION FOR POSITIVE AND NEGATIVE LEADS.

6. RE OZONE DEPLETING SUBSTANCES:

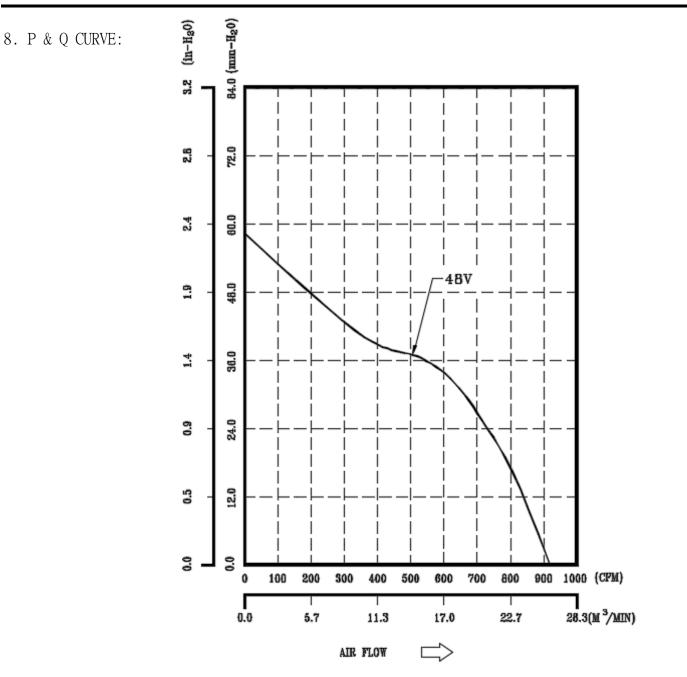
6-1. NO CONTAINING PBBs, PBBOs, CFCs, PBBEs, PBDPEs AND HCFCs.

7. PRODUCTION LOCATION

7-1. PRODUCTS WILL BE PRODUCED IN CHINA OR THAILAND .

PAGE 3





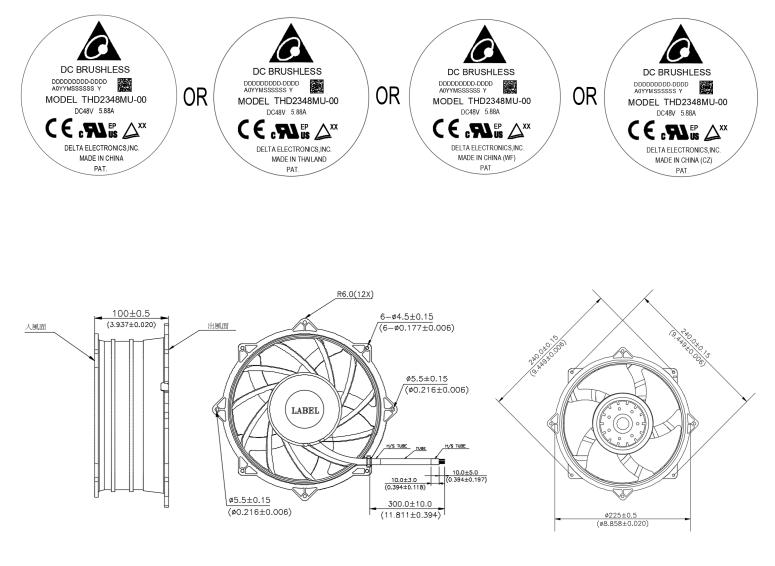
*TEST CONDITION: INPUT VOLTAGE----OPERATION VOLTAGE TEMPERATURE----ROOM TEMPERATURE HUMIDITY----65%RH

PAGE 4

DELTA MODEL: THD2348MU-00

9. DIMENSION DRAWING:

LABEL:



NOTE:

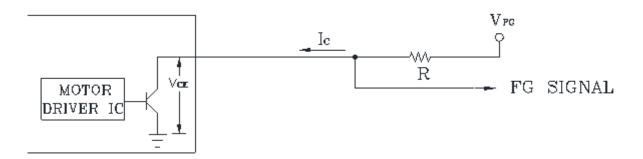
- 1. LEAD WIRE: UL2517 AWG#20
 - PIN 1: RED WIRE---(+)
 - PIN 2: YELLOW WIRE----(PWM)
 - PIN 3: BLUE WIRE---(FOO)
 - PIN 4: BLACK WIRE----(-)
 - 2. THIS PRODUCT IS ROHS COMPLIANT



UNIT: mm(INCH)

DELTA MODEL: THD2348MU-00

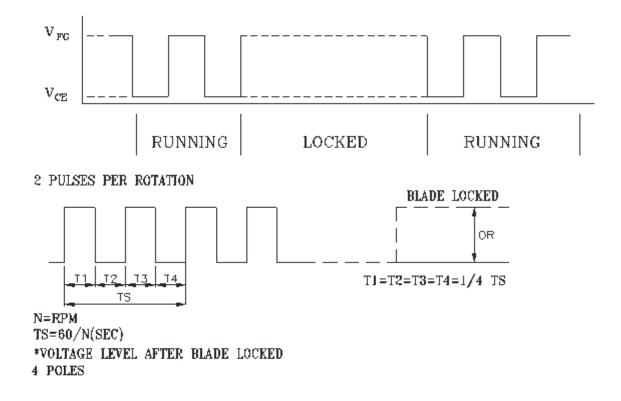
10. FREQUENCY GENERATOR (FG) SIGNAL:
1. OUTPUT CIRCUIT - OPEN COLLECTOR MODE:



CAUTION: THE FG SIGNAL LEAD WIRE MUST BE KEPT AWAY FROM"+" LEAD WIRE & "-" LEAD WIRE.

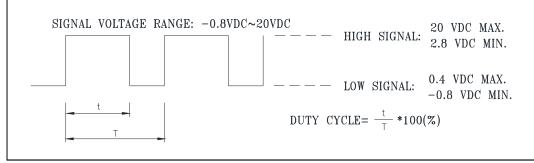
2. SPECIFICATION:

3. FREQUENCY GENERATOR WAVEFORM:



DELTA MODEL: THD2348MU-00

11. PWM CONTROL SIGNAL: (AT 48VDC ; 25 DEGREE C)



*THE PREFERRED OPERATING POINT FOR THE FAN IS 1KHz.

*THE FREQUENCY FOR CONTROL SIGNAL OF THE FAN SHALL BE ABLE TO ACCEPT A 600Hz~30KHz.

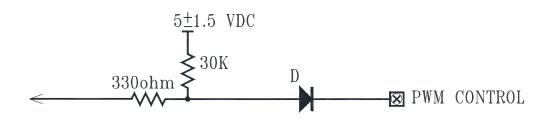
*AT 100% DUTY CYCLE & 48VDC, THE ROTOR WILL SPIN AT MAXIMUM SPEED. *AT 0% DUTY CYCLE & 48VDC, THE ROTOR WILL STOP.

*WITH CONTROL SIGNAL LEAD DISCONNECTED, THE FAN WILL SPIN AT MAXIMUM SPEED.

*AT 48VDC 1KHz 30% DUTY CYCLE, THE FAN WILL BE ABLE TO START FROM A DEAD STOP .

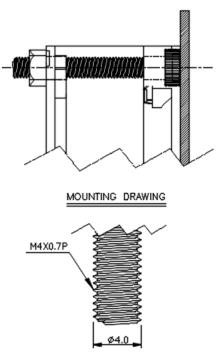
DUTY CYCLE (%)	SPEED RPM	CURRENT (A) TYP.
95-100	5000±10%	3.75
50	2500±10%	0.57
10-20	800±300	0.08
0	0	0.03

13. PWM CONTROL LEAD WIRE INPUT IMPEDANCE:



DELTA MODEL: THD2348MU-00

Fan Characteristics Informations for Reference 5. FRAME TYPE OF SCREW TORQUE



MECHANICAL SCREW

 UNTING HOLE DIAMETER	SCREW TYPE	SCREW SPEC.	RECOMMENDED MAX. TORQUE(kgf-cm)
ø4.3	MECHANICAL	M4x0.7	10.0±10%

NOTE:

1. FLANGE TYPE.

2. MECHANICAL SCREW ACCORDING TO JIS B 0205.



Application Notice

- 1. Delta will not guarantee the performance of the products if the application condition falls outside the parameters set forth in the specification.
- 2. A written request should be submitted to Delta prior to approval if deviation from this specification is required.
- 3. Please exercise caution when handling fans. Damage may be caused when pressure is applied to the impeller, if the fans are handled by the lead wires, or if the fan was hard-dropped to the production floor.
- 4. Except as pertains to some special designs, there is no guarantee that the products will be free from any such safety problems or failures as caused by the introduction of powder, droplets of water or encroachment of insect into the hub.
- 5. The above-mentioned conditions are representative of some unique examples and viewed as the first point of reference prior to all other information.
- 6. It is very important to establish the correct polarity before connecting the fan to the power source. Positive (+) and Negative (-). Damage may be caused to the fans if connection is with reverse polarity, if there is no foolproof method to protect against such error specifically mentioned in this spec.
- 7. Delta fans without special protection are not suitable where any corrosive fluids are introduced to their environment.
- 8. Please ensure all fans are stored according to the storage temperature limits specified. Do not store fans in a high humidity environment. We highly recommend performance testing is conducted before shipping, if the fans have been stored over 6 months.
- 9. Not all fans are provided with the Lock Rotor Protection feature. If you impair the rotation of the impeller for the fans that do not have this function, the performance of those fans will lead to failure.
- 10. Please be cautious when mounting the fan. Incorrect mounting of fans may cause excess resonance, vibration and subsequent noise.
- 11. It is important to consider safety when testing the fans. A suitable fan guard should be fitted to the fan to guard against any potential for personal injury.
- 12. Except where specifically stated, all tests are carried out at room (ambient) temperature and relative humidity conditions of 25°C, 65% RH. The test value is only for fan performance itself.
- 13. Be certain to connect an " 4.7μF or greater" capacitor to the fan externally when the application calls for using multiple fans in parallel, to avoid any unstable power.