



Spec No.: DS30-2001-224 Effective Date: 10/29/2001

Revision: -

LITE-ON DCC

RELEASE

BNS-OD-FC001/A4

Property of Lite-On Only

FEATURES

- *0.52 inch (13.2 mm) DIGIT HEIGHT.
- *CONTINUOUS UNIFORM SEGMENTS.
- *LOW POWER REQUIREMENT.
- *EXCELLENT CHARACTERS APPEARANCE.
- *HIGH BRIGHTNESS & HIGH CONTRAST.
- *WIDE VIEWING ANGLE.
- * SOLID STATE RELIABILITY.
- *CATEGORIZED FOR LUMINOUS INTENSITY.

DESCRIPTION

The LTS-549AJD is a 0.52 inch (13.2 mm) height single digit display. This device utilizes AlInGaP hyper red LED chips, which are made from AlInGaP on a non-transparent GaAs substrate, and has a gray face and white segments.

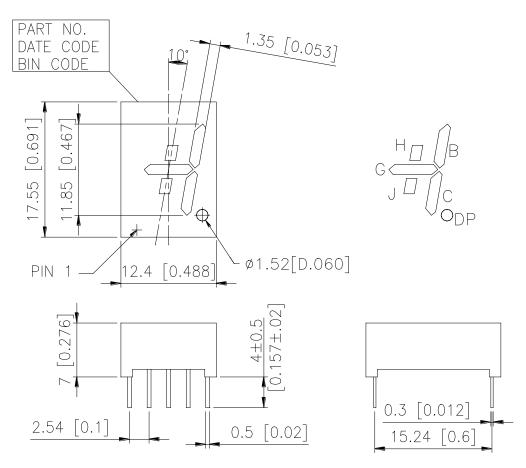
DEVICE

PART NO.	DESCRIPTION			
AllnGaP HYPER RED	Common Cathode			
LTS-549AJD	Rt. Hand Decimal			

PART NO.: LTS-549AJD PAGE: 1 of 5

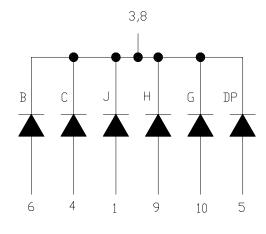
Property of Lite-On Only

PACKAGE DIMENSIONS



NOTES: All dimensions are in millimeters. Tolerances are \pm 0.25-mm (0.01") unless otherwise noted.

INTERNAL CIRCUIT DIAGRAM



PART NO.: LTS-549AJD PAGE: 2 of 5

Property of Lite-On Only

PIN CONNECTION

No.	CONNECTION
1	ANODE J
2	NO CONNECTION
3	COMMON CATHODE
4	ANODE C
5	ANODE D.P.
6	ANODE B
7	NO CONNECTION
8	COMMON CATHODE
9	ANODE H
10	ANODE G

PART NO.: LTS-549AJD PAGE: 3 of 5

Property of Lite-On Only

ABSOLUTE MAXIMUM RATING AT Ta=25°C

PARAMETER	MAXIMUM RATING	UNIT			
Power Dissipation Per Segment	70	mW			
Peak Forward Current Per Segment	90	mA			
(1/10 Duty Cycle, 0.1ms Pulse Width)	, ,	1117 \$			
Continuous Forward Current Per Segment	25	mA			
Derating Linear From 25 ^o C Per Segment	0.33	mA/ ⁰ C			
Reverse Voltage Per Segment	5	V			
Operating Temperature Range	-35^{0} C to $+85^{0}$ C				
Storage Temperature Range	-35° C to $+85^{\circ}$ C				
Solder Temperature: max 260°C for max 3sec at 1.6mm below seating plane.					

ELECTRICAL / OPTICAL CHARACTERISTICS AT Ta=25°C

PARAMETER	SYMBOL	MIN.	TYP.	MAX.	UNIT	TEST CONDITION
Average Luminous Intensity	Iv	320	700		μcd	I _F =1mA
Peak Emission Wavelength	λр		650		nm	I _F =20mA
Spectral Line Half-Width	Δλ		20		nm	I _F =20mA
Dominant Wavelength	λd		639		nm	I _F =20mA
Forward Voltage Per Segment	VF		2.1	2.6	V	I _F =20mA
Reverse Current Per Segment	Ir			100	μΑ	V _R =5V
Luminous Intensity Matching Ratio	Iv-m			2:1		I _F =1mA

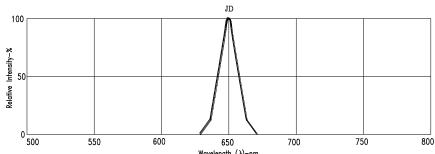
Note: Luminous intensity is measured with a light sensor and filter combination that approximates the CIE (Commision Internationale De L'Eclariage) eye-response curve.

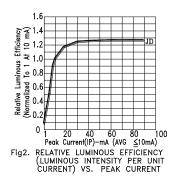
PART NO.: LTS-549AJD PAGE: 4 of 5

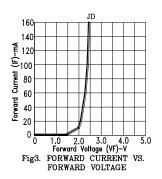
Property of Lite-On Only

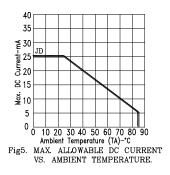
TYPICAL ELECTRICAL / OPTICAL CHARACTERISTIC CURVES

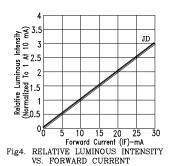
(25°C Ambient Temperature Unless Otherwise Noted)











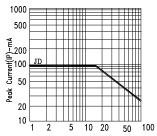


Fig6. MAX. PEAK CURRENT VS.
DUTY CYCLE %
(REFRESH RATE 1KHz)

NOTE : JD=AlInGaP HYPER RED

PART NO.: LTS-549AJD PAGE: 5 of 5