# **Technical Data Sheet**



DPDT Ramses BNC 3GHz Failsafe Indicators 12Vdc TTL Diodes D-sub connector with bracket

PAGE 1/2 ISSUE 22-03-22 SERIE : DPDT PART NUMBER : R577222105

# RF CHARACTERISTICS

Frequency range : 0 - 3 GHz Impedance : 50 Ohms

Frequency (GHz)	DC - 1	1 - 2	2 - 3
VSWR max	1.15	1.20	1.25
Insertion loss max	0.15 dB	0.20 dB	0.25 dB
Isolation min	85 dB	80 dB	75 dB
Average power (*)	400 W	300 W	240 W

### **ELECTRICAL CHARACTERISTICS**

Actuator : FAILSAFE
Nominal current \*\* : 340 mA

Actuator voltage (Vcc) : 12V (10.2 to 13V)

Terminals : 9 pins D-SUB male connector

Indicator rating : 1 W / 30 V / 100 mA

TTL inputs (E) - High level : 2.2 to 5.5 V / 800µA at 5.5 V

- Low level : 0 to 0.8 V / 20 $\mu$ A at 0.8 V

## MECHANICAL CHARACTERISTICS

Connectors : BNC female per MIL-C 39012

Life : 2.5 million cycles

### **ENVIRONMENTAL CHARACTERISTICS**

Operating temperature range : -40°C to +85°C Storage temperature range : -55°C to +85°C

(\* Average power at 25°C per RF Path)

(\*\* At 25° C ±10%)

(\*\*\* Nominal voltage; 25° C)



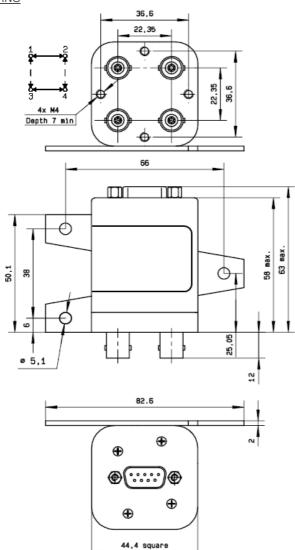




DPDT Ramses BNC 3GHz Failsafe Indicators 12Vdc TTL Diodes D-sub connector with bracket

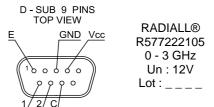
PAGE 2/2 ISSUE 22-03-22 SERIE : DPDT PART NUMBER : R577222105

### **DRAWING**



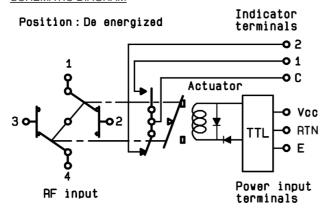


# LABEL



General tolerances : ±0,5 mm [0,02 in]

# SCHEMATIC DIAGRAM



TTL input	RF Continuity	Ind.
E = 1	$1 \leftrightarrow 3 / 2 \leftrightarrow 4$	C.1
E = 0	$1 \leftrightarrow 2 / 3 \leftrightarrow 4$	C.2