



STRAIGHT PLUG FULL CRIMP TYPE CABLE 0.6/2.8 PACK.100

SERIES BNC 75 HDTV PAGE **1/3** ISSUE **21-03-17C** PART NUMBER R142077702 [0.11] $\emptyset 2.85$ [0.03] Ø0.65 [0.21] Ø5.42 XXXXXXXXX [0.51] Ref plane 13 [0.56] \emptyset 14.3 [1.05] 26.7 [1.09] 27.68 Scale 1:1 All dimensions are in mm. COMPONENTS MATERIALS PLATING (µm) **BRASS NPGR** Body Center contact **BRASS NPGR BRASS NPGR** Outer contact Insulator SILICONE RUBBER Gasket Others parts **BRASS** BBR



Technical Data Sheet

STRAIGHT PLUG FULL CRIMP TYPE CABLE 0.6/2.8 PACK.100

SERIES BNC 75 HDTV PAGE **2/3** ISSUE 21-03-17C PART NUMBER R142077702

PACKAGING

| 100 | Contact us | Contact us |
|----------|------------|------------|
| Standard | Unit | Other |

ELECTRICAL CHARACTERISTICS

Impedance 75 Frequency DC-12 GHz **VSWR** 1.05 x F(GHz) Maxi 0.0350 Insertion loss 0.1 √F(GHz) dB Maxi RF leakage AD - F(GHz)) dB Maxi - (Voltage rating 500 Veff Maxi Dielectric withstanding voltage 1500 Veff mini Insulation resistance 5000 $M\Omega$ mini

MECHANICAL CHARACTERISTICS

Center contact retention Axial force - Mating End 10 N mini Axial force - Opposite end 10 N mini Torque NA N.cm mini

Recommended torque

Mating NA N.cm Panel nut NA N.cm Clamp nut NA N.cm A/F clamp nut 0.0000 mm

Mating life 1000 Cycles mini 8.8150 g

Weight

ENVIRONMENTAL

Operating temperature -65/+165 °C Hermetic seal NA Atm.cm3/s Panel leakage NA

SPECIFICATION

CABLE ASSEMBLY

| Stripping | а | b | С | d | е | f |
|-----------|-----|------|----|---|---|---|
| mm | 3.5 | 10.8 | 18 | 0 | 0 | 0 |

Assembly instruction: Crimp 02

Recommended cable(s) **DRAKA HDTV 0.6/2.8**

CAE HDTV HD 0628

Characteristics indicated on this data sheet are those that can be achieved with the highest performance cable. Intrinsic limitations of the cable may diminish the performance of the

Cable retention

- pull off 110 N mini - torque N.cm

TOOLING

| Part Number | Description | Hexagon |
|-------------|---------------|------------------|
| R282233000 | CRIMPING TOOL | 5.41_ square 1.1 |

OTHER CHARACTERISTICS

Data speed rate up to 12.5Gb/s





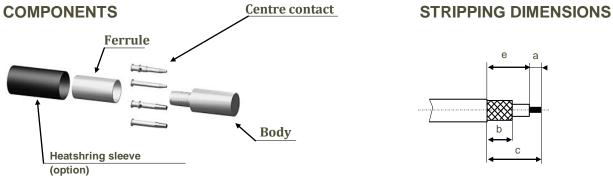


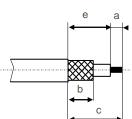
PAGE **3/3**

ISSUE **21-03-17C**

SERIES BNC 75 HDTV

PART NUMBER R142077702






1

Slide the heatshrink sleeve onto the cable (Option). Slide the ferrule onto the cable.

Strip the cable.



4

Slide the cable into the body until it bottoms against insulator.



Slide the centre contact on until it bottoms against the cable dielectric.


Crimp the centre contact with crimping tool (see connector TDS).




5

Slide the ferrule over the braid.

Crimp the ferrule with crimping tool (see connector



Fan the braid.



Cut the excess of braid if necessary.

Slide the sleeve over the ferrule and heatshrink it in

place (Option)

