

ZSLM323511 Pyroelectric Sensor Product Specification

PS040801-0222





Warning: DO NOT USE IN LIFE SUPPORT

LIFE SUPPORT POLICY

ZILOG'S PRODUCTS ARE NOT AUTHORIZED FOR USE AS CRITICAL COMPONENTS IN LIFE SUPPORT DEVICES OR SYSTEMS WITHOUT THE EXPRESS PRIOR WRITTEN APPROVAL OF THE PRESIDENT AND GENERAL COUNSEL OF ZILOG CORPORATION.

As used herein

Life support devices or systems are devices which (a) are intended for surgical implant into the body, or (b) support or sustain life and whose failure to perform when properly used in accordance with instructions for use provided in the labeling can be reasonably expected to result in a significant injury to the user. A critical component is any component in a life support device or system whose failure to perform can be reasonably expected to cause the failure of the life support device or system or to affect its safety or effectiveness.

Document Disclaimer

©2022 by Zilog, Inc. All rights reserved. Information in this publication concerning the devices.

applications, or technology described is intended to suggest possible uses and may be superseded. ZILOG, INC. DOES NOT ASSUME LIABILITY FOR OR PROVIDE A REPRESENTATION OF ACCURACY OF THE INFORMATION, DEVICES, OR TECHNOLOGY DESCRIBED IN THIS DOCUMENT. ZILOG ALSO DOES NOT ASSUME LIABILITY FOR INTELLECTUAL PROPERTY INFRINGEMENT RELATED IN ANY MANNER TO USE OF INFORMATION, DEVICES, OR TECHNOLOGY DESCRIBED HEREIN OR OTHERWISE. The information contained within this document has been verified according to the general principles of electrical and mechanical engineering.

Z8, Z80, Z8 Encore!, Z8 Encore! XP and ZMOTION are trademarks or registered trademarks of Zilog, Inc. All other product or service names are the property of their respective owners.



Revision History

Each instance in this document's revision history reflects a change from its previous edition. For more details, refer to the corresponding page(s) or appropriate links furnished in the table below.

Date	Revision Level	Description	Pages
Feb. 2022	01	Original issue.	All

PS040801-0222 Page iii



Overview

Zilog's Passive Infrared (PIR) sensors are designed to deliver high performance and excellent EMI immunity for the most demanding motion detection applications.

The ZSLM323511 PIR sensor is a surface mount device compatible with IR reflow processes. It is used in combination with a PIR lens and consists of two sensing elements behind a spectral filter window tuned to 8-13um wavelength to help block out unwanted IR energy sources. The 0.6mm element spacing provides additional white light protection.

The ZSLM323511 is a low-profile device. The height of the sensor element is compatible with standard TO5 package (through-hole) PIR sensors.

Features

The key features of ZSLM323511 are:

- Dual-element balanced differential (series opposed) PIR sensor
- High PSRR
- Built in EMI compensation
- White Light Protection
- Elements are 0.75mm x 2.3mm spaced 0.6mm apart
- Low profile surface mount package
- Recommended operating voltage range of 1V to 15V
- Operating temperature range of -40°C to +70°C

Applications

- Security/intrusion motion detectors
- Lighting control
- Video Doorbell
- IP Camera

Ordering Information

Part Number	Description
ZSLM323511	Dual-Element Pyroelectric Sensor – Surface Mount, Low Profile



Electrical Characteristics

1) Signal output: Min. $2.0 V_{P-P}$ (Typ. $3.5 V_{P-P}$) 2) Noise output: Max. 250 mV_{P-P} (Typ. 70 mV_{P-P})

3) Balance output: Max. 10%

 $Bo = [SA-SB / SA+SB] \times 100$

Bo: Balance output

SA: Absolute signal output on Element A SB: Absolute signal output on Element B

4) Source voltage: 0.3 V to 1.4 V (Vd: 5V, Rs: 47K ohm)

5) Operating voltage (Vd): 1 V to 15 V (Rs: 47K ohm)

Notes:

Test set-up block diagram see Figure 1 and Figure 2. Test circuit configuration see Figure 3. Items 1,2,3 and 4 are 100% tested.

Optical Characteristics

1) Typical field of view: 150 degrees from center of element on axis X

139 degrees from center of element on axis Y

(See Figure 4)

2) Filter substrate: Silicon

3) Cut on (5%T ABS): 5.0 ±1.0 micron

4) Transmissivity: ≥70% average 8 to 13 micron

Environmental Characteristics

1) Operating temperature: -40°C to +70°C 2) Storage temperature: -40°C to +80°C

3) Operating humidity: 95% RH or less (at 30°C) 4) Storage humidity: 95% RH or less (at 30°C)

RoHS Compliance

This product conforms to the RoHS Directive in force at the date of issuance of this Product Specification.



Test Conditions

The figures below show the configuration under which the PIR sensor electrical characteristics are tested.

Figure 1 - Test Set-up Configuration

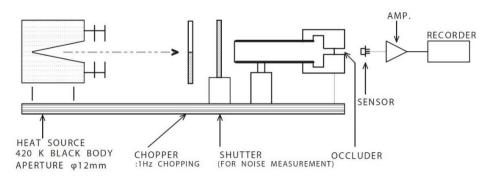


Figure 2 - Occluder Position

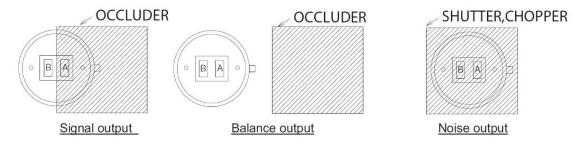
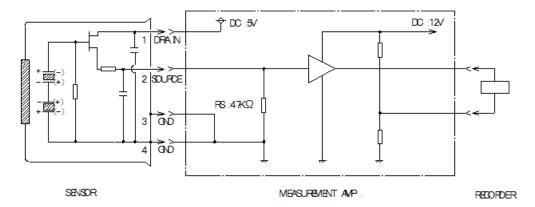


Figure 3 - Test Circuit Configuration



Measurement Amp. Characteristics:

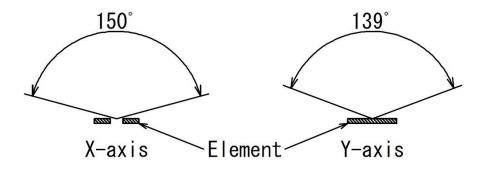
Type: Non-inverting; Gain: 72.5 dB at 1 Hz; Bandwidth: 0.4 to 2.7 Hz / -3 dB



Field of View

The typical field of view of the ZSLM323511 PIR sensor is shown in Figure 4.

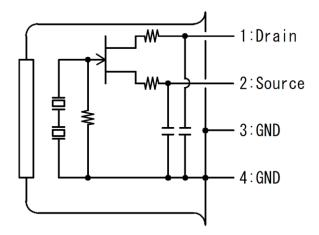
Figure 4 - Field of View



PIR Sensor Circuit Diagram

The ZSLM323511 circuit diagram is shown in Figure 5.

Figure 5 - Circuit Diagram





Mechanical Dimensions

The dimensions of the ZSLM323511 PIR sensor is shown in the following figures. All dimensions are ±0.2mm unless otherwise stated.

Figure 6 - Top View

Figure 7 - Bottom View

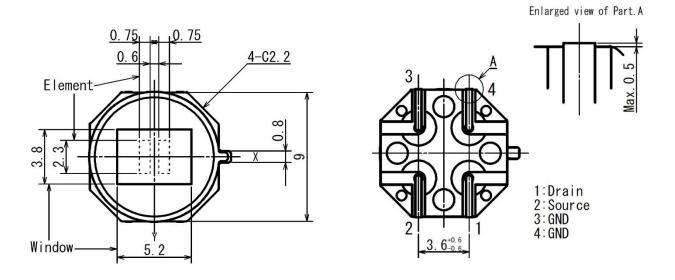
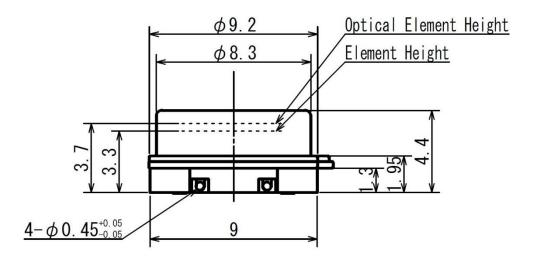


Figure 8 - Side View

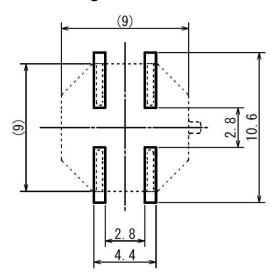




Recommended Pad Design

The recommended dimensions for the PCB layout pad design are shown in Figure 9.

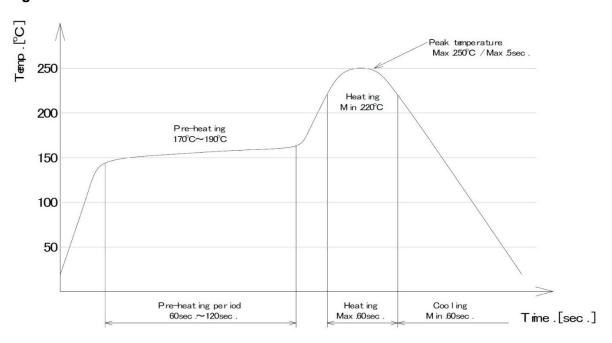
Figure 9 - Recommended Land Design



IR Reflow Profile

Figure 10 shows the recommended IR reflow soldering profile. Actual conditions should be verified with production PCB's.

Figure 10 - IR Reflow Profile





Device Markings

Lot number information is marked on the top surface of the PIR sensor.

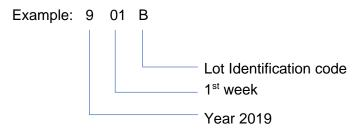
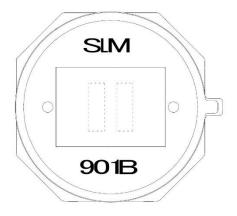


Figure 11 - Device Markings





Packaging

The ZSLM323511 PIR Sensor is shipped in standard embossed tape and reel and packed in boxes as shown in Figure 12 through Figure 17. Each reel consists of 500 pieces. The reels are packed in a carton (1 reel/carton) and 6 cartons are packed in a box for a total of 3,000 pieces per box.

Tape & Reel Specification

- 1) Standard Reel Quantity: 500 pieces.
- 2) Dimensions in Figure 12 and Figure 13 are in mm.

Figure 12 - Tape Configuration and Dimensions

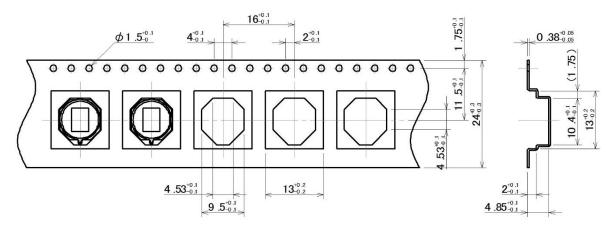


Figure 13 - Reel Configuration and Dimensions

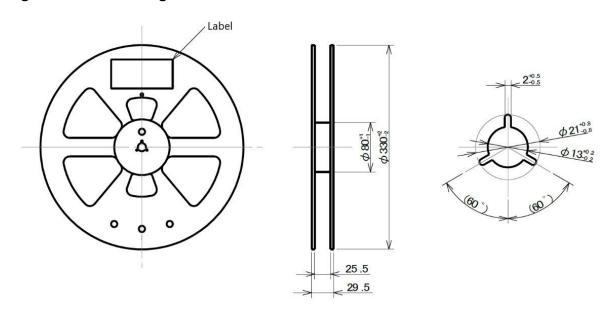
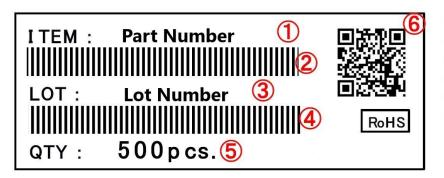




Figure 14 - Reel Label



①Part number

②Part barcode

3Lot number4Lot barcode

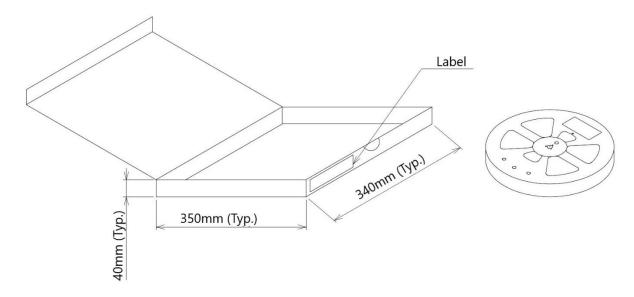
5Quantity

6QR code

Carton and Box Specification

1) Standard carton quantity: 500 pieces (1 reel)

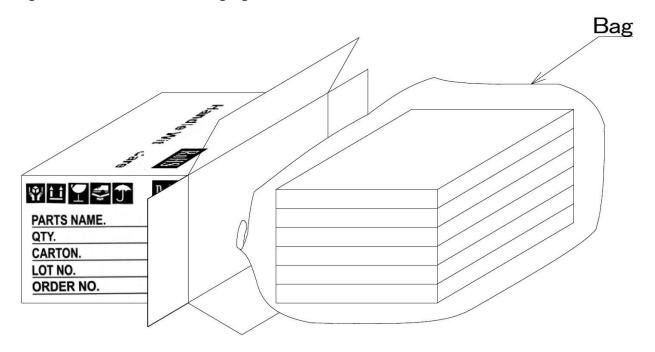
Figure 15 - Carton Dimensions





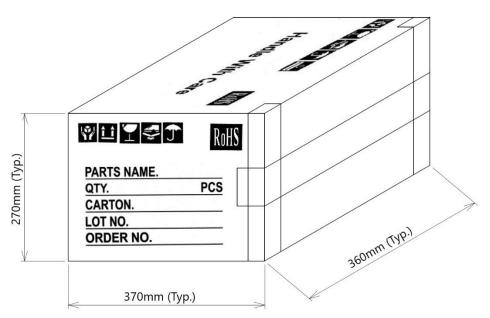
2) Standard Box Quantity: 3,000 pieces (6 cartons/reels)

Figure 16 - Box/Carton Packaging



3) The Standard Box dimensions are as follows

Figure 17 - Standard Box Dimensions





Usage Restrictions and Precautions

This section presents restrictions and precautions that apply to Zilog pyroelectric sensors.

Design Restrictions and Precautions

This sensor is designed for indoor purposes in which secondary accidents due to operation failure or malfunctions can be anticipated; therefore, add appropriate fail-safe functionality to your design. If these sensors are intended for outdoor applications, be sure to apply suitable supplementary optical filters and use a waterproof enclosure.

Usage Restrictions and Precautions

To prevent sensor malfunctions, operational failure, or any deterioration of their characteristics, do not operate these PIR sensors under the following, or similar, conditions:

- Rapid environmental temperature changes
- Strong shocks or vibrations
- In places where there are obstructing materials (glass, fog, etc.) through which infrared rays cannot pass within the detection area
- In fluids, corrosive gases, and sea breezes
- Under continual high-humidity atmospheric conditions
- Exposed to direct sunlight or automobile headlights
- Exposed to directly to forced-air currents from a heater or air conditioner

Handling and Storage Restrictions and Precautions

To prevent sensor malfunctions, operational failure, appearance damage, or any deterioration of their characteristics, do not expose these sensors to the following, or similar, handling and storage conditions:

- Vibrations over extended periods
- Strong shocks
- Static electricity or strong electromagnetic waves
- High temperature and humidity over extended periods
- Corrosive gases or sea breezes
- Dirty and dusty environments that may contaminate the optical window



Related Documents

The documents associated with the ZSLM323511 PIR sensor are listed below. Each of these documents, and others can be obtained from the <u>ZMOTION Product Page</u> on the Zilog website: http://www.zilog.com.

Document Number	Description
PB0263	PIR Sensor Product Brief
PB0258	ZMOTION MCU Product Brief
PS0264	PIR Lens Product Brief

Customer Support

To share comments, get your technical questions answered, or report issues you may be experiencing with our products, please visit Zilog's <u>Technical Support</u> page.

This publication is subject to replacement by a later edition. To determine whether a later edition exists, please visit the Zilog website at http://www.zilog.com.