

Technical Data Sheet

PEWAN090-20ELSF

Features

- 8.2 GHz to 12.4 GHz
- WR-90 Waveguide Band

- 20 dBi Nominal Gain
- SMA Female End Launch Connector

Applications

- Antenna Measurements
- Wireless Communication
- Laboratory Use

- Microwave Radio Systems
- Radome Testing
- Automotive Antenna Test

Solutions

- · Radar Cross Section
- Satellite Antenna Testing

Description

The PEWAN090-20ELSF standard gain horn antenna (also known as waveguide horn) from Pasternack is part of our comprehensive selection of waveguide antennas. This standard gain horn is mated with a WR-90 to SMA Female End Launch waveguide to coaxial adapter and operates from 8.2 GHz to 12.4 GHz.

Our PEWAN090-20ELSF standard gain horn antenna has a nominal gain of 20 dBi with a Horizontal and Vertical HPBW (Half Power Beam Width) of 17.5 dB and 17.3 dB respectively. Pasternack's SMA Female End Launch to WR-90 standard gain horns are available in 10, 15 and 20 dBi models with pyramidal shape and connectorized input.

Waveguide antennas, such as the PEWAN090-20ELSF are used in a wide variety of applications due to the high-power handling capability, low loss, high directivity, and near constant electrical performance. Our WR-90 waveguide antennas with SMA Female End Launch interface is part of over 40,000 RF, microwave and millimeter wave components from Pasternack available worldwide and Ship same day.

Configuration

Design Coaxial Interface WR-90 Standard Gain Horn SMA Female

Electrical Specifications


Minimum	Typical	Maximum	Units
8.2		12.4	GHz
	20		dBi
	17.5		Degrees
	17.3		Degrees
		1.25:1	
		8.2 20 17.5	20 17.5 17.3

Click the following link (or enter part number in "SEARCH" on website) to obtain additional part information including price, inventory and certifications: WR-90 Standard Gain Horn with 20 dBi gain, End Launch SMA Female connector PEWAN090-20ELSF

Pasternack Enterprises, Inc. • P.O. Box 16759, Irvine, CA 92623 **Phone:** (866) 727-8376 or (949) 261-1920 • **Fax:** (949) 261-7451

Sales@Pasternack.com • Techsupport@Pasternack.com





Technical Data Sheet

PEWAN090-20ELSF

Mechanical Specifications

Size

 Length
 11.24 in [285.5 mm]

 Width
 4.401 in [111.79 mm]

 Height
 3.265 in [82.93 mm]

 Weight
 0.5 lbs [226.8 g]

RF Connector

Type SMA Female Specification End Launch

Waveguide Interface

Waveguide Size WR-90


Environmental Specifications

Compliance Certifications (see product page for current document)

Plotted and Other Data

Notes:

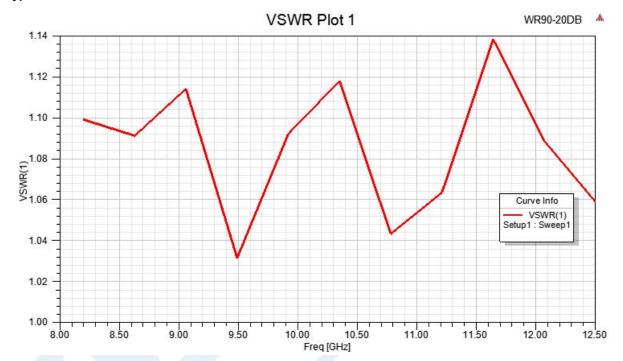





Technical Data Sheet

PEWAN090-20ELSF

Typical Performance Data

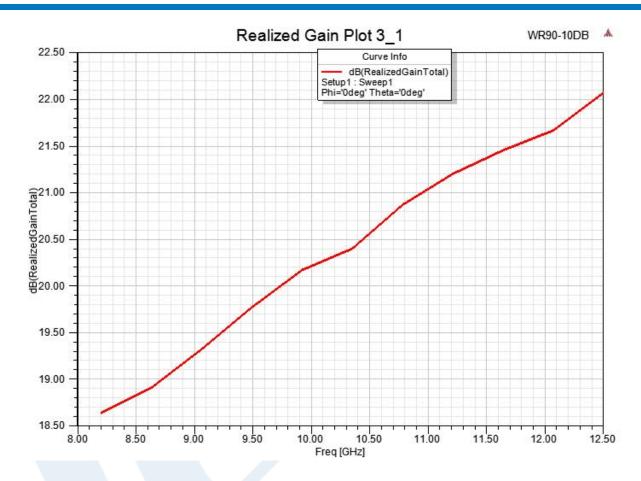







Technical Data Sheet

PEWAN090-20ELSF

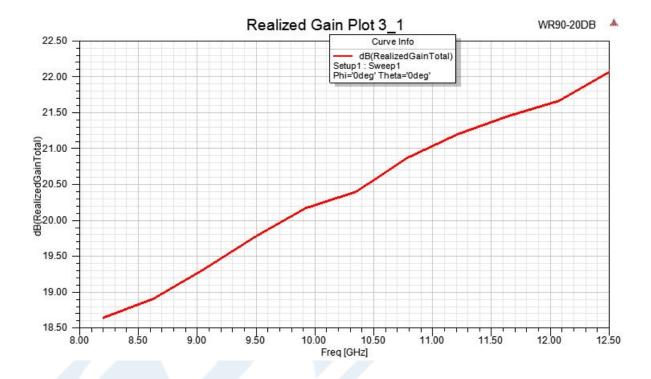







Technical Data Sheet

PEWAN090-20ELSF

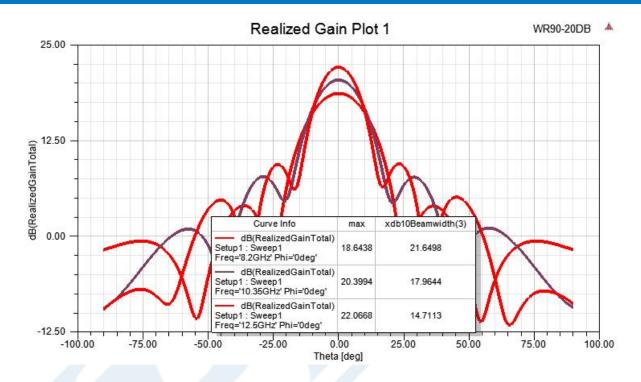






Technical Data Sheet

PEWAN090-20ELSF



WR-90 Standard Gain Horn with 20 dBi gain, End Launch SMA Female connector from Pasternack Enterprises has same day shipment for domestic and International orders. Our RF, microwave and millimeter wave products maintain a 99.4% availability and are part of the broadest selection in the industry.

Click the following link (or enter part number in "SEARCH" on website) to obtain additional part information including price, inventory and certifications: WR-90 Standard Gain Horn with 20 dBi gain, End Launch SMA Female connector PEWAN090-20ELSF

URL:

The information contained in this document is accurate to the best of our knowledge and representative of the part described herein. It may be necessary to make modifications to the part and/or the documentation of the part, in order to implement improvements. Pasternack reserves the right to make such changes as required. Unless otherwise stated, all specifications are nominal. Pasternack does not make any representation or warranty regarding the suitability of the part described herein for any particular purpose, and Pasternack does not assume any liability arising out of the use of any part or documentation.

PEWAN090-20ELSF CAD DrawingWR-90 Standard Gain Horn with 20 dBi gain, End Launch SMA Female connector

