

WR-75 Standard Gain Horn with 10 dBi gain, End Launch SMA Female connector



Technical Data Sheet

PEWAN075-10ELSF

Features

- 10 GHz to 15 GHz
- WR-75 Waveguide Band

- 10 dBi Nominal Gain
- · SMA Female End Launch Connector

Applications

- Antenna Measurements
- Wireless Communication
- Laboratory Use

- Microwave Radio Systems
- · Radome Testing
- Automotive Antenna Test
- Solutions
- Radar Cross Section
- Satellite Antenna Testing

Description

The PEWAN075-10ELSF standard gain horn antenna (also known as waveguide horn) from Pasternack is part of our comprehensive selection of waveguide antennas. This standard gain horn is mated with a WR-75 to SMA Female End Launch waveguide to coaxial adapter and operates from 10 GHz to 15 GHz.

Our PEWAN075-10ELSF standard gain horn antenna has a nominal gain of 10 dBi with a Horizontal and Vertical HPBW (Half Power Beam Width) of 52.1 dB and 51.6 dB respectively. Pasternack's SMA Female End Launch to WR-75 standard gain horns are available in 10, 15 and 20 dBi models with pyramidal shape and connectorized input.

Waveguide antennas, such as the PEWAN075-10ELSF are used in a wide variety of applications due to the high-power handling capability, low loss, high directivity, and near constant electrical performance. Our WR-75 waveguide antennas with SMA Female End Launch interface is part of over 40,000 RF, microwave and millimeter wave components from Pasternack available worldwide and Ship same day.

Configuration

Design Coaxial Interface WR-75 Standard Gain Horn SMA Female

Electrical Specifications

40			
10		15	GHz
	10		dBi
	52.1		Degrees
	51.6		Degrees
		1.4:1	
		52.1	52.1 51.6

Click the following link (or enter part number in "SEARCH" on website) to obtain additional part information including price, inventory and certifications: WR-75 Standard Gain Horn with 10 dBi gain, End Launch SMA Female connector PEWAN075-10ELSF

Pasternack Enterprises, Inc. • P.O. Box 16759, Irvine, CA 92623 **Phone:** (866) 727-8376 or (949) 261-1920 • **Fax:** (949) 261-7451

Sales@Pasternack.com • Techsupport@Pasternack.com



WR-75 Standard Gain Horn with 10 dBi gain, End Launch SMA Female connector



Technical Data Sheet

PEWAN075-10ELSF

Mechanical Specifications

Size

 Length
 3.882 in [98.6 mm]

 Width
 1.508 in [38.3 mm]

 Height
 1.508 in [38.3 mm]

 Weight
 0.251 lbs [113.85 g]

RF Connector

Type SMA Female Specification End Launch

Waveguide Interface

Waveguide Size WR-75

Environmental Specifications

Compliance Certifications (see product page for current document)

Plotted and Other Data

Notes:



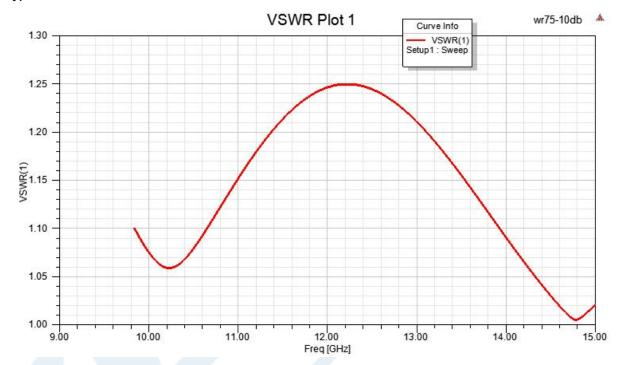
WR-75 Standard Gain Horn with 10 dBi gain, End Launch SMA Female connector



Technical Data Sheet

PEWAN075-10ELSF

Typical Performance Data



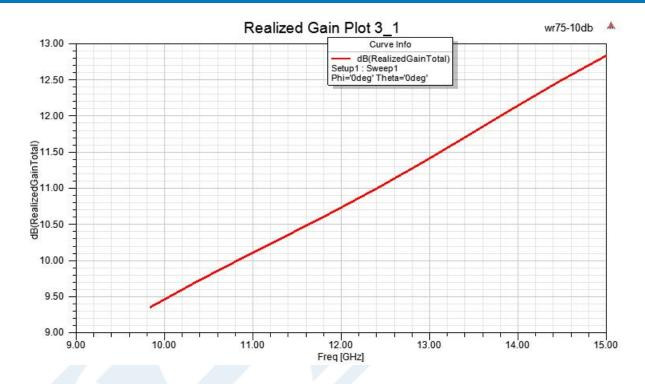


WR-75 Standard Gain Horn with 10 dBi gain, End Launch SMA Female connector



Technical Data Sheet

PEWAN075-10ELSF



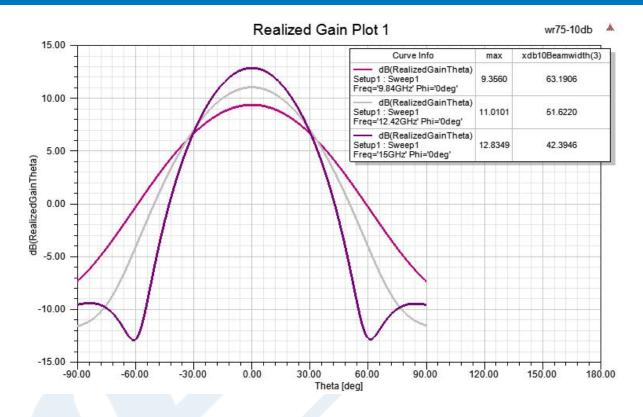


WR-75 Standard Gain Horn with 10 dBi gain, End Launch SMA Female connector



Technical Data Sheet

PEWAN075-10ELSF



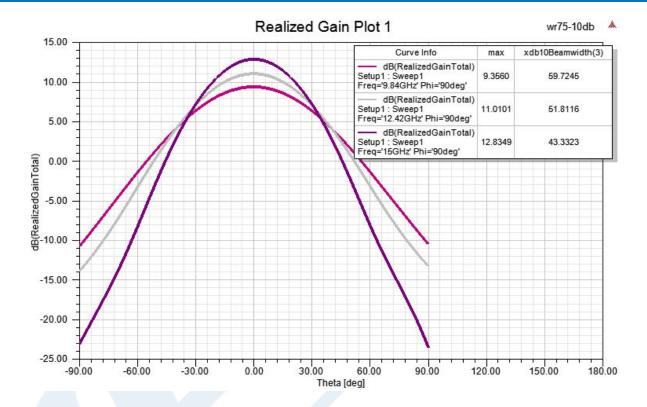


WR-75 Standard Gain Horn with 10 dBi gain, End Launch SMA Female connector



Technical Data Sheet

PEWAN075-10ELSF



WR-75 Standard Gain Horn with 10 dBi gain, End Launch SMA Female connector from Pasternack Enterprises has same day shipment for domestic and International orders. Our RF, microwave and millimeter wave products maintain a 99.4% availability and are part of the broadest selection in the industry.

Click the following link (or enter part number in "SEARCH" on website) to obtain additional part information including price, inventory and certifications: WR-75 Standard Gain Horn with 10 dBi gain, End Launch SMA Female connector PEWAN075-10FLSF

URL: https://www.pasternack.com/wr-75-waveguide-standard-gain-horn-antenna-10-db-sma-pewan075-10elsf-p.aspx

The information contained in this document is accurate to the best of our knowledge and representative of the part described herein. It may be necessary to make modifications to the part and/or the documentation of the part, in order to implement improvements. Pasternack reserves the right to make such changes as required. Unless otherwise stated, all specifications are nominal. Pasternack does not make any representation or warranty regarding the suitability of the part described herein for any particular purpose, and Pasternack does not assume any liability arising out of the use of any part or documentation.

PEWAN075-10ELSF CAD Drawing
WR-75 Standard Gain Horn with 10 dBi gain, End Launch SMA Female connector

