



## **Electromechanical Relay Switches Technical Data Sheet**

PE71S6375

#### **Features**

- Single Pole Six Throw
- DC to 18 GHz Frequency Range
- Isolation greater than 80 dB typical
- 2M Cycle Min Operating Life
- +24 Volt DC
- 90 Watt average Power
- · Normally Open Actuator
- TTL Control

- -25 to +70°C Operating Temperature
- Insertion Loss as low as 0.15 dB Max
- VSWR as low as 1.2:1 max
- SMA Female RF connectors
- 9 Pin D-Sub Connector for DC Control
- · Hot Switching Capability Consult Factory
- · S-Parameter Data available upon request

### **Applications**

- High Performance Relay Switch
- Military Communications
- Communications Systems
- Test & Measurement

#### Description

The PE71S6375 is a Single Pole Six Throw (SP6T) electromechanical relay switch that operates across a wide frequency range of DC to 18 GHz and can handle up to 90 Watts of CW input power in a break before make condition. The design features a Normally Open actuator and is rated for 2M life cycles for high reliability operation. Impressive performance includes insertion loss less than 0.15 dB typical and isolation greater than 80 dB typical. The Normally Open TTL controlled actuator has a +24 Vdc bias voltage, and operates over a temperature range of -25°C to +70°C. The rugged and compact package assembly supports SMA Female connectors and a 9 Pin D-Sub Connector for DC Control. And for highly reliable operation, the model is guranteed to meet MIL-STD-202 environmental test conditions for shock and random vibration.

#### **Electrical Specifications**

Switch Type Actuator Type Switching Sequence Actuator Options TTL Control SP6T Normally Open Break before Make TTL Logic on: 2.4 to 5 Volts off: 0 to 0.8 Volts

| Description                      | Minimum Typical |       | Maximum | Units |  |
|----------------------------------|-----------------|-------|---------|-------|--|
| Frequency Range                  | DC              |       | 18      | GHz   |  |
| Impedance                        |                 | 50    |         |       |  |
| Operating Voltage                | 22              | 24    | 26      | Volts |  |
| Actuating Set Current @ 24 Volts |                 | 110   |         | mA    |  |
| VSWR                             |                 | 1.2:1 | 1.4:1   |       |  |
| Insertion Loss                   |                 | 0.15  | 0.4     | dB    |  |
| Isolation                        | 80              | 80    |         | dB    |  |
| Input Power (CW)                 |                 |       | 60      | Watts |  |

Click the following link (or enter part number in "SEARCH" on website) to obtain additional part information including price, inventory and certifications: SP6T Electromechanical Relay Normally Open Switch, DC to 18 GHz, up to 90W, 24V, TTL, SMA PE71S6375

Pasternack Enterprises, Inc. • P.O. Box 16759, Irvine, CA 92623 **Phone:** (866) 727-8376 or (949) 261-1920 • **Fax:** (949) 261-7451

Sales@Pasternack.com • Techsupport@Pasternack.com





## **Electromechanical Relay Switches Technical Data**

PE71S6375

| Switching Time | 20 | ms Max |
|----------------|----|--------|
|                |    |        |

#### **Performance by Frequency**

| Description           | F1      | F2      | F3       | F4 | F5 | Units |
|-----------------------|---------|---------|----------|----|----|-------|
| Frequency Range       | DC to 6 | 6 to 12 | 12 to 18 |    |    | GHz   |
| VSWR, Max             | 1.2:1   | 1.3:1   | 1.4:1    |    |    |       |
| Insertion Loss, Max   | 0.15    | 0.25    | 0.4      |    |    | dB    |
| Isolation, Min        | 80      | 80      | 80       |    |    | dB    |
| Input Power, Typ (CW) | 90      | 75      | 60       |    |    | Watts |
|                       |         |         |          |    |    |       |

### **Mechanical Specifications**

Size

Body Material and Plating Aluminum
Package Type Connectorized
Operating Life 2,000,000 Cycles

Connectors

RF Connector Type

RF Connector Contact Material and Plating

RF Connector Contact Material and Plating
RF Connector Body Material and Plating
Control Connector

Beryllium Copper, Gold
Aluminum, Nickel
15-Pin D-Subminiatur

### **Environmental Specifications**

**Temperature** 

Operating Range -25 to +70 deg C Storage Range -55 to +100 deg C

Shock MIL-STD-202 Method 213, Cond. D 500G Non Operat-

Vibration MIL-STD-202 Method 214, Cond. D 10G RMS Non

Operating

**SMA Female** 

Compliance Certifications (see product page for current document)

#### **Plotted and Other Data**

Notes:

Click the following link (or enter part number in "SEARCH" on website) to obtain additional part information including price, inventory and certifications: SP6T Electromechanical Relay Normally Open Switch, DC to 18 GHz, up to 90W, 24V, TTL, SMA PE71S6375

Pasternack Enterprises, Inc. • P.O. Box 16759, Irvine, CA 92623 **Phone:** (866) 727-8376 or (949) 261-1920 • **Fax:** (949) 261-7451

Sales@Pasternack.com • Techsupport@Pasternack.com

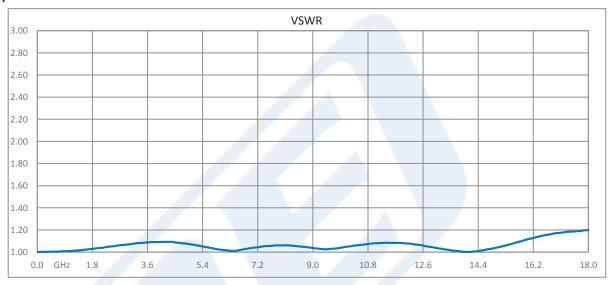


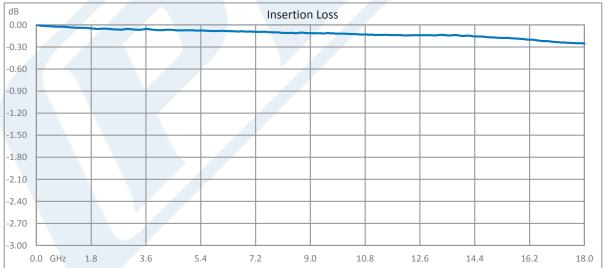


## **Electromechanical Relay Switches Technical Data**

### PE71S6375

#### **Typical Performance Data**





Click the following link (or enter part number in "SEARCH" on website) to obtain additional part information including price, inventory and certifications: SP6T Electromechanical Relay Normally Open Switch, DC to 18 GHz, up to 90W, 24V, TTL, SMA PE71S6375

Pasternack Enterprises, Inc. • P.O. Box 16759, Irvine, CA 92623 **Phone:** (866) 727-8376 or (949) 261-1920 • **Fax:** (949) 261-7451





## **Electromechanical Relay Switches Technical Data**

PE71S6375



Click the following link (or enter part number in "SEARCH" on website) to obtain additional part information including price, inventory and certifications: SP6T Electromechanical Relay Normally Open Switch, DC to 18 GHz, up to 90W, 24V, TTL, SMA PE71S6375

Pasternack Enterprises, Inc. • P.O. Box 16759, Irvine, CA 92623 **Phone:** (866) 727-8376 or (949) 261-1920 • **Fax:** (949) 261-7451

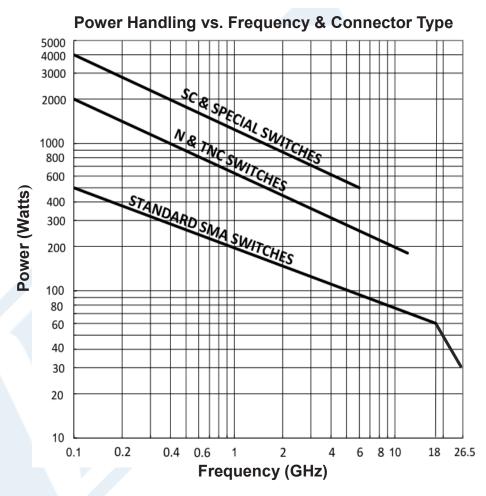
© 2019 Pasternack Enterprises All Rights Reserved





## **Electromechanical Relay Switches Technical Data**

PE71S6375



#### **Environmental and Test Conditions:**

- Ambient temperature of 25°C or less
- Altitude: Sea Level
- Load VSWR: 1.20:1 max.
- Cold Switching

Click the following link (or enter part number in "SEARCH" on website) to obtain additional part information including price, inventory and certifications: SP6T Electromechanical Relay Normally Open Switch, DC to 18 GHz, up to 90W, 24V, TTL, SMA PE71S6375

Pasternack Enterprises, Inc. • P.O. Box 16759, Irvine, CA 92623 **Phone:** (866) 727-8376 or (949) 261-1920 • **Fax:** (949) 261-7451

Sales@Pasternack.com • Techsupport@Pasternack.com





## **Electromechanical Relay Switches Technical Data**

PE71S6375

SP6T Electromechanical Relay Normally Open Switch, DC to 18 GHz, up to 90W, 24V, TTL, SMA from Pasternack Enterprises has same day shipment for domestic and International orders. Our RF, microwave and millimeter wave products maintain a 99.4% availability and are part of the broadest selection in the industry.

Click the following link (or enter part number in "SEARCH" on website) to obtain additional part information including price, inventory and certifications: SP6T Electromechanical Relay Normally Open Switch, DC to 18 GHz, up to 90W, 24V, TTL, SMA PE71S6375

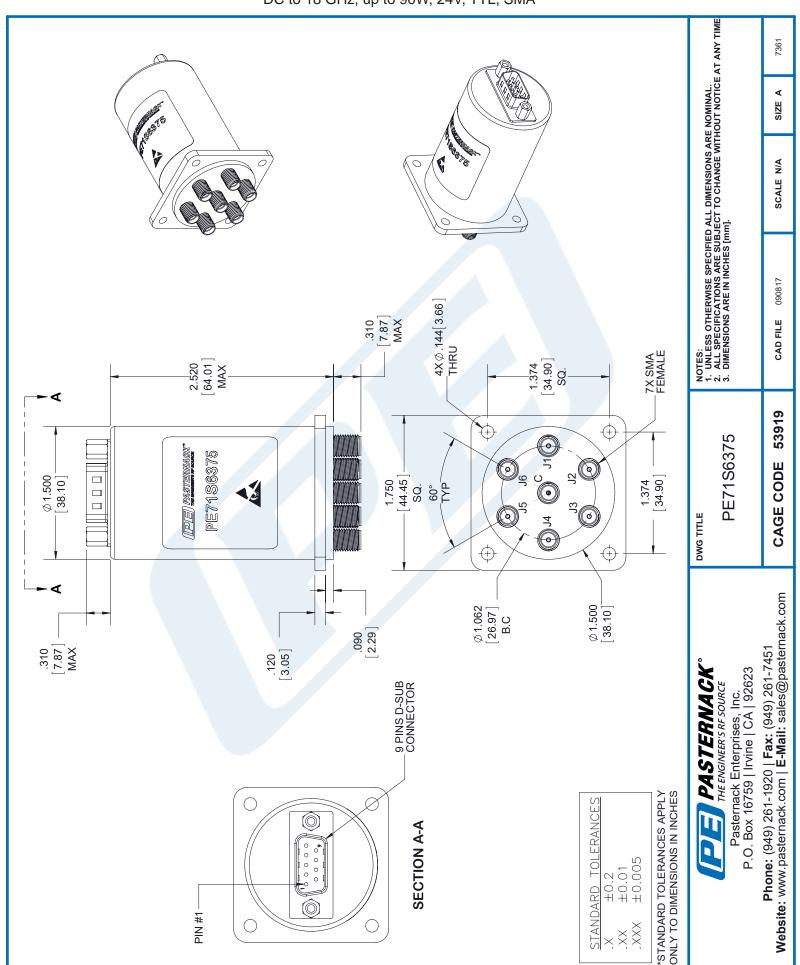
URL: https://www.pasternack.com/sp6t-electromechanical-relay-normally-open-switch-18-ghz-60w-24v-ttl-sma-pe71s6375-p.aspx

The information contained in this document is accurate to the best of our knowledge and representative of the part described herein. It may be necessary to make modifications to the part and/or the documentation of the part, in order to implement improvements. Pasternack reserves the right to make such changes as required. Unless otherwise stated, all specifications are nominal. Pasternack does not make any representation or warranty regarding the suitability of the part described herein for any particular purpose, and Pasternack does not assume any liability arising out of the use of any part or documentation.

Pasternack Enterprises, Inc. • P.O. Box 16759, Irvine, CA 92623 **Phone:** (866) 727-8376 or (949) 261-1920 • **Fax:** (949) 261-7451

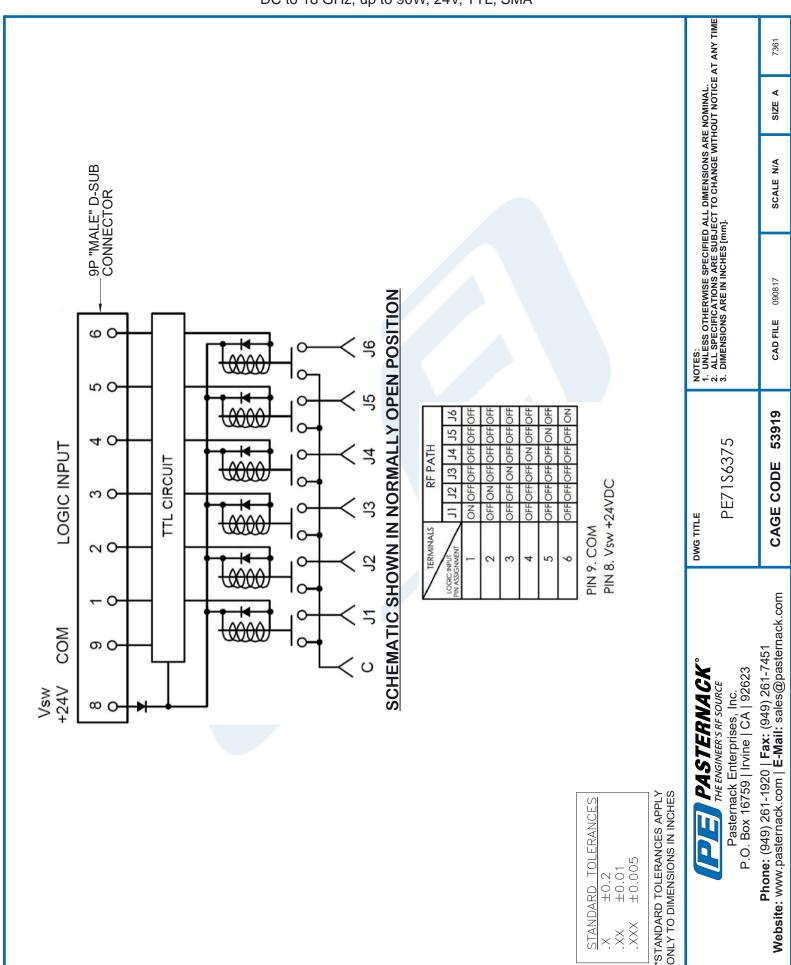
# PE71S6375 CAD Drawing

SP6T Electromechanical Relay Normally Open Switch, DC to 18 GHz, up to 90W, 24V, TTL, SMA



## PE71S6375 CAD Drawing

SP6T Electromechanical Relay Normally Open Switch, DC to 18 GHz, up to 90W, 24V, TTL, SMA



±0.2 ±0.01

 $\overset{\times}{\times}$  $\stackrel{\times}{\times}$