



Hybrids Technical Data Sheet

PE2CP1033

Features

- · High Power
- 18 dB isolation
- 130 MHz to 180 MHz Frequency Range
- Gold Plated Silver Leads
- 2.65 inch by 2.65 inch package
- Clear Chem Film Per MIL-DTL-5541

Applications

- Test and measurement
- Military Communications
- Commercial Communications
- · Wireless Communications
- SATCOM.

Military Electronic Systems

Description

The PE2CP1033 operates from 130 MHz to 180 MHz and can handle 800 watts of power with 18 dB isolation. The package is 2.65 inch by 2.65 inch with gold plated silver leads and can be attached to a heat sink and PCB by screws. Gold plated leads are resistant to oxidation for ease of soldering and ensuring superior electrical performance of 1.25:1 VSWR and an insertion loss of 0.2 dB.

The PE2CP1033 is part of Pasternack's family of 90 degree hybrid couplers in drop-in packages. These couplers feature small drop-in packages that can handle power up to 1,000 Watts. They are available in both narrow and broad bandwidths. These quadrature hybrids are excellent for any situation to either equally split an input signal into two paths with a 90 degree phase shift between them or to combine two signals while maintaining high isolation between them.

Electrical Specifications

Description	Minimum	Typical	Maximum	Units
Frequency Range	130		180	MHz
Impedance		50		Ohms
Phase Difference		90		Degrees
Insertion Loss			0.2	dB
Isolation	18			dB
VSWR			1.25:1	
Amplitude Balance		0.3		dB
Phase Balance		5		Degrees
Input Power (CW)			800	Watts

Click the following link (or enter part number in "SEARCH" on website) to obtain additional part information including price, inventory and certifications: 90 Degree Drop-In Hybrid Coupler From 130 MHz to 180 MHz Rated to 800 Watts PE2CP1033

Pasternack Enterprises, Inc. • P.O. Box 16759, Irvine, CA 92623 **Phone:** (866) 727-8376 or (949) 261-1920 • **Fax:** (949) 261-7451

Sales@Pasternack.com • Techsupport@Pasternack.com





Hybrids Technical Data Sheet

PE2CP1033

Mechanical Specifications

Size

 Length
 2.65 in [67.31 mm]

 Width
 2.65 in [67.31 mm]

 Height
 0.36 in [9.14 mm]

 Weight
 0.369 lbs [167.38 g]

Configuration

RF Connector Type Pin
Contact Material and Plating Silver, Gold

Environmental Specifications

Temperature

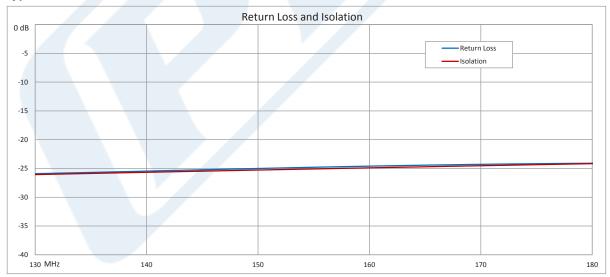
Operating Range -55 to +85 deg C

Compliance Certifications (see product page for current document)

Plotted and Other Data

Notes:

Typical Performance Data



Click the following link (or enter part number in "SEARCH" on website) to obtain additional part information including price, inventory and certifications: 90 Degree Drop-In Hybrid Coupler From 130 MHz to 180 MHz Rated to 800 Watts PE2CP1033

Pasternack Enterprises, Inc. • P.O. Box 16759, Irvine, CA 92623 **Phone:** (866) 727-8376 or (949) 261-1920 • **Fax:** (949) 261-7451

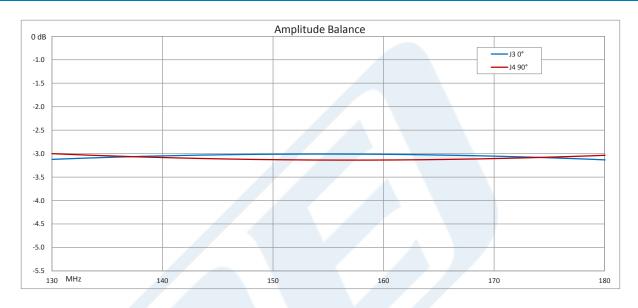
Sales@Pasternack.com • Techsupport@Pasternack.com





Hybrids Technical Data Sheet

PE2CP1033



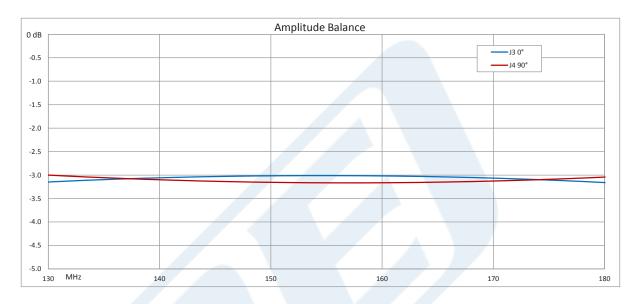
Click the following link (or enter part number in "SEARCH" on website) to obtain additional part information including price, inventory and certifications: 90 Degree Drop-In Hybrid Coupler From 130 MHz to 180 MHz Rated to 800 Watts PE2CP1033





Hybrids Technical Data Sheet

PE2CP1033



90 Degree Drop-In Hybrid Coupler From 130 MHz to 180 MHz Rated to 800 Watts from Pasternack Enterprises has same day shipment for domestic and International orders. Our RF, microwave and millimeter wave products maintain a 99.4% availability and are part of the broadest selection in the industry.

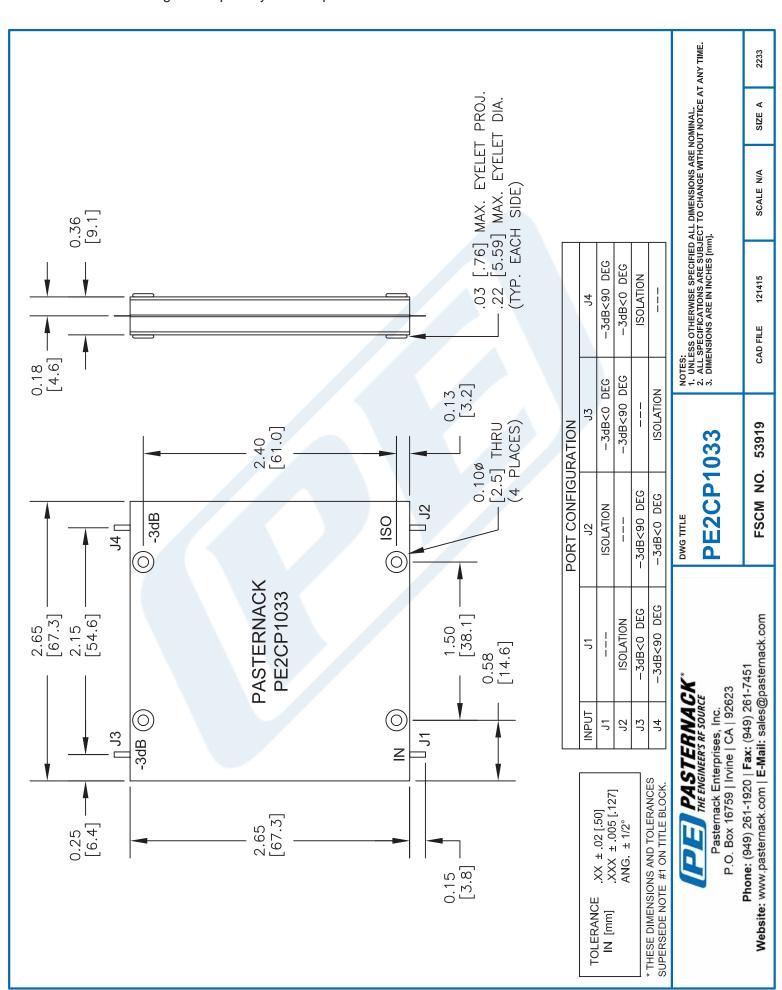
Click the following link (or enter part number in "SEARCH" on website) to obtain additional part information including price, inventory and certifications: 90 Degree Drop-In Hybrid Coupler From 130 MHz to 180 MHz Rated to 800 Watts PE2CP1033

URL: https://www.pasternack.com/drop-in-coupler-130-180-mhz-800-watts-pe2cp1033-p.aspx

The information contained in this document is accurate to the best of our knowledge and representative of the part described herein. It may be necessary to make modifications to the part and/or the documentation of the part, in order to implement improvements. Pasternack reserves the right to make such changes as required. Unless otherwise stated, all specifications are nominal. Pasternack does not make any representation or warranty regarding the suitability of the part described herein for any particular purpose, and Pasternack does not assume any liability arising out of the use of any part or documentation.

PE2CP1033 CAD Drawing

90 Degree Drop-In Hybrid Coupler From 130 MHz to 180 MHz Rated to 800 Watts



PE2CP1033 CAD Drawing

90 Degree Drop-In Hybrid Coupler From 130 MHz to 180 MHz Rated to 800 Watts

