

Crystal Unit

■NX2016SA Data Sheet (for Short-range Wireless and OA / AV)

Application

Telecommunications equipment Short-range Wireless equipment Consumer equipment

Features

Ultra-compact and thin surface-mount crystal unit, especially suitable for applications requiring miniaturization

- Ultra-compact and thin (Typ. : 2.0×1.6×0.45 mm)
- Excellent environmental resistance performance such as heat and shock resistance
- Excellent electrical performance optimum for OA (Office automation), AV (audiovisual), Bluetooth and Wireless LAN applications
- Reflow temperature profile (Available for lead free soldering)





Pb free

1. Item : Crystal Unit

2. Type : NX2016SA

3. Nominal Frequency : 16.000~80.000 MHz

4. NDK Spec. No. : Refer to Table1

5. Electrical Specifications

	Parameters	SYM.	Electrical Spec.				Notes		
Falaili	Parameters		min	typ	max	Units	Notes		
1	Nominal frequency	f_{nom}	16	-	80	MHz			
2	Overtone order	-	Fundamental		-				
3	Frequency tolerance	-	*1	-	*1	×10 ⁻⁶	*1. Refer to Table1 (@ +25°C)		
4	Frequency versus temp. characteristics	-	*1	-	*1	×10 ⁻⁶	*1. Refer to Table1 (The reference temperature shall be +25°C)		
5	Equivalent resistance	-	-	1	*1	Ω	*1. Refer to Table1 (IEC PI-network / Series)		
6	Load capacitance	CL	ı	8	-	pF	IEC PI-network		
7	Level of drive	-	-	10	100	μW			
8	Operating temp. range	T _{opr}	*1	-	*1	°C	*1. Refer to Table1		
9	Storage temp. range	T _{str}	-40	-	+85	°C			
10	Insulation resistance	-	500	-	-	МΩ	When terminal to terminal and terminal to cover were applied at DC100V ±15V.		
11	Air-tightness	-	-	-	1.1×10 ⁻⁹	Pa m³/s			

Table.1. List of NDK Spec. No.

Table. 1. List of NDN Spec. No.									
NDK Spec. No.	•	cy range Hz]	Frequency tolerance (@ +25°C)	Frequency versus temp. characteristics (The reference temp. shall be +25°C)	Operating temp. range	Equivalent resistance			
	Min.	Max.	[×10 ⁻⁶]	[×10 ⁻⁶]	[°C]	[Ω]			
	16 ≦	< 18				200			
	18 ≦	< 20				150			
STD-CZS-6	20 ≦	< 24	±10	±15	-10~+75	100			
310-023-0	24 ≦	< 26	±10	±13	-10~+75	80			
	26 ≦	< 40				60			
	40 ≦	≦80				50			
	16 ≦	< 18				200			
	18 ≦	< 20				150			
STD-CZS-7	20 ≦	< 24	±10	±25	-40~+85	100			
310-028-7	24 ≦	< 26	ΞIU	125	- 4 0~+65	80			
	26 ≦	< 40				60			
	40 ≦	≦80				50			

Specifications shown are NDK standard spec. Other specifications than above are also available, so please contact us if you have any request.

Table.2. Supported frequency list

• mark indicates the currently available frequency.

Frequencies not listed in the list are also available, so please contact us if you have any request.

Frequency [MHz]	STD-CZS-6
16.000	•
20.000	•
24.000	•
25.000	•
26.000	•
27.000	•
27.120	•
30.000	•
32.000	•
36.000	•
37.200	•
38.400	•
38.600	•
39.900	•
40.000	•
44.545	•
48.000	•

Frequency [MHz]	STD-CZS-7
16.000	•
16.384	•
18.000	•
20.000	•
21.700	•
24.000	•
24.305	•
24.545452	•
24.576	•
25.000	•
25.400	•
26.000	•
27.000	•
27.120	•
28.6363	•
28.63636	•
30.000	•
32.000	•
36.000	•
37.200	•
38.400	•
40.000	•
42.000	
44.545	•
45.1584	•
48.000	•
49.152	•
50.000	•
52.000	•
60.000	•

Mounted conditions

Be sure to use the product under the following conditions. Otherwise, the characteristics deterioration or destruction of the product may result.

(1) Reflow soldering heat resistance

Peak Temp. : 265°C, 10sec.

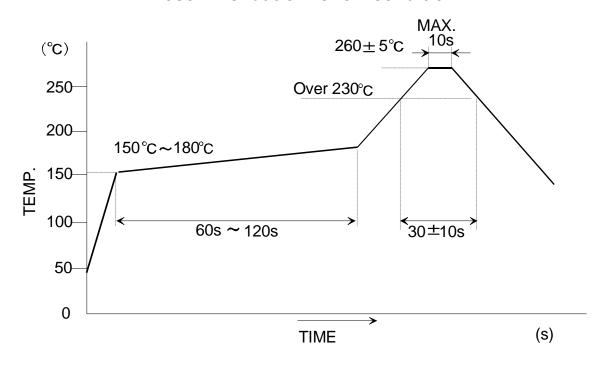
Heating : 230°C or higher, 40sec. Preheating : 150~180°C, 120sec.

Reflow passage times : twice

(2) Manual soldering heat resistance

Pressing a soldering iron of 400°C on the terminal electrode for four seconds (twice).

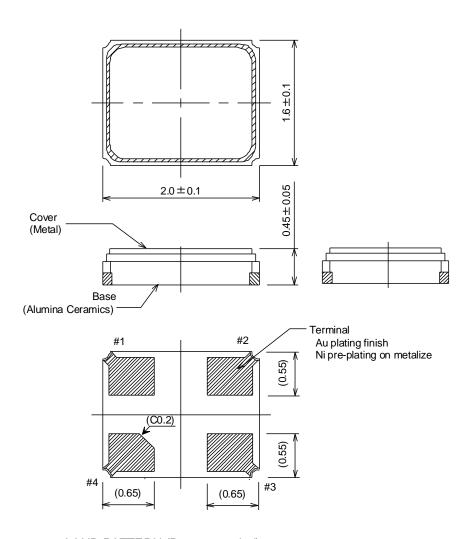
Recommendation reflow condition



Dimension drawing

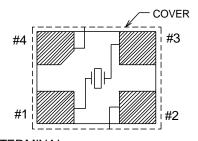
Unit: mm

Tolerance: +/-0.1mm



LAND PATTERN (Recommended)

PIN CONNECTION (TOP VIEW)

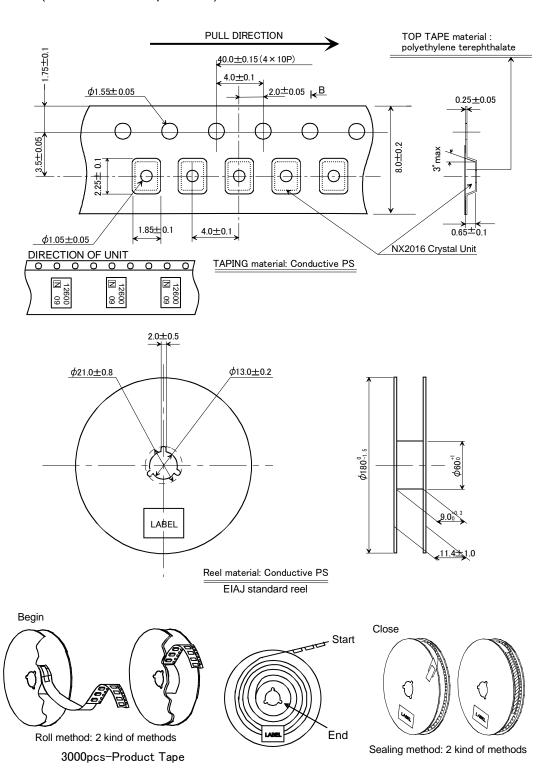


TERMINAL #1,#3 : XTAL

#2,#4 : GND(CONNECTION WITH COVER)

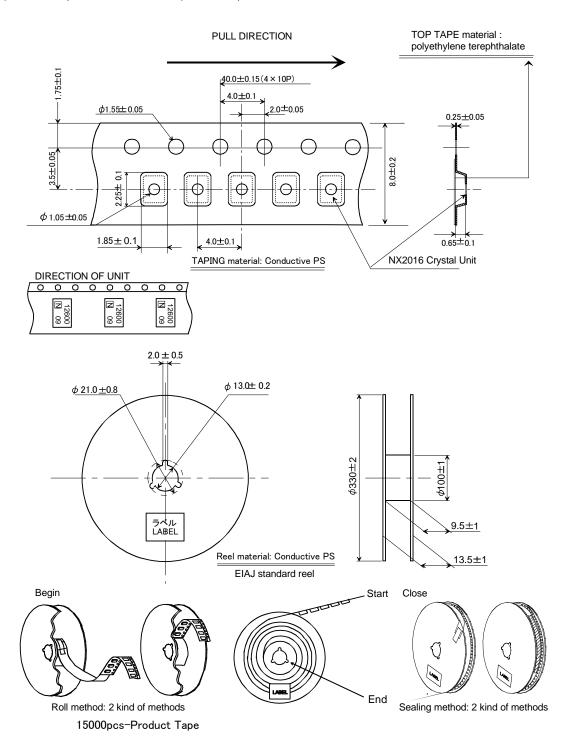
Taping and reel spec. ①

3,000pcs / reel (Reel dimension : φ180 mm)

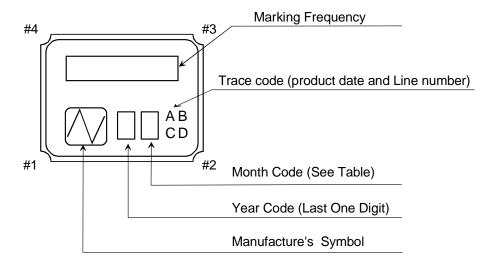


Taping and reel spec. 2

15,000pcs / reel (Reel dimension : φ330 mm)



Marking spec.



NOTE

1. Frequency Code

Marking Frequency is consist of five digits, first five digits of Nominal Frequency

Example

Nominal Frequency	28.636363 MHz
Frequency Code	28.636

2. Month Code Table

Month	1	2	3	4	5	6	7	8	9	10	11	12
	Jan.	Feb.	Mar.	Apr.	May.	Jun.	Jul.	Aug.	Sep.	Oct.	Nov.	Dec.
Month Code	1	2	3	4	5	6	7	8	9	Х	Y	Z

^{*}Marking digits are not include a decimal point and dot mark.

Notes on use

- 1. Even if the appearance color etc. of the product differs by purchasing the component parts by more than two companies, there is no influence on the characteristics and reliability.
- 2. Since the crystal unit is a passive component, it is important to have appropriate circuit conditions. Please be sure to check the circuit conditions before using the crystal units, and ensure the necessary circuit margin, and confirm that the desired frequency is output. Moreover, please check the circuit conditions when using an existing crystal unit for another model or board. If the circuit conditions are not appropriate, there is a risk of oscillation stop or frequency deviation.
- 3. IN THE CASE OF THE FOLLOWING ITEMS, WE ARE NOT RESPONSIBLE FOR WARRANTY / COMPENSATION.
 - (1) WHEN PRODUCTS OF THIS SPECIFICATION ARE USED FOR EQUIPMENT RELATED TO HUMAN LIFE OR PROPERTY, IT IS THE RESPONSIBILITY OF THE CUSTOMER TO CONFIRM THE INFLUENCE ON THIS PRODUCT AND EQUIPMENT TO BE USED BEFOREHAND, CONDUCT NECESSARY SAFETY DESIGN (INCLUDING REDUNDANT DESIGN, MALFUNCTION PREVENTION DESIGN, etc.), AND PLEASE USE IT AFTER SECURING SUFFICIENT SAFETY OF EQUIPMENT.
 - 1. SAFETY-RELATED EQUIPMENT SUCH AS AUTOMOBILES, TRAINS, SHIPS, etc., OR EQUIPMENT DIRECTLY INVOLVED IN OPERATION
 - 2. AIRCRAFT EQUIPMENT
 - 3. SPACE EQUIPMENT
 - 4. MEDICAL EQUIPMENT
 - 5. MILITARY EQUIPMENT
 - 6. DISASTER PREVENTION / CRIME PREVENTION EQUIPMENT
 - 7. TRAFFIC LIGHT
 - 8. OTHER EQUIPMENT REQUIRING THE SAME PERFORMANCE AS THE ABOVE-MENTIONED EQUIPMENT
 - (2) IN CASES WHERE IT IS NOT INDICATED IN THE REQUESTED STANDARD AND IS USED UNDER CONDITIONS OF USE (INCLUDING CIRCUIT MARGIN etc.) THAT CAN NOT BE PREDICTED AT THE PRODUCTION STAGE.
 - (3) WHEN USING ULTRASONIC WELDING MACHINE. (THERE IS A POSSIBILITY THAT THE CHARACTERISTIC DEGRADATION IS CAUSED BY THE RESONANCE PHENOMENON OF THE PIEZOELECTORIC MATERIAL.(EXAMPLE; CRYSTAL PIECE))
 WE WILL NOT TAKE ANY RESPONSIBILITY FOR THE INFLUENCE OF THE CUSTOMERS' PROCESS.SO, PLEASE SUFFICIENTLY EVALUATE AT A SAMPLE STEP WHEN YOU USE ULTRASONIC WELDING MACHINE.
 - (4) USING RESIN MOLD MAY AFFECT THE PRODUCT CHARACTERISTIC.
 PLEASE MAKE SURE TO TELL OUR SALES CONTACT WHEN YOU USE RESIN MOLD. WE
 WILL PERFORM INDIVIDUAL CORRESPONDENCE ABOUT A DELIVERY SPECIFICATION AND
 AN EVALUATION METHOD. IN ADDITION, IF YOU USE RESIN MOLD WITHOUT CONTACTING
 US, AND CAUSES DAMAGES AGAINST A CUSTOMER OR A THIRD PARTY, WE WILL NOT BE
 LIABLE FOR THE DAMAGES AND OTHER RESPONSIBILITIES BECAUSE WE CONSIDER IT IS
 UNDER SELF-RESPONSIBILITY USING RESIN MOLD. WE WILL NOT TAKE ANY RESPONSIBILITY FOR THE INFLUENCE OF THE CUSTOMERS' PROCESS. PLEASE SUFFICIENTLY
 EVALUATE AT A SAMPLE STEP WHEN YOU USE RESIN MOLD.
 - (5) WHEN PERFORMING IMPROPER HANDLING THAT EXCEEDS THE GUARANTEED RANGE.

4. This product cannot be used for equipment related to the safety of automobiles or equipment directly involved in operation.(example: air bag, TPMS, engine control, steering control, brake control etc.)

Notes on storage

- 1. When storing the product in high temperature and high humidity condition for a long time, product characteristics (solderability etc.) and packaging condition may be deteriorated. Please store product at temperature + 5°C ~ + 35°C, humidity 85% RH or less. The product is an electronic component, so please do not storage and use, under a dewing state.
- 2. The product storage deadline is 12 months after delivery in unopened state. Please use within storage deadline. If you exceed storage deadline, please check the product characteristics etc, please use.

Handling of this document and other requests

Please refer to the "Site Guidance" on our website for the handling of information contained in this document. (https://www.ndk.com/en/terms/)