

Features

- Halogen Free Available Upon Request By Adding Suffix "-HF"
- High Efficiency
- Epoxy Meets UL 94 V-0 Flammability Rating
- Lead Free Finish/RoHS Compliant(Note 1) ("P" Suffix Designates Compliant. See Ordering Information)
- Planar Structure Die and Soft Recovery Characteristics

Maximum Ratings

- Operating Junction Temperature Range: -55°C to +175°C
- Storage Temperature Range: -55°C to +175°C
- Typical Thermal Resistance: 0.5°C/W Junction to Case

MCC Part Number	Device Marking	Maximum Recurrent Peak Reverse Voltage	Maximum RMS Voltage	Maximum DC Blocking Voltage
MUR30120PT	MUR30120PT	1200V	840V	1200V

Electrical Characteristics @ 25°C Unless Otherwise Specified

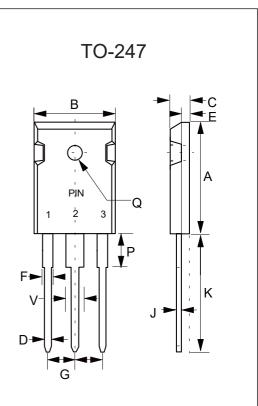
Average Rectified Forward Current (Rated VR-20Khz Square Wave) - 50% Duty Cycle	I _{F(AV)}	30A	T _C =110⁰C
Peak Forward Surge Current	I _{FSM}	100A	8.3ms,Half Sine
Maximum Instantaneous Forward Voltage	V _F	2.5V(Typ) 2.9V(Max) 2.6V(Max)	I _F =15A;TJ=25°C I _F =15A;TJ=25°C I _F =15A;TJ=125°C
Maximum Reverse Current At Rated DC Blocking Voltage	I _R	0.01mA 3.5mA	Tյ=25⁰C; Tյ=125⁰C
Maximum Reverse Recovery Time	T _{RR}	55ns	I _F =0.5A; I _R =1.0A; I _{RR} =0.25A

Note:1. High Temperature Solder Exemptions Applied, See EU Directive Annex 7a.

Internal Structure

PIN 1 • PIN 2 PIN 3 • CASE





DIM	INCHES		MM		NOTE
	MIN	MAX	MIN	MAX	NOTE
А	0.787	0.866	20.00	22.00	
В	0.598	0.638	15.20	16.20	
С	0.185	0.208	4.70	5.30	
D	0.035	0.059	0.90	1.50	
Е	0.059	0.094	1.50	2.40	
F	0.067	0.091	1.70	2.30	
J	0.019	0.031	0.48	0.80	
Κ	0.748	0.833	19.00	21.15	
Р	0.122	0.189	3.10	4.80	
Q	0.118	0.150	3.00	3.80	Φ
V	0.106	0.134	2.70	3.40	
G	0.197	0.224	5.00	5.70	



Curve Characteristics

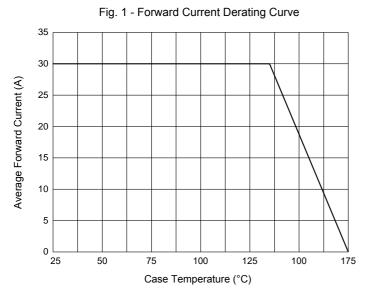
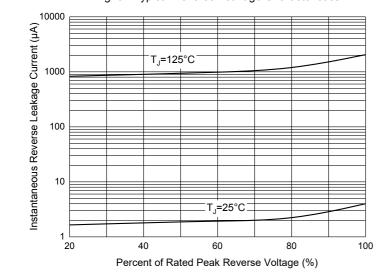


Fig. 3 - Typical Reverse Leakage Characteristics



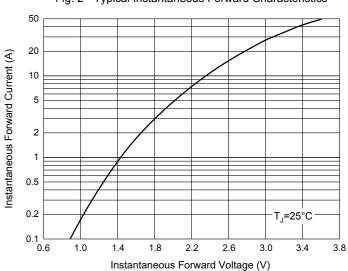


Fig. 2 - Typical Instantaneous Forward Characteristics



Ordering Information

Device	Packing		
Part Number-BP	Bulk:30pcs/Tube,360pcs/Box,1.8Kpcs/Carton		

Note : Adding "-HF" Suffix For Halogen Free, eg. Part Number-BP-HF

IMPORTANT NOTICE

Micro Commercial Components Corp. reserves the right to make changes without further notice to any product herein to make corrections, modifications, enhancements, improvements, or other changes. *Micro Commercial Components Corp*. does not assume any liability arising out of the application or use of any product described herein; neither does it convey any license under its patent rights, nor the rights of others. The user of products in such applications shall assume all risks of such use and will agree to hold *Micro Commercial Components Corp*. and all the companies whose products are represented on our website, harmless against all damages. *Micro Commercial Components Corp*. products are sold subject to the general terms and conditions of commercial sale, as published at

https://www.mccsemi.com/Home/TermsAndConditions.

LIFE SUPPORT

MCC's products are not authorized for use as critical components in life support devices or systems without the express written approval of Micro Commercial Components Corporation.

CUSTOMER AWARENESS

Counterfeiting of semiconductor parts is a growing problem in the industry. Micro Commercial Components (MCC) is taking strong measures to protect ourselves and our customers from the proliferation of counterfeit parts. MCC strongly encourages customers to purchase MCC parts either directly from MCC or from Authorized MCC Distributors who are listed by country on our web page cited below. Products customers buy either from MCC directly or from Authorized MCC Distributors are genuine parts, have full traceability, meet MCC's quality standards for handling and storage. **MCC will not provide any warranty coverage or other assistance for parts bought from Unauthorized Sources**. MCC is committed to combat this global problem and encourage our customers to do their part in stopping this practice by buying direct or from authorized distributors.