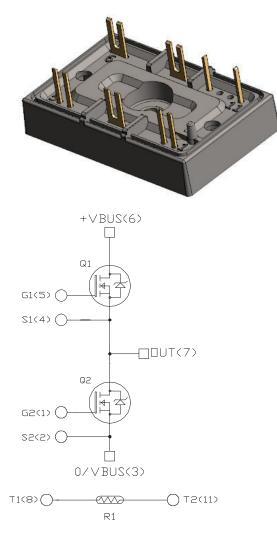
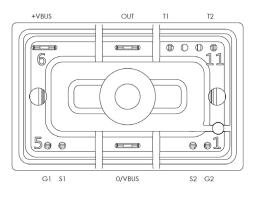


Phase Leg SiC MOSFET Power Module

Product Overview

The MSCSM120AM31TBL1NG device is a phase leg 1200V, 79A silicon carbide (SiC) MOSFET power module.





Note: All ratings at $T_J = 25$ °C, unless otherwise specified.

A CAUTION These devices are sensitive to electrostatic discharge. Proper handling procedures must be followed.

Features

The following are the key features of MSCSM120AM31TBL1NG device:

- SiC Power MOSFET
 - High speed switching
 - Low R_{DS(on)}
- Very low stray inductance
- Ultra-low weight and profile
- Kelvin source for easy drive
- Si_3N_4 substrate with thick copper for improved thermal performance
- Internal thermistor for temperature monitoring
- Extended temperature range

Benefits

The following are the benefits of MSCSM120AM31TBL1NG device:

- High efficiency converter
- Outstanding performance at high frequency operation
- Direct mounting to heatsink (isolated package)
- Low junction-to-heatsink thermal resistance
- Solderable terminals both for power and signal for easy PCB mounting
- Very integrated power conversion system
- Low profile
- RoHS Compliant

Application

The following are the applications of MSCSM120AM31TBL1NG device:

- · High reliability power systems
- High efficiency AC/DC and DC/AC converters
- Motor control

Electrical Specifications

1. Electrical Specifications

This section provides the electrical specifications of the MSCSM120AM31TBL1NG device.

1.1 SiC MOSFET Characteristics (Per SiC MOSFET)

The following table lists the absolute maximum ratings per SiC MOSFET of the MSCSM120AM31TBL1NG device.

Symbol Parameter **Maximum Ratings** Unit V_{DSS} Drain-Source voltage 1200 V Continuous drain current T_H = 25 °C 79 А I_D T_H = 80 °C 63 Pulsed drain current 160 I_{DM} -10/23 V V_{GS} Gate-Source voltage R_{DS(on)} Drain-Source ON resistance 31 mΩ T_H = 25 °C 310 W Power dissipation P_D

Table 1-1. Absolute Maximum Ratings

The following table lists the electrical characteristics per SiC MOSFET of the MSCSM120AM31TBL1NG device.

Symbol	Characteristic	Test Conditions		Min.	Тур.	Max.	Unit
I _{DSS}	Zero gate voltage drain current	V _{GS} = 0V; V _{DS} = 1200V	,	_	10	100	μΑ
R _{DS(on)}	Drain–Source on	V _{GS} = 20V	T _J = 25 °C	—	25	31	mΩ
	resistance	I _D = 40A	T _J = 175 °C	_	40	_	
V _{GS(th)}	Gate threshold voltage	$V_{GS} = V_{DS}; I_D = 3 \text{ mA}$		1.8	2.8		V
I _{GSS}	Gate–Source leakage current	V _{GS} = 20V; V _{DS} = 0V				150	nA

Table 1-2. Electrical Characteristics

The following table lists the dynamic characteristics per SiC MOSFET of the MSCSM120AM31TBL1NG device.

Table 1-3. Dynamic Characteristics

Symbol	Characteristic	Test Conditions	Min.	Тур.	Max.	Unit
C _{iss}	Input capacitance	V _{GS} = 0V	—	3020	—	pF
C _{oss}	Output capacitance	V _{DS} = 1000V	—	270	—	
C _{rss}	Reverse transfer capacitance	f = 1 MHz	-	25	_	
Qg	Total gate charge	$V_{GS} = -5V/20V$	—	232	—	nC
Q _{gs}	Gate-Source charge	V _{Bus} = 800V	—	41	_	
Q _{gd}	Gate-Drain charge	I _D = 40A	—	50	—	

Electrical Specifications

con	tinued						
Symbol	Characteristic	Test Conditions		Min.	Тур.	Max.	Unit
T _{d(on)}	Turn-on delay time	$V_{GS} = -5V/20V$			30	_	ns
Tr	Rise time	V _{Bus} = 600V			30	_	
T _{d(off)}	Turn-off delay time	I _D = 50A			50	_	
T _f	Fall time	$R_{G(on)} = 8\Omega$			25	_	
		$R_{G(off)} = 4.7\Omega$					
Eon	Turn-on energy	V _{GS} = -5V/20V	T _J = 150 °C	_	1.2	_	mJ
E _{off}	Turn-off energy	V _{Bus} = 600V	T _J = 150 °C	_	0.66	_	
		I _D = 50A					
		$R_{Gon} = 8\Omega$ $R_{Goff} = 4.7\Omega$					
R _{Gint}	Internal gate resistance			_	0.88	_	Ω
R _{thJH}	Junction-to-heatsink th	ermal resistance	λ = 3.4 W/mK	-	0.483	-	°C/W

The following table lists the body diode ratings and characteristics per SiC MOSFET of the MSCSM120AM31TBL1NG device.

Table 1-4. Bod	v Diode Ratings a	and Characteristics
	, Diodo itatingo t	

Symbol	Characteristic	Test Conditions	Min.	Тур.	Max.	Unit
V _{SD}	Diode forward voltage	V _{GS} = 0V; I _{SD} = 40A	_	4	_	V
		$V_{GS} = -5V; I_{SD} = 40A$		4.2		
t _{rr}	Reverse recovery time	I _{SD} = 40A; V _{GS} = -5V		90		ns
Q _{rr}	Reverse recovery charge	V _R = 800V; di _F /dt = 1000 A/µs		550		nC
I _{rr}	Reverse recovery current			13.5		А

Electrical Specifications

1.2 Thermal and Package Characteristics

The following table lists the thermal and package characteristics of the MSCSM120AM31TBL1NG device.

Symbol	Characteristic			Min.	Тур.	Max.	Unit
V _{ISOL}	RMS isolation voltage, any termin 50 Hz/60 Hz	nal to case t = 1 m	nin,	2500	_	—	V
TJ	Operating junction temperature ra	ange		-55		175	°C
T _{JOP}	Recommended junction temperation conditions	ture under switchi	ng	-55	_	T _{Jmax} –25	
T _{STG}	Storage case temperature			-55		125	
T _C	Operating case temperature			-55		125	
Torque	Mounting torque	To heatsink	M4	1.5		2	N.m
Wt	Package weight			_	13.5	_	g

The following table lists the temperature sensor NTC of the MSCSM120AM31TBL1NG device.

Table 1-6. Temperature Sensor NTC

Symbol	Characteristic		Min.	Тур.	Max.	Unit
R ₂₅	Resistance at 25 °C		—	50		kΩ
$\Delta R_{25}/R_{25}$	—		_	5		%
B _{25/85}	T ₂₅ = 298.15K			3952		К
ΔΒ/Β	—	T _C = 100 °C		4		%

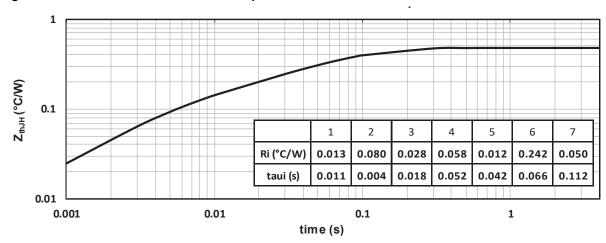
$$R_{T} = \frac{R_{25}}{\exp\left[B_{25/85}\left(\frac{1}{T_{25}} - \frac{1}{T}\right)\right]}$$
 T: Thermistor temperature
R_T: Thermistor value at T

Note: See APT0406—Using NTC Temperature Sensor Integrated into Power Module for more information.

Electrical Specifications

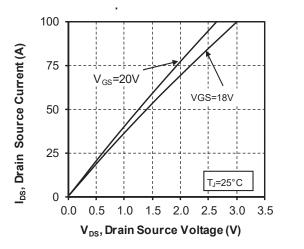
1.3 Typical SiC MOSFET Performance Curve

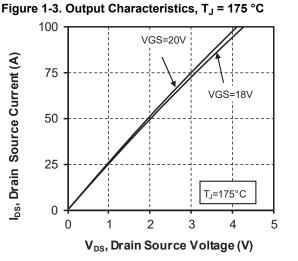
This section shows the typical SiC MOSFET performance curves of the MSCSM120AM31TBL1NG device.











Electrical Specifications

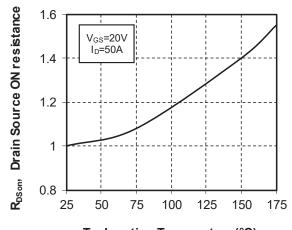
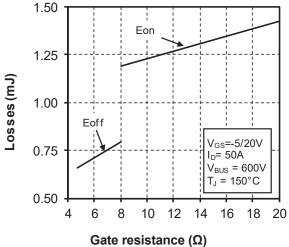
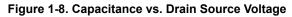


Figure 1-4. Normalized R_{DS(on)} vs. Temperature

T_J, Junction Temperature (°C)







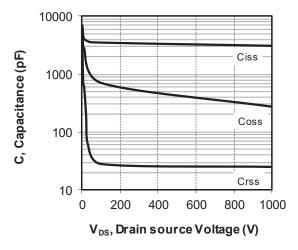


Figure 1-5. Transfer Characteristics

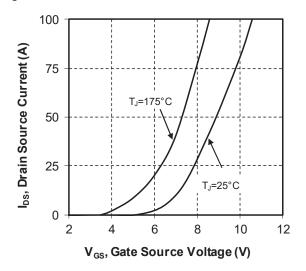
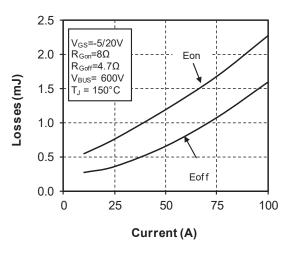
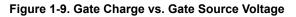
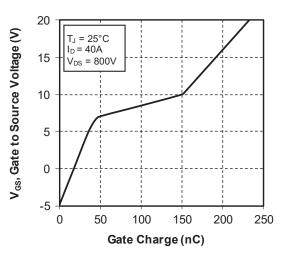


Figure 1-7. Switching Energy vs. Current







Electrical Specifications

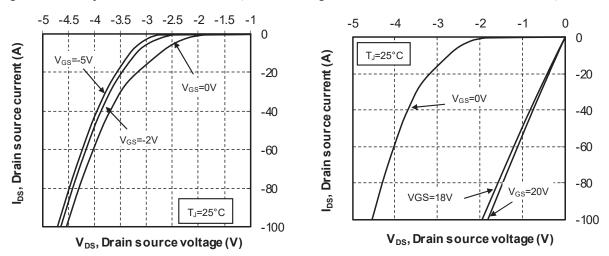
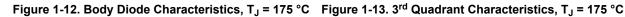
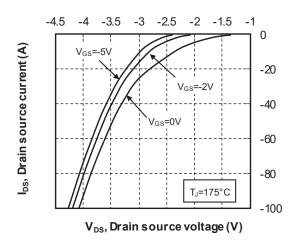
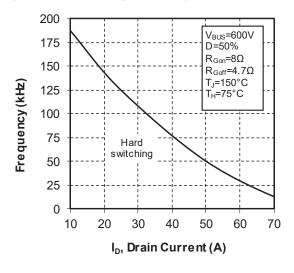


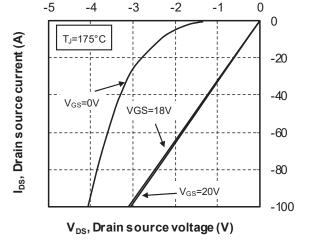
Figure 1-10. Body Diode Characteristics, T_J = 25 °C Figure 1-11. 3rd Quadrant Characteristics, T_J = 25 °C











Package Specifications

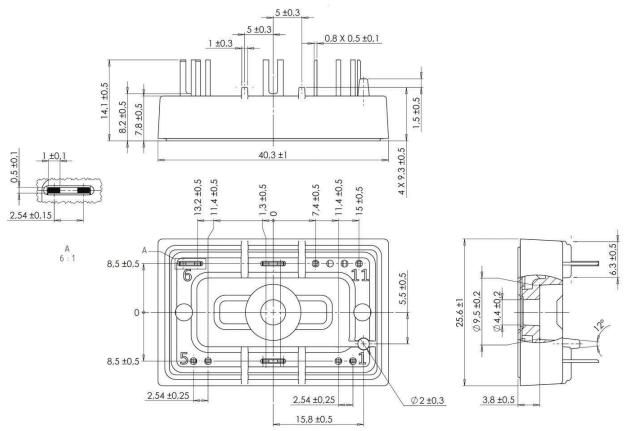
2. Package Specifications

The following section shows the package specification of the MSCSM120AM31TBL1NG device.

2.1 Package Outline

The following figure shows the package outline drawing of the MSCSM120AM31TBL1NG device. The dimensions in the following figure are in millimeters.

Figure 2-1. Package Outline Drawing



Note: See AN4306 - Mounting instructions for baseless power module for more information.

3. Revision History

Revision	Date	Description
Α	06/2022	Initial Revision

Microchip Information

The Microchip Website

Microchip provides online support via our website at www.microchip.com/. This website is used to make files and information easily available to customers. Some of the content available includes:

- **Product Support** Data sheets and errata, application notes and sample programs, design resources, user's guides and hardware support documents, latest software releases and archived software
- **General Technical Support** Frequently Asked Questions (FAQs), technical support requests, online discussion groups, Microchip design partner program member listing
- Business of Microchip Product selector and ordering guides, latest Microchip press releases, listing of seminars and events, listings of Microchip sales offices, distributors and factory representatives

Product Change Notification Service

Microchip's product change notification service helps keep customers current on Microchip products. Subscribers will receive email notification whenever there are changes, updates, revisions or errata related to a specified product family or development tool of interest.

To register, go to www.microchip.com/pcn and follow the registration instructions.

Customer Support

Users of Microchip products can receive assistance through several channels:

- Distributor or Representative
- Local Sales Office
- Embedded Solutions Engineer (ESE)
- Technical Support

Customers should contact their distributor, representative or ESE for support. Local sales offices are also available to help customers. A listing of sales offices and locations is included in this document.

Technical support is available through the website at: www.microchip.com/support

Microchip Devices Code Protection Feature

Note the following details of the code protection feature on Microchip products:

- · Microchip products meet the specifications contained in their particular Microchip Data Sheet.
- Microchip believes that its family of products is secure when used in the intended manner, within operating specifications, and under normal conditions.
- Microchip values and aggressively protects its intellectual property rights. Attempts to breach the code protection features of Microchip product is strictly prohibited and may violate the Digital Millennium Copyright Act.
- Neither Microchip nor any other semiconductor manufacturer can guarantee the security of its code. Code protection does not mean that we are guaranteeing the product is "unbreakable". Code protection is constantly evolving. Microchip is committed to continuously improving the code protection features of our products.

Legal Notice

This publication and the information herein may be used only with Microchip products, including to design, test, and integrate Microchip products with your application. Use of this information in any other manner violates these terms. Information regarding device applications is provided only for your convenience and may be superseded

by updates. It is your responsibility to ensure that your application meets with your specifications. Contact your local Microchip sales office for additional support or, obtain additional support at www.microchip.com/en-us/support/design-help/client-support-services.

THIS INFORMATION IS PROVIDED BY MICROCHIP "AS IS". MICROCHIP MAKES NO REPRESENTATIONS OR WARRANTIES OF ANY KIND WHETHER EXPRESS OR IMPLIED, WRITTEN OR ORAL, STATUTORY OR OTHERWISE, RELATED TO THE INFORMATION INCLUDING BUT NOT LIMITED TO ANY IMPLIED WARRANTIES OF NON-INFRINGEMENT, MERCHANTABILITY, AND FITNESS FOR A PARTICULAR PURPOSE, OR WARRANTIES RELATED TO ITS CONDITION, QUALITY, OR PERFORMANCE.

IN NO EVENT WILL MICROCHIP BE LIABLE FOR ANY INDIRECT, SPECIAL, PUNITIVE, INCIDENTAL, OR CONSEQUENTIAL LOSS, DAMAGE, COST, OR EXPENSE OF ANY KIND WHATSOEVER RELATED TO THE INFORMATION OR ITS USE, HOWEVER CAUSED, EVEN IF MICROCHIP HAS BEEN ADVISED OF THE POSSIBILITY OR THE DAMAGES ARE FORESEEABLE. TO THE FULLEST EXTENT ALLOWED BY LAW, MICROCHIP'S TOTAL LIABILITY ON ALL CLAIMS IN ANY WAY RELATED TO THE INFORMATION OR ITS USE WILL NOT EXCEED THE AMOUNT OF FEES, IF ANY, THAT YOU HAVE PAID DIRECTLY TO MICROCHIP FOR THE INFORMATION.

Use of Microchip devices in life support and/or safety applications is entirely at the buyer's risk, and the buyer agrees to defend, indemnify and hold harmless Microchip from any and all damages, claims, suits, or expenses resulting from such use. No licenses are conveyed, implicitly or otherwise, under any Microchip intellectual property rights unless otherwise stated.

Trademarks

The Microchip name and logo, the Microchip logo, Adaptec, AVR, AVR logo, AVR Freaks, BesTime, BitCloud, CryptoMemory, CryptoRF, dsPIC, flexPWR, HELDO, IGLOO, JukeBlox, KeeLoq, Kleer, LANCheck, LinkMD, maXStylus, maXTouch, MediaLB, megaAVR, Microsemi, Microsemi logo, MOST, MOST logo, MPLAB, OptoLyzer, PIC, picoPower, PICSTART, PIC32 logo, PolarFire, Prochip Designer, QTouch, SAM-BA, SenGenuity, SpyNIC, SST, SST Logo, SuperFlash, Symmetricom, SyncServer, Tachyon, TimeSource, tinyAVR, UNI/O, Vectron, and XMEGA are registered trademarks of Microchip Technology Incorporated in the U.S.A. and other countries.

AgileSwitch, APT, ClockWorks, The Embedded Control Solutions Company, EtherSynch, Flashtec, Hyper Speed Control, HyperLight Load, Libero, motorBench, mTouch, Powermite 3, Precision Edge, ProASIC, ProASIC Plus, ProASIC Plus logo, Quiet- Wire, SmartFusion, SyncWorld, Temux, TimeCesium, TimeHub, TimePictra, TimeProvider, TrueTime, and ZL are registered trademarks of Microchip Technology Incorporated in the U.S.A.

Adjacent Key Suppression, AKS, Analog-for-the-Digital Age, Any Capacitor, AnyIn, AnyOut, Augmented Switching, BlueSky, BodyCom, Clockstudio, CodeGuard, CryptoAuthentication, CryptoAutomotive, CryptoCompanion, CryptoController, dsPICDEM, dsPICDEM.net, Dynamic Average Matching, DAM, ECAN, Espresso T1S, EtherGREEN, GridTime, IdealBridge, In-Circuit Serial Programming, ICSP, INICnet, Intelligent Paralleling, IntelliMOS, Inter-Chip Connectivity, JitterBlocker, Knob-on-Display, KoD, maxCrypto, maxView, memBrain, Mindi, MiWi, MPASM, MPF, MPLAB Certified logo, MPLIB, MPLINK, MultiTRAK, NetDetach, Omniscient Code Generation, PICDEM, PICDEM.net, PICkit, PICtail, PowerSmart, PureSilicon, QMatrix, REAL ICE, Ripple Blocker, RTAX, RTG4, SAM-ICE, Serial Quad I/O, simpleMAP, SimpliPHY, SmartBuffer, SmartHLS, SMART-I.S., storClad, SQI, SuperSwitcher, SuperSwitcher II, Switchtec, SynchroPHY, Total Endurance, Trusted Time, TSHARC, USBCheck, VariSense, VectorBlox, VeriPHY, ViewSpan, WiperLock, XpressConnect, and ZENA are trademarks of Microchip Technology Incorporated in the U.S.A. and other countries.

SQTP is a service mark of Microchip Technology Incorporated in the U.S.A.

The Adaptec logo, Frequency on Demand, Silicon Storage Technology, and Symmcom are registered trademarks of Microchip Technology Inc. in other countries.

GestIC is a registered trademark of Microchip Technology Germany II GmbH & Co. KG, a subsidiary of Microchip Technology Inc., in other countries.

All other trademarks mentioned herein are property of their respective companies.

[©] 2022, Microchip Technology Incorporated and its subsidiaries. All Rights Reserved.

ISBN: 978-1-6683-0811-0

Quality Management System

For information regarding Microchip's Quality Management Systems, please visit www.microchip.com/quality.



Worldwide Sales and Service

MERICAS	ASIA/PACIFIC	ASIA/PACIFIC	EUROPE
Corporate Office	Australia - Sydney	India - Bangalore	Austria - Wels
355 West Chandler Blvd.	Tel: 61-2-9868-6733	Tel: 91-80-3090-4444	Tel: 43-7242-2244-39
Chandler, AZ 85224-6199	China - Beijing	India - New Delhi	Fax: 43-7242-2244-393
el: 480-792-7200	Tel: 86-10-8569-7000	Tel: 91-11-4160-8631	Denmark - Copenhager
ax: 480-792-7277	China - Chengdu	India - Pune	Tel: 45-4485-5910
echnical Support:	Tel: 86-28-8665-5511	Tel: 91-20-4121-0141	Fax: 45-4485-2829
ww.microchip.com/support	China - Chongqing	Japan - Osaka	Finland - Espoo
Veb Address:	Tel: 86-23-8980-9588	Tel: 81-6-6152-7160	Tel: 358-9-4520-820
ww.microchip.com	China - Dongguan	Japan - Tokyo	France - Paris
tlanta	Tel: 86-769-8702-9880	Tel: 81-3-6880- 3770	Tel: 33-1-69-53-63-20
uluth, GA	China - Guangzhou	Korea - Daegu	Fax: 33-1-69-30-90-79
el: 678-957-9614	Tel: 86-20-8755-8029	Tel: 82-53-744-4301	Germany - Garching
ax: 678-957-1455	China - Hangzhou	Korea - Seoul	Tel: 49-8931-9700
ustin, TX	Tel: 86-571-8792-8115	Tel: 82-2-554-7200	Germany - Haan
el: 512-257-3370	China - Hong Kong SAR	Malaysia - Kuala Lumpur	Tel: 49-2129-3766400
oston	Tel: 852-2943-5100	Tel: 60-3-7651-7906	Germany - Heilbronn
estborough, MA	China - Nanjing	Malaysia - Penang	Tel: 49-7131-72400
el: 774-760-0087	Tel: 86-25-8473-2460	Tel: 60-4-227-8870	Germany - Karlsruhe
ax: 774-760-0088	China - Qingdao	Philippines - Manila	Tel: 49-721-625370
hicago	Tel: 86-532-8502-7355	Tel: 63-2-634-9065	Germany - Munich
asca, IL	China - Shanghai	Singapore	Tel: 49-89-627-144-0
el: 630-285-0071	Tel: 86-21-3326-8000	Tel: 65-6334-8870	Fax: 49-89-627-144-44
ax: 630-285-0075	China - Shenyang	Taiwan - Hsin Chu	Germany - Rosenheim
allas	Tel: 86-24-2334-2829	Tel: 886-3-577-8366	Tel: 49-8031-354-560
ldison, TX	China - Shenzhen	Taiwan - Kaohsiung	Israel - Ra'anana
l: 972-818-7423	Tel: 86-755-8864-2200	Tel: 886-7-213-7830	Tel: 972-9-744-7705
ax: 972-818-2924	China - Suzhou	Taiwan - Taipei	Italy - Milan
etroit	Tel: 86-186-6233-1526	Tel: 886-2-2508-8600	Tel: 39-0331-742611
ovi, MI	China - Wuhan	Thailand - Bangkok	Fax: 39-0331-466781
el: 248-848-4000	Tel: 86-27-5980-5300	Tel: 66-2-694-1351	Italy - Padova
ouston, TX	China - Xian	Vietnam - Ho Chi Minh	Tel: 39-049-7625286
l: 281-894-5983	Tel: 86-29-8833-7252	Tel: 84-28-5448-2100	Netherlands - Drunen
dianapolis	China - Xiamen	161. 04-20-3440-2100	Tel: 31-416-690399
oblesville, IN	Tel: 86-592-2388138		Fax: 31-416-690340
el: 317-773-8323	China - Zhuhai		Norway - Trondheim
ax: 317-773-5453	Tel: 86-756-3210040		Tel: 47-72884388
ax: 317-773-5453	1el. 00-750-5210040		Poland - Warsaw
			Tel: 48-22-3325737
os Angeles ssion Viejo, CA			Romania - Bucharest
l: 949-462-9523			Tel: 40-21-407-87-50
nx: 949-462-9608			Spain - Madrid
il: 951-273-7800			Tel: 34-91-708-08-90
aleigh, NC			Fax: 34-91-708-08-91
l: 919-844-7510			Sweden - Gothenberg
ew York, NY			Tel: 46-31-704-60-40
l: 631-435-6000			Sweden - Stockholm
an Jose, CA			Tel: 46-8-5090-4654
el: 408-735-9110			UK - Wokingham
el: 408-436-4270			Tel: 44-118-921-5800
anada - Toronto			Fax: 44-118-921-5820
l: 905-695-1980			