FA-3625A1-C SHOCK ABSORBER - ADJUSTABLE

Bansbach easylift



SPECIFICATIONS							
Model	Stroke mm	Max Energy Absorption J(kgf⋅m)	Max Equiv. Mass kg(kgf)	Range Impact m/s	Rate		
FA-3625A1-C	25	200(20.4)	2000(2000)	0.3~	1		
COMMON SPECIFICATIONS							
Max Drag N(kgf)	Max Cycle Rate cycle/min	Max Energy Absorption per min. J/min(kgf∙m/min)	Recovering Power of Piston Rod N(kgf)	Operating Temp. C°	Mass g		
25000(2551)	30	1500(153)	100(10.2) or lower	-5~70	780		

PRECAUTIONS FOR USE

- Do not use this product without carefully reading the attached owner's manual.
- Ensure that an external stopper (Stopper nut OP-020M36) is also used.
- Do not turn the oil inlet screw located at the bottom of the main unit.
- Ensure that sufficient mounting strength is secured for this product. (As a guideline, it should be 2 to 3 times the maximum drag listed in the catalogue.)
- Do not use this product in a vacuum or a location where it may come in contact with oil.
- Ensure that an eccentric load is not applied to the soft absorber. (Allowable eccentric angle: within ±2.5°)

ADJUSTMENT METHOD

- To adjust, turn the adjustment knob located at the bottom of the main unit.
- Because the adjustment can be done in an analog manner, a value between two integers on the indicator can be set.
- Once the adjustment is complete, secure with a lock screw using a hex wrench.

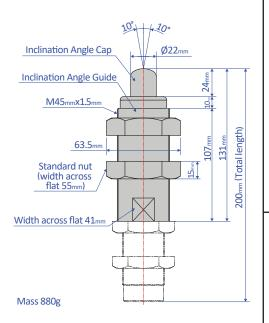
ABSORPTION CHARACTERISTICS

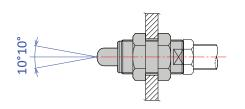
Orifice type	Single-orifice type	Absorption characteristics
Model number	FA-3625A1-C	Resistance
Application	For low speed	Stroke

OPTIONAL PARTS

Eccentric angle adaptor OP-010M3625

- Screw an inclination angle adapter in the main unit until the backlash between the inclination angle cap and the piston rod is eliminated, and securely tighten the nut for the main unit at that position.
- For an inclination angle 2.5°≤.
- The inclination angle guide can be used as a stopper as well.
- The soft absorber cannot be used with an optional urethane cap on.
- The maximum inclination angle for use with inclination angle adapter is ± 10°
- The caps and the guides for inclined use are not unbundled.

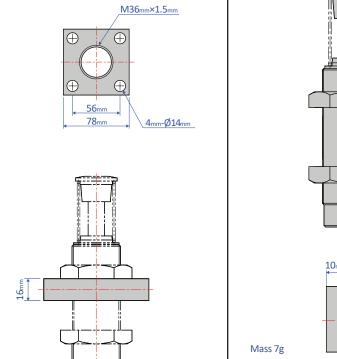




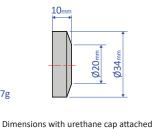
Note: Material of cap for eccentric angle: Metal

Square flange OP-040UB

 Once the attachment site is determined, use the main unit's nut to securely fasten in place.



Ø34mm

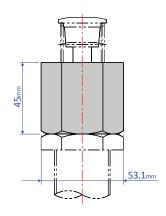


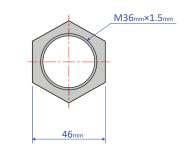
Stopper nut OP-020M36

 Adjust so that it stops 1 mm before the stroke end, and fasten with the main unit's nut until secured.

Mass 566g

OP-020M36





Mass 291g

Note: When attaching, make sure that the side without a bearing chamfer is the impact surface.

Standard nuts are sold separately as well - M36 Nut

Urethane cap OP-090M36B