

POWER TRANSFORMER Chassis Mount: Single Secondary

F-258U

Electrical Specifications (@25C)

1. Maximum Power: 160.0 VA 2. Primary: 115V 50/60 Hz

3. Secondary: 20.0VCT @ 8.0 Amps

4. Voltage Regulation: 10 % TYP @ full load to no load 5. Temperature Rise: 35C TYP (45C MAX allowed)

Description:

The F-258U is part of a series which has a long history of reliable service in the field, made from a proven design and constructed with UL recognized materials.

Construction:

Wound on a single channel nylon bobbin. Materials are UL recognized, Class B (130 $^{\circ}$ C) rated.

Safety:

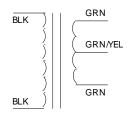
These products are 100% hipot tested with an insulation of 1500V between primary and secondary windings as well as between the primary / secondary windings and the core.

Dimensions:

Dimensions:			Units: In inches	
Α	В	С	D	Е
3.750	3.125	3.50	2.50	2.875

Weight: 6.40 lbs

Schematic:



Connections:

Transformer is provided with 7" (178mm) long, 0.25" (6mm) stripped and tinned, stranded UL 1015 lead wire. Primaries are 22 AWG, Secondaries are 14 AWG.

Primary: Black to Black **Secondary:** Green to Green

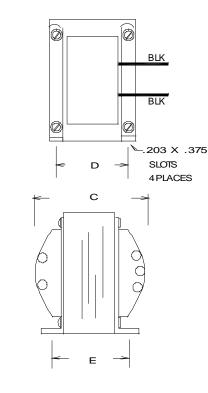
RoHS Compliance: As of manufacturing date February 2016, all standard products meet the requirements of 2015/863/EU, known as the RoHS 3 initiative.

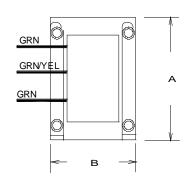
* Upon printing, this document is considered "uncontrolled". Please contact Triad Magnetics' website for the most current version.



460 Harley Knox Blvd. Perris. California 92571







Publish Date: May 1, 2023