

### **POWER TRANSFORMER Chassis Mount: Single Secondary**

# **F-18X**

#### **Electrical Specifications (@25C)**

- 1. Maximum Power: 37.8 VA
- 2. Primary: 115V 50/60 Hz
- 3. Secondary: 6.3VCT @ 6.0 Amps
- 4. Voltage Regulation: 15 % TYP @ full load to no load
- 5. Temperature Rise: 35C TYP (45C MAX allowed)

#### **Description:**

The F-18X is part of a series which has a long history of reliable service in the field, made from a proven design and constructed with UL recognized materials.

#### **Construction:**

Wound on a single channel nylon bobbin. Materials are UL recognized, Class B (130° C) rated.

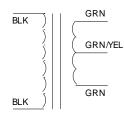
#### Safety:

These products are 100% hipot tested with an insulation of 1500V between primary and secondary windings as well as between the primary / secondary windings and the core.

<b>Dimensions:</b>		Units: In inches	
А	В	С	D
2.593	4.00	2.250	3.562

Mounting Hole Diameter: 0.187 in Weight: 2.30 lbs

#### Schematic:



#### **Connections:**

Transformer is provided with 7" (178mm) long, 0.25" (6mm) stripped and tinned, stranded UL 1015 lead wire. Primaries are 22 AWG, Secondaries are 18 AWG.

## Primary: Black to Black Secondary: Green to Green

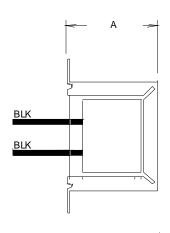
**RoHS Compliance:** As of manufacturing date February 2016, all standard products meet the requirements of 2015/863/EU, known as the RoHS 3 initiative.

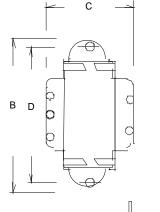
\* Upon printing, this document is considered "uncontrolled". Please contact Triad Magnetics' website for the most current version.

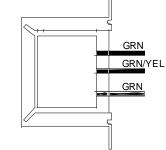
Web: www.TriadMagnetics.com Phone 951-277-0757 Fax 951-277-2757

460 Harley Knox Blvd. Perris, California 92571









Publish Date: April 28, 2023