

POWER TRANSFORMER Chassis Mount: Single Secondary

F-119X

Electrical Specifications (@25C)

1. Maximum Power: 4.02 VA 2. Primary: 115V 50/60 Hz

3. Secondary: 26.8VCT @ 0.150 Amps

4. Voltage Regulation: 25 % TYP @ full load to no load 5. Temperature Rise: 35C TYP (45C MAX allowed)

Description:

The F-119X is part of a series which has a long history of reliable service in the field, made from a proven design and constructed with UL recognized materials.

Construction:

Wound on a single channel nylon bobbin. Materials are UL recognized, Class B (130 $^{\rm o}$ C) rated.

Safety:

These products are 100% hipot tested with an insulation of 1500V between primary and secondary windings as well as between the primary / secondary windings and the core.

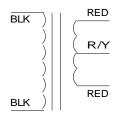
Dimensions: Units: In inches

А	В	С	D
1.375	2.375	1.50	2.00

Mounting Hole Diameter: 0.187 in

Weight: 0.45 lbs

Schematic:



Connections:

Transformer is provided with 7" (178mm) long, 0.25" (6mm) stripped and tinned, stranded 22 AWG, UL1015 lead wire.

Primary: Black to Black Secondary: Red to Red

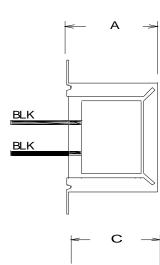
RoHS Compliance: As of manufacturing date February 2016, all standard products meet the requirements of 2015/863/EU, known as the RoHS 3 initiative.

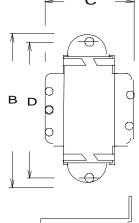
* Upon printing, this document is considered "uncontrolled". Please contact Triad Magnetics' website for the most current version.

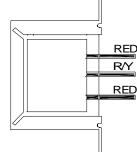


460 Harley Knox Blvd. Perris. California 92571









Publish Date: April 27, 2023