

#### PRODUCT DESCRIPTION

The high-efficiency performance of the Hatch **ELP14-UNV-K** LED Emergency Driver meets California Energy Commission (CEC) Title 20 efficiency requirements and is certified in the CA Title 20 Appliance Efficiency Database. Hatch **ELP14-UNV-K** allows an LED lighting fixture to be used for normal and emergency operation. In the event of a power failure, the **ELP14-UNV-K** switches to emergency mode and operates the existing fixture for a minimum of 90 minutes. All of the LED Emergency Drivers in the Hatch line include a test switch with integrated charge indicator and are UL Listed for field or factory installation.

#### **BENEFITS**

- Certified in CA TITLE 20 Appliance Efficiency Database
- Energy efficient LiFePO<sub>4</sub> Battery
- · UL Listed for field and factory installation
- For use with emergency only fixtures as well as new and existing fixtures.
- · Two-piece design for added flexibility

#### **FEATURES**

- UL 924 LISTED for US and Canada
- · Class 2 Compliant
- UL Listed for field and factory installation
- Separate, energy efficient LiFePO<sub>4</sub> battery
- · Includes test switch and integrated charge indicator
- For use with switched or unswitched fixtures
- 5-Year Warranty
- Meets requirements for CEC Compliance
- · Suitable for damp locations
- Includes installation guide and luminaire modification label
- For use with surface mounts or recessed type IC or non-IC products listed to UL standards.

# 14W CONSTANT POWER LED EMERGENCY DRIVER

**ELP14-UNV-K** 



## APPROVALS / CERTIFICATIONS









## **SPECIFICATIONS**

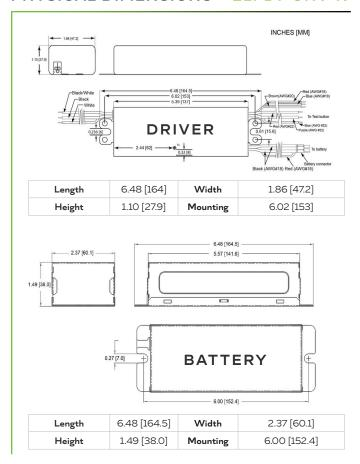
Input Voltage	120-277VAC ± 10%		
Frequency	50/60Hz 20-60 VDC* Class 2		
Output Voltage			
Output Current	700mA @ 20Vdc 241mA @ 58Vdc		
Output Power	14W (constant)		
Power Factor	>0.9		
Emergency Operation	90 Minutes		
Recharge Time	24 hours		
Operating Temp.	0 to 55°C		
Max Case Temp. (Driver)	75°C		
Max Amb. Temp. (Battery)	55°C		
Case Material	Metal		
Battery	LifePO <sub>4</sub> 12.8Vdc		
Charging Current	307mA		
EMI	FCC, 47CFR Part 15		
Protections	Over Voltage, Short Circuit Over Current, Over Temp		

<sup>\*</sup>The output power is valid for output voltage less than or equal to 58V, above that power will drop.

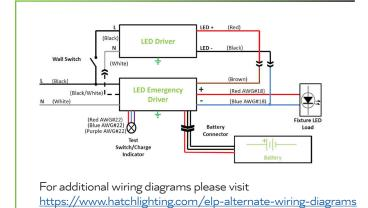
 $\label{product} \mbox{Product specifications are subject to change without notice.}$ 



## PHYSICAL DIMENSIONS - ELP14-UNV-K



## WIRING DIAGRAM



## **ONE-PIECE CONFIGURATION AVAILABLE**



See specification sheet for ELP14-2060-UNV Features an integrated LifePO $_4$  Battery for added installation flexibility.

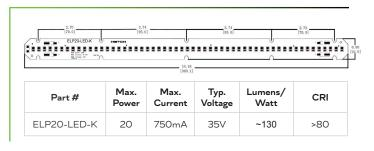
#### WIRING INFORMATION

Input	12", Black(L), White (N), #18AWG
Output	24", Red(+), Blue (-) #18AWG
LED Driver (N)	12", Black/White #18AWG
LED Driver (+)	24" Brown, #20AWG
Battery Connection	24", Red, Black #18AWG
Test Switch Connections	24", Red, Blue, Purple #22 AWG

### PACKAGING INFORMATION

Package Weight	2.5 lbs			
Quantity	12 pc/carton			
INCLUDES				
LED Emergency Driver	1	LiFePO <sub>4</sub> Battery	1	
Wall Plate	1	Tek Screws	6	
Luminaire Mod. Label	1	Test Button	1	
Screw Wire Connectors	3	Installation Guide	1	
Wall Plate Screws	2			

#### **OPTIONAL LED MODULE**



## **TEST SWITCH**

