

# EGU.2M.308.XLN

# **SUMMARY**

#### # Wires

Low voltage

8



Image is for illustrative purpose only

Series	2M				
Termination type	Female print PCB				
IP rating	68 mated (mating interface)				
AWG wire size	0.00 - 0.00				
Cable Ø	0.00 - 0.00 mm				
Status	Active				
Matching parts	FMU.2M.308.XLC				

### Download

Request a quote PCB Eagle Pattern PCB Altium Pattern PCB KiCad Pattern Catalog

# **TECHNICAL DETAILS**

#### **Mechanics**

Shell Style/Model	EG*: Fixed receptacle, nut fixing, for printed circuit				
Keying	3 keys (beta=130, gamma=100, plug: male contacts, receptacle: female contacts)				
Housing Material	Aluminium (nickel plated [SAE AMS QQ N 290], anthracite color) shell and nut, other pieces bronze/brass				
Weight	6.12 g				
Performance					
Configuration	2M.308 : 8 Low Voltage				
Insulator	L: PEEK				
Rated Current	10 Amps				
Specifications					

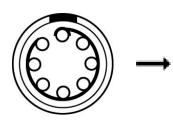
Contact Type: Print (straight) Contact Dia.: 0.9 mm (0.035in) R (max): 4.8 mOhm Test voltage (kV rms) Contact-contact: 1.95 Test voltage (kV rms) Contact-shell: 1.1

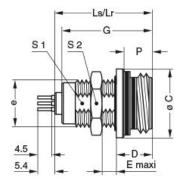
#### Others

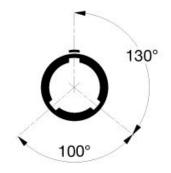
LEMO products and services are provided "as is". LEMO makes no warranties or representations with regard to LEMO product & services or use of them, express, implied or statutory, including for accuracy, completeness, or security. The user is fully responsible for his products and applications using LEMO components.

Endurance (Shell): 3000 mating cycles Temp (min / max): -20°C / +200°C Humidity (max): 21 days at 95% Gunfire vibration: 25 Hz - 2000 Hz, 3 axis (Apache helicopter) Vibration-Sine: 30 g, 3 axes, 12 hr [10 Hz - 2000 Hz] Vibration-Random: 37.8 g rms - 3 axes, 4 hr amb [50 Hz - 2000 Hz] Shock Resistance: 300 g [ 3 ms] Lighting strike EIA 364-75: 10K amps - 6 times Thermal shock: 5 cycles: -65°C to +150°C EMI Shielding EIA 364-66A: >= 80 dB (1 GHz), >=70 dB (3 GHz), >= 58 dB (6 GHz), >= 40 dB (10 GHz) Salt Spray Corrosion: max. 48 hr

## DRAWINGS







#### Dimensions

	С	D	E	G	Lr	Ls	Р	S1	S2	e
mm.	17.2	6.8	4.5	16.8	18.3	18.3	5.3	12.5	17	M14x1.0
in.	0,68	0,27	0,18	0,66	0,72	0,72	0,21	0,49	0,67	

### **RECOMMENDED BY LEMO**

Tools

LEMO products and services are provided "as is". LEMO makes no warranties or representations with regard to LEMO product & services or use of them, express, implied or statutory, including for accuracy, completeness, or security. The user is fully responsible for his products and applications using LEMO components.

LEMO products and services are provided "as is". LEMO makes no warranties or representations with regard to LEMO product & services or use of them, express, implied or statutory, including for accuracy, completeness, or security. The user is fully responsible for his products and applications using LEMO components.