





ULP (ULTRA-LOW-POWER) WIRELESS IOT VIBRATION SENSOR





USER GUIDE



QUICK START



MECHANICAL DRAWING



STEP FILE



MOTT TOOLKET FOR IOT SENSOR










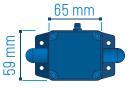














MAIN FEATURES



• ULP (Ultra Low Power) Wifi technology



• Embedded data logger: up to 5 million data points (with events dating)



 High precision accelerometer (measurement range ±2q) with FFT, PPV (Peak-Particle Velocity) and Amplitude calculations



 Waterproof (IP67|NEMA 6) and Rugged aluminum casing,



• Over the Air Firmware upgrade via WIFI



Virtual Inclinometer



 USB 2.0 link for device configuration (including firmware upgrade)



 Store and Forward+: lossless data transmission



 Excellent radio link relying on the radio antenna diversity designed by Beanair®



• IOT Ready: integrates MQTT data exchange, an open-source Internet of Things (IOT) protocol



- Smart and Flexible power supply :
- Internal Rechargeable Lithium Battery (780 mAh)
- External 5VDC power supply compatible with both USB power and solar energy harvesting

Date: 15/08/2023 Document version: V2.3





APPLICATIONS





Ground Vibration Monitoring



AN OPEN-STANDARD & INDUSTRIAL WIFI TECHNOLOGY


- ULP (Ultra Low power) Wifi IEEE 802.11 b/g/n
- Lower total cost of ownership-works with existing access points
- Large installed base and consequent broad-based familiarity with configuration, use and troubleshooting at the physical and link layers
- Easy provisioning & IT friendly: our ULP wifi sensors use IP-over-Ethernet networking environment







MOTT | OPEN-STANDARD INTERNET OF THINGS PROTOCOL.



EHR-AUXILIARY POWER SUPPLY COMPATIBLE WITH SOLAR ENERGY HARVESTING 8-24VDC



A RELIABLE WIFI TECHNOLOGY THANKS TO OUR "STORE AND FORWARD+" FUNCTION



The store and forward technique works by storing the message transmitted by the BeanDevice® Wilow (wireless DAQ/sensor) to a Wifi access point/ Wifi receiver. If the message is not received due to a network disruption, it will be retransmitted on the next transmission cycle. This technique allows to bring a lossless data transmission.

User can also enable the Hard real-time option; i.e. the message must be received by the Wifi Access Point/Wifi Receiver within the confines of a stringent deadline. It is automatically deleted if it failed to reach its destination within the allotted time span





TECHNICAL SPECIFICATIONS

PRODUCT REFERENCE

BND-WILOW-WIFI-AX3D-MR-MO-EXPWR

MR - Measurement Range:	MO - Mounting option	EXPWR -Auxiliary External Power supply
2G: ±2g measurement range	BR - 90° Mounting bracket	
	M - Magnetic Mounting	EHR - Power supply compatible with solar energy harvesting 8-24VDC

Example 1: BND-WILOW-WIFI-AX3D-2G-BR

ULP WIFI accelerometer with ±2g range with 90° Mounting bracket Example 2: BND-WILOW-WIFI-AX3D-2G-M
ULP WIFI accelerometer with ±2g range with magnetic mounting

MAIN ACCELEROMETER SPECIFICATIONS	
Accelerometer technology	High precision accelerometer based on MEMS technology
measurement range	±2g
Sensitivity	660 mV/g
Typical non-linearity	±0.1% FS
Analog to Digital converter	24-bit delta-sigma with temperature compensation Synchronous measurement channel. Data are transmitted in 12-bits format for better network management
Sensor frequency response (-3 dB)	DC to 800 Hz
Maximum sampling rate	2 kSPS per axis
Noise spectral density	45 μg/ √Hz
Zero-g Offset Variation from RT over Temp	±0.2 mg/°C
Sensitivity Variation from RT over Temp	±0.01 %/°C (XY), ±0.02 %/°C (Z)
Offset Ratiometric Error	4mg
Sensitivity Ratiometric Error	±1.25 % (X-Y), ±0.2 % (Z)
Cross Axis Sensitivity	0.02
Onboard temperature sensor	Range -40°C to +65°C, accuracy ±1°C
Anti-aliasing Hardware filter	Butterworth 2th order filter
Calibration	Factory calibrated with calibration settings backed up on the sensor Flash memory. Calibration method used: Back-to-back calibrated with a reference sensor. Sensors can be re-calibrated by the user.





ADVANCED VIBRATION ANALYSIS TOOL (AVAILABLE ON BEANSCAPE® WILOW® PREMIUM AND RA)	
Software Filter	Low-Pass Infinite Impulse Response Filter (IIR)
Fast Fourrier Transform (FFT)	 Online and Offline FFT FFT Window Type (offline FFT only): Recangular/Hamming/Hann/Blackman/Blackman Harris/ Gaussian/Kaiser/Taylor/Triangular/Flattop/Bartlett Hann Automatic FFT Report (Email Transmission) Configurable Number of FFT points, 128 to 32768 points
Peak Particle de Velocity (PPV)	Available only on the BeanDevice® Wilow® AX-3D with ±2g of range: • PPV Log file (Email Transmission) • Automatic DIN4150-3 report (Email Transmission)
Displacement measurement	Available only on the BeanDevice® Wilow® AX-3D with ±2g of range

REMOTE CONFIGURATION PARAMETERS	
Data Acquisition mode	 Low Duty Cycle Data Acquisition (LDCDA) Mode: 1s to 24 hour
(SPS = sample per second)	 Alarm -Low duty cycle: 1s to 24 hour Streaming mode: 100 SPS by default Streaming with event-trigger (SET) Mode: 100 SPS by default
Sampling Rate (in streaming mode)	Minimum: 1 SPS per axis Maximum: 2 kSPS per axis
Alarm Threshold	High and Low Levels alarms
Power Mode	Battery Saver & Active power modes

RF SPECIFICATIONS	
Wireless Protocol Stack	IEEE 802.11 b/g/n
WSN Topology	Point-to-Point / Star / Cluster-Tree
Crypto Engine	WPA2, WPS2
Data rate	UDP: 16 Mbps TCP: 13 Mbps
RF Characteristics	ISM 2.4GHz. Antenna diversity designed by Beanair®
TX Power	18 dBm @ 1 DSSS 14.5 dBm @ 54 OFDM
Rx Sensitivity	-95.7 dBm @1 DSSS -74.0 dBm @54 OFDM
Maximum Radio Range	200m (L.O.S), Radio range be extended by adding Wifi Bridge/Repeater
Antenna	Antenna diversity: 2 omnidirectional antenna with a gain of 2.8 dBi
OTA	Over the air firmware upgrade via WIFI





USB SPECIFICATIONS	
USB standard	USB 2.0
Data Rate	Full speed operation(12MB/s)
Related functions	Firmware updateWifi & system configuration

EMBEDDED DATA LOGGER	
Storage Capacity	up to 5 million data points
Wireless data downloading	3 minutes to download the full memory (average time)

ENVIRONMENTAL AND MECHANICAL	
Casing	Aluminum casing Dimensions in mm (LxWxH):35x59x65 mm without antenna & eyelet, Weight (with internal battery, w/o mounting option): 220g
IP NEMA Rating	IP67 Nema 6
Shock resistance	100g during 50 ms
Operating Temperature	-40 °C to +65 °C
Norms & Radio Certifications	 CE Labelling Directive R&TTE (Radio) ETSI EN 300 328(Europe) FCC (North America) ARIB STD-T66 Ver. 3.6 (Japan) ROHS - Directive 2002/95/EC

POWER SUPPLY	
Rechargeable battery	High density Lithium-Ion rechargeable battery with a capacity of 900 mAh
Integrated battery charger	Integrated Lithium-ion battery charger with high precision battery monitoring
Battery Life	see Battery life table herefater and battery life simulation toolkit available on our website
External power supply	 USB Power supply 5V Optional auxiliary external Power Supply: 8VDC to 24VDC compatible with solar energy harvesting

INCLUDED ACCESSORIES	
M8 plastic cap	1pcs, Ref: WL-PC
M8 to USB cable	1pcs M8-6pins to USB Cable, 2 meters length. Ref: WL-CBL-M8-6P-USB-2M
Magnet for power on/power off	1pcs Magnet. Ref: WL-MGN
Wall mounting kit	4 pcs M5 screws+ Locknut. Ref: WL-WIFI-SCMKIT





OPTIONAL ACCESSORIES AND SERVICES		
Power-supply	Wall plug-in, Switchmode power Supply 12V @ 1,25A with USB plug. Provided with power adapter: North America/Japan/China or Europe or UK or Australia REF: WL-USB-5V-PWR	
M8 Cable	M8-6Pins Cable, Waterproof (IP67) and shielded cable, cable length: • 2 meters. Ref: WL-CBL-M8-6P-2M • 5 meters. Ref: WL-CBL-M8-6P-5M	
Standalone solar power system	High efficiency solar panel with Solar charging controller and Lead-acid battery Ref.: X-SOL-7AH-20W-5V-5M for USB power Ref.: X-SOL-7AH-20W-12V-5M for-EHR VERSION Ref: X-SOL-14AH-20W-4CH-5V-5M for USB power Ref: X-SOL-14AH-20W-4CH-12V-5M for -EHR VERSION Ref: X-SOL-14AH-80W-4CH-5V-5M for USB power Ref: X-SOL-14AH-80W-4CH-12V-5M for -EHR VERSION More options and references are available on X-SOLAR datasheet	

OPTIONAL ACCESSORIES AND SERVICES	
Solar Panel	Polycrystalline Solar Panel for BeanDevice® Wilow® power supply Maximum Power: 5W, Optimum operating Voltage: 12 VDC Protection Frame: Aluminum Frame, Waterproof IP67 The 3W solar panel works only with LowDutyCycle & Survey/Alarm data acqusiition with battery saver mode enabled The 5W solar panel works only with LowDutyCycle, Survey/Alarm & streaming burst data acqusiition with battery saver mode enabled Country of origin: solar panel from China, assembled and tested in Germany REF: WL-SLP-5W-2M,5W Solar panel with 2 meters of cable length REF: WL-SLP-5W-5M,5W Solar panel with 5 meters of cable length
Calibration certificate	Calibration certificate provided by Beanair GmbH A static calibration method is used on a granite surface plate DIN876 Ref: WL-CERT-CAL

Conditions: Battery saver mode enabled , Temperature 25degC, BeanDevice listening to new config every 18h	Battery Life with Slow Measurement Rate (LDCDA) Internal LiPO Battery
Battery Saver mode Enabled, Measurement Cycle every minute	40 days
Battery Saver mode Enabled, Measurement Cycle every 5 minutes	72 days
Battery Saver mode Enabled, Measurement Cycle every hour	88 days





Conditions: Battery saver mode enabled, Temperature 25degC, BeanDevice listening to new config every 18h

Battery Saver mode Enabled, Measurement Cycle 20s to 1 measurement per day

Battery Life with Slow Measurement Rate (LDCDA) External 5W Solar Panel (REF: WL-SLP-5W-2M) EHR Option

>= 3 years (depends on battery cycle life)

Conditions: Battery saver mode enabled Temperature 25degC

Wakes up every 2 hours, Sample at 200Hz during 20s

Wakes up every 1 hour, Sample at 500Hz during 20s

Wakes up every 20 minutes, Sample at 200Hz during 20s

Battery Life with Fast Measurement Rate (Streaming Burst) - Internal Battery

54 days

34.5 days

18 days

Conditions: Battery saver mode enabled Temperature 25degC

All timing combinatios related to streaming burst option

Battery Life with Fast Measurement Rate (Streaming Burst) - with X-SOLAR-7AH or X-SOLAR-14AH

>= 3 years (depends on battery cycle life)

Conditions: 25degC

Sampling Rate 2000Hz

Sampling Rate 1000Hz

Sampling Rate 100Hz

Battery Life with Fast Measurement Rate [Continuous Streaming] - Internal Battery

11hours 52 minutes

13hours 41 minutes

19hours 46 minutes

Conditions: 25degC

Sampling Rate 10Hz to 2000Hz

Internal Battery Life with Fast Measurement Rate (Continuous Streaming)-with X-SOLAR-7AH or X-SOLAR-14AH

>= 3 years (depends on battery cycle life)



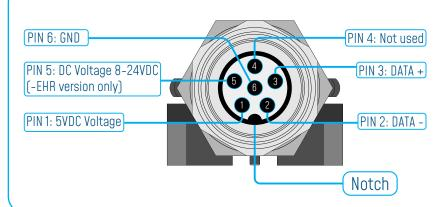


BEANDEVICE® WILOW® FRONT VIEW



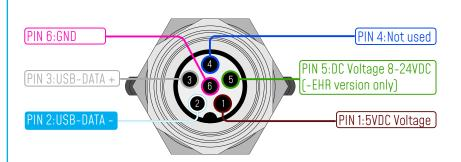
EXTERNAL POWER SUPPLY WIRING CODE

M8-6Pins socket (Male, A-Coding) - PIN ASSIGNATION



Interface Name	M8 Pin assignation			
5VDC Voltage	PIN 1			
DATA -	PIN 2			
DATA +	PIN 3			
Not used	PIN 4			
DC Voltage 8-24VDC (-EHR version only)	PIN 5			
GND	PIN 6			

M8-6Pins Plug (Female, A-Coding) - PIN ASSIGNATION





M8-6Pins Plug

Interface Name	5VDC Voltage	USB DATA -	USB DATA +	Not used	DC Voltage 8-24VDC (-EHR version only)	GND
M8 Pin assignation	PIN 1	PIN 2	PIN 3	PIN 4	PIN 5	PIN 6
Wire Color (A-coding)	BROWN	WHITE	GREY	BLUE	GREEN	PINK









MECHANICAL MOUNTING OPTIONS

By default, the <u>BeanDevice® Wilow®</u> comes with a screw mounting lid.

Two other mounting options are available:

- Magnetic mounting, add the extension –M on your product reference
- 90° bracket, add the extension –BR on your product reference

Mechanical Mounting Options Video





CONTACT US

Headquarter:

Lea Grundig Str. 49, 12687 Berlin, Germany

Email:

info@beanair.com

Phone number:

+49 (0)15510558634



www.facebook.com/BeanAir





www.beanair.com





www.youtube.com/user/BeanairSensors



www.twitter.com/beanair

