

SPDT Switch

DC~4GHz Wide Band Single Pole Double Throw Switch

Device Features

- Typical Isolation = 43.0 dB @ 2GHz
- Typical Insertion Loss = 0.6 dB @ 1GHz
- MSL 1, MSOP 8, Green / RoHS2 compliant
- Commercial, Industrial, Military wireless system, RFID

Product Description

BeRex's SPDT(Wide Band Single Pole Double Throw) Switch BSW841 is designed for Cellular & GSM band with low Insertion Loss and Isolation. This chip is fully passivated for enhanced performance and reliability and packaged in RoHS2-compliant with MSOP8 surface mount package.

It must be used with back side ground soldering.

Parameter	Frequency	Min	Typical	Max	Unit	Remark
Insertion Loss	DC ~ 1 GHz		0.6		MHz	
	DC ~ 2 GHz		0.7			
	DC ~ 3 GHz		0.8			
	DC ~ 4 GHz		0.9			
Isolation	DC ~ 1 GHz		50.1/51.5		dB	
	DC ~ 2 GHz		43.5/45.0			RF1/RF2
	DC ~ 3 GHz		33.0/34.0			
	DC ~ 4 GHz		27.0/27.5			
	DC ~ 1 GHz		26.0		dB	
Deturn Leve / On State	DC ~ 2 GHz		21.0			
Return Loss / On State	DC ~ 3 GHz		23.5			
	DC ~ 4 GHz		16.0			
Return Loss / Off State	0.5 ~ 4 GHz		17.0		dB	
Input P1 dB	DC ~ 1 GHz		24.0		dBm	
	DC ~ 2 GHz		23.0			
	DC ~ 3 GHz		22.0			
	DC ~ 4 GHz		22.0			
Input IP3	DC ~ 1 GHz		47.0		dBm	
	DC ~ 2 GHz		48.0			Two-Tone Input Power_5dBm/tone
	DC ~ 3 GHz		47.0			
	DC ~ 4 GHz		46.0			
Switching Speed	DC ~ 4 GHz		40		ns	t _{RISE} , t _{FALL} (10/90%RF)
	DC ~ 4 GHz		60			t _{on} , t _{off} (50%CTL to 10/90%RF)

Typical Performance

Device performance _ measured on BeRex E/B at 25°C, 50ohm system, Vctl=0/+5Vdc, DC Blocks _ required each port.

Absolute Maximum Ratings

Parameter	Rating
Input Power	1W(CW)dBm
Storage Temperature	-55 to +155°C
Operating Temperature	-40 to +85°C

Operation of this device above any of these parameters may result in permanent damage.

•website: <u>www.berex.com</u>

•email: sales@berex.com

Specifications and information are subject to change without notice. BeRex is a trademark of BeRex. All other trademarks are the property of their respective owners. © 2021 BeRex





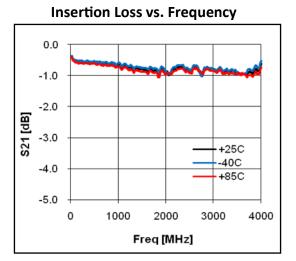
SPDT Switch

DC~4GHz Wide Band Single Pole Double Throw Switch

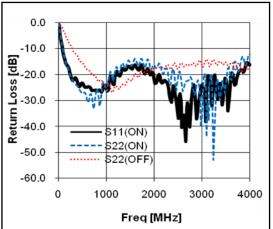
Function Block Diagram Evaluation Board Drawing • • • A RF2 8 1 • 0 0 В C • GND 2 ø • RFC 🖪 GND ٠ 0 • 91116 Board N/C ⊡ RF1 • 0 • 5 1 2 • 0 m • • • • • • • Bottom GND • 0 C • • 0 Pins 6, 7, Bottom Plate must be DC and RF grounded.



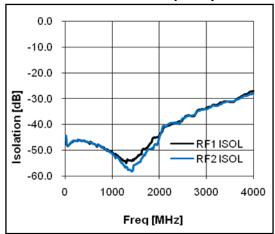
(Vctl=0/+5Vdc, T=25°C)



Return Loss vs. Frequency



Isolation vs. Frequency



BeRex

•website: <u>www.berex.com</u>

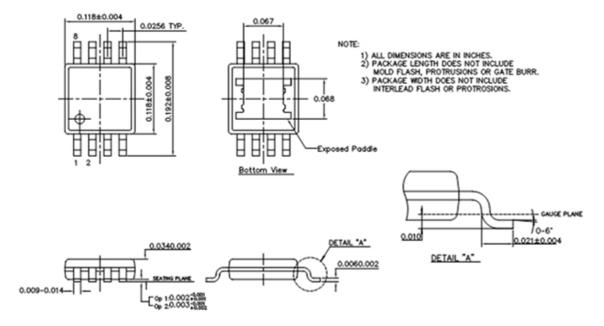
•email: sales@berex.com

Specifications and information are subject to change without notice. BeRex is a trademark of BeRex. All other trademarks are the property of their respective owners. © 2021 BeRex



SPDT Switch

DC~4GHz Wide Band Single Pole Double Throw Switch



Package Outline Drawing

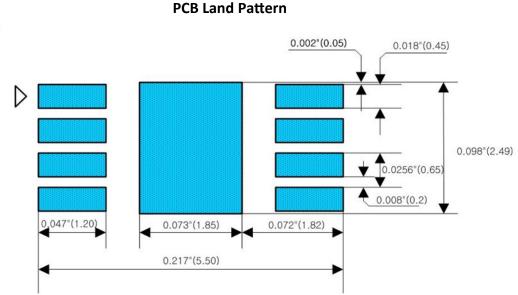
Truth Table

Control	Voltage	Signal Path State		
A (Vdc)	B (Vdc)	RFC to RF1	RFC to RF2	
0	+5	ON	OFF	
+5	0	OFF	ON	



SPDT Switch

DC~4GHz Wide Band Single Pole Double Throw Switch



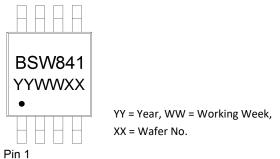
Suggested PCB Land Pattern and PAD Layout

Note: 1. Connection to Bottom Ground with multiple via holes.

- 2. Via holes _ as many as possible.
- 3. All Dimensions _ millimeters.

4. PCB lay out _ on BeRex website.

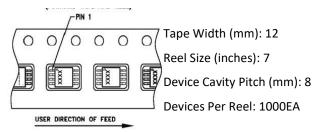




Tape & Reel

MSOP8

Packaging information:



•website: www.berex.com



SPDT Switch

DC~4GHz Wide Band Single Pole Double Throw Switch

Lead plating finish

100% Tin Matte finish

(All BeRex products undergoes a 1 hour, 150 degree C, Anneal bake to eliminate thin whisker growth concerns.)

MSL / ESD Rating

ESD Rating:	Class 1C
Value:	Passes <2000V
Test:	Human Body Model (HBM)
Standard:	JEDEC Standard JESD22-A114
MSL Rating:	Level 1 at +260°C convection reflow
Standard:	JEDEC Standard J-STD-020

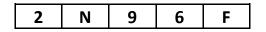


Proper ESD procedures should be followed when handling this device.

RoHS Compliance

This part is compliant with Restrictions on the Use of Certain Hazardous Substances in Electrical and Electronic Equipment (RoHS) Directive 2011/65/EU as amended by Directive 2015/863/EU. This product also is compliant with a concentration of the Substances of Very High Concern (SVHC) candidate list which are contained in a quantity of less than 0.1%(w/w) in each components of a product and/or its packaging placed on the European Community market by the BeRex and Suppliers.

NATO CAGE code:



•website: <u>www.berex.com</u>

•email: sales@berex.com