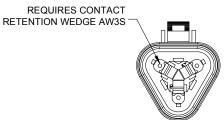


| | | | REVISIONS | | | |
|---|-----|--------|------------------------|---------|-------|-------|
| | REV | ECO | DESCRIPTION | DATE | BY | APPR |
| | A3 | - | RELEASE NEW DWG FORMAT | 06JAN14 | JARRY | |
| | A4 | C0540S | UPDATE DIMENSIONS | 05AUG16 | JONY | TOMMY |
| Ī | A5 | - | ADD COLOR OPTION | 23NOV20 | LOUIE | TOMMY |

PART NUMBER CHART



NOTES: UNLESS OTHERWISE SPECIFIED

1. MATERIAL:

HOUSING: THERMOPLASTIC SEAL: SILICONE RUBBER

2. MODIFICATIONS: END CAP;

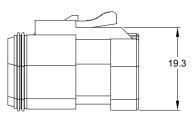
REDUCED DIA. WIRE SEAL

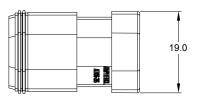
- 3. SPECIFICATIONS:
 - 3.1 CURRENT RATING: 13 AMPS
 - 3.2 OPERATING TEMPERATURE: -55°C TO +125°C
 - 3.3 DIELECTRIC WITHSTANDING VOLTAGE: LESS THAN 2 MILLIAMPS CURRENT LEAKAGE @ 1500 VOLTS AC.
 - 3.4 INSULATION RESISTANCE: 1000 MEGOHMS MIN @ 25°C.
 - 3.5 MOISTURE RESISTANCE:

IP68(1M OF WATER FOR A PERIOD OF 24 HOURS, MATED CONDITION)

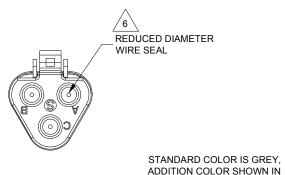
- IP69K(MATED CONDITION)
- 3.6 MATING CYCLE DURABILITY: 100 CYCLES
- 3.7 RoHS COMPLIANT
- 4. MATING PART: AT04-3P* RECEPTACLE (* = MODIFICATIONS AND COLORS)
- 5. ALL DIMENSIONS ARE FOR REFERENCE USE ONLY.
- 6 CONTACT SIZE AND REAR SEAL WIRE RANGE:

| CONTACT | MIN. INSUL | MAX. INSUL | TYPICAL |
|---------|------------|------------|---------------------------|
| SIZE | O.D. | O.D. | WIRE RANGE |
| 16 | 1.35 mm | 3.05 mm | 14 - 20 AWG |
| | (.053 in) | (.120 in) | (2.0-0.5mm ²) |





| PART NUMBER CHART | | | |
|-------------------|-----------------|--|--|
| COLOR | PART NUMBER | | |
| GREY | AT06-3S-MM01 | | |
| BLACK | AT06-3S-MM01BLK | | |
| BLUE | AT06-3S-MM01BLU | | |
| BROWN | AT06-3S-MM01BRN | | |
| GREEN | AT06-3S-MM01GRN | | |
| RED | AT06-3S-MM01RED | | |
| WHITE | AT06-3S-MM01WHT | | |
| YELLOW | AT06-3S-MM01YEL | | |
| ORANGE | AT06-3S-MM01ORG | | |



STANDARD MOLDED COLOR IS GREY. ADDITIONAL COLORS SHOWN IN PART NUMBER CHART ARE AVAILABLE VIA SPECIAL ORDER.

| SEE PART NUMBER CHART | | REF: DT063S-CE01, DT063S-CE05 | | | |
|--|--|--|---|---|------|
| PART NUMBER | | | | DESCRIPTION | ITEM |
| QUANTITY | | MA | TERI | ALS LIST | |
| UNLESS OTHERWISE SPECIFIED 1) All dimensions are in metric(mm). 2) Tolerances are as follows: | | SIGNATUR | ES DATE | Amphonol | |
| | | DRAWN: LOUIE | 23NOV20 | Amphenol | |
| 2 PL DEC ±0.15 3 PL DEC ±0.08 | | | 25NOV20 | Sine Systems - www.amphenol-sine.com | |
| 3) Note reference = X MATERIAL SPECIFICATIONS: | | ENGINEER: | | 44724 Morley Drive Clinton Township, MI 48036 | |
| | | APPROVAL: TOMMY | 27NOV20 | I | |
| | | CUSTOMER: | | PLUG, 3 SOCKET, AT SERIES, END CAP, | |
| | | THIS DRAWING IS SUPPL | | REDUCED DIAMETER WIRE SEAL | |
| PROCESS SPECIFICATIONS: NEXT ASSY: | | SPECIFICATIONS AND PE SHOWN HEREON ARE TH THE AMPHENOL CORPOR OF REPRODUCTION ARE DIMENSIONS ARE SUBJE | RFORMANCE DATA IE PROPERTY OF RATION. NO RIGHTS IMPLIED. ALL | | \5 |
| | | MANUFACTURING VARIA | | SCALE: NONE SHEET 1 OF | 1 |

TITLE: PLUG,3 SOCKET,AT SERIES,END CAP,REDUCED DIA. WIRE SEAL DWG NO: AT06-3S-MM01XXX REV: A5

오

A Series™ - Contact Size 16 Options (Works with: AT, ATV, AHD-9, ARC, DuraMate and PanelMate Series)

| | Machined Contacts, Sockets & Pins | | | |
|-------------------|--|------|-------|----------|
| Part Number | Description | Size | AWG | Туре |
| AT60-215-1631 | Male Contact - Pin, Gold-plated | 16 | 14 | Machined |
| AT62-209-1631 | Female Contact - Socket, Gold-plated | 16 | 14 | Machined |
| AT60-215-16141 | Male Contact - Pin, Nickel-plated | 16 | 14 | Machined |
| AT62-209-16141 | Female Contact - Socket, Nickel-plated | 16 | 14 | Machined |
| AT60-202-1631 | Male Contact - Pin, Gold-plated | 16 | 16-20 | Machined |
| AT62-201-1631 | Female Contact - Socket, Gold-plated | 16 | 16-20 | Machined |
| AT60-202-16141 | Male Contact - Pin, Nickel-plated | 16 | 16-20 | Machined |
| AT62-201-16141 | Female Contact - Socket, Nickel-plated | 16 | 16-20 | Machined |
| AT60-202-1631-22 | Male Contact - Pin, Gold-plated | 16 | 22-24 | Machined |
| AT62-201-1631-22 | Female Contact - Socket, Gold-plated | 16 | 22-24 | Machined |
| AT60-202-16141-22 | Male Contact - Pin, Nickel-plated | 16 | 22-24 | Machined |
| AT62-201-16141-22 | Female Contact - Socket, Nickel-plated | 16 | 22-24 | Machined |

| Tooling - Machined Contacts | | | |
|-----------------------------|---|--|--|
| Part Number Description | | | |
| AUTK-20 | Hand Crimp Tool, Size 20 | | |
| AUTK-100 | Universal Heavy Duty Contact Crimping Tool Kit, Size 12/16/20 | | |
| CA-5D12 | Universal Hand Crimp Tool, Size 12/16/20 | | |
| CA-5E12 | Pneumatic Crimp Tool, Size 12/16/20 | | |

| Contact Removal Tools (For both Machined or Stamped & Formed Contacts) | | |
|--|--|--|
| Part Number | Description | |
| ATRT-100 | Contact and Wedgelock Extraction Tool | |
| AT11-310-1605 | Contact Removal Tool, Plastic, Size 16 | |

| Sealing Plugs (For both Machined or Stamped & Formed Contacts) | | |
|--|---|--|
| Part Number | Description | |
| A114017 | Sealing Plug, Size 16, White | |
| A114017-SR | Sealing Plug, Size 16, SR01 Series, Black | |
| AT13-217-1605 | Locking Sealing Plug, Size 16, Grey | |
| AT13-217-1605-SR | Locking Sealing Plug, Size 16, SR01 Series, Red | |

| Stamped & Formed Contacts, Sockets & Pins | | | | |
|---|--|------|-------|------------------|
| Part Number | Description | Size | AWG | Туре |
| AT60-14-0144 | Male Contact - Pin, Gold-plated | 16 | 14-16 | Stamped & Formed |
| AT62-14-0144 | Female Contact - Socket, Gold-plated | 16 | 14-16 | Stamped & Formed |
| AT60-14-0122 | Male Contact - Pin, Nickel-plated | 16 | 14-16 | Stamped & Formed |
| AT62-14-0122 | Female Contact - Socket, Nickel-plated | 16 | 14-16 | Stamped & Formed |
| AT60-16-0144 | Male Contact - Pin, Gold-plated | 16 | 16-18 | Stamped & Formed |
| AT62-16-0144 | Female Contact - Socket, Gold-plated | 16 | 16-18 | Stamped & Formed |
| AT60-16-0122 | Male Contact - Pin, Nickel-plated | 16 | 16-18 | Stamped & Formed |
| AT62-16-0122 | Female Contact - Socket, Nickel-plated | 16 | 16-18 | Stamped & Formed |
| AT60-16-0644 | Male Contact - Pin, Gold-plated | 16 | 18-20 | Stamped & Formed |
| AT62-16-0644 | Female Contact - Socket, Gold-plated | 16 | 18-20 | Stamped & Formed |
| AT60-16-0622 | Male Contact - Pin, Nickel-plated | 16 | 18-20 | Stamped & Formed |
| AT62-16-0622 | Female Contact - Socket, Nickel-plated | 16 | 18-20 | Stamped & Formed |
| AT60-16-0844 | Male Contact - Pin, Gold-plated | 16 | 20-22 | Stamped & Formed |
| AT62-16-0844 | Female Contact - Socket, Gold-plated | 16 | 20-22 | Stamped & Formed |
| AT60-16-0822 | Male Contact - Pin, Nickel-plated | 16 | 20-22 | Stamped & Formed |
| AT62-16-0822 | Female Contact - Socket, Nickel-plated | 16 | 20-22 | Stamped & Formed |

| Tooling - Stamped & Formed Contacts | | |
|-------------------------------------|-------------------------------------|--|
| MFX-3950 | Crimp Die - Size 16, 18-20AWG | |
| MFX-3953 | Crimp Die - Size 16, 16-18AWG | |
| MFX-3975 | Crimp Die - Size 16, 14-16AWG | |
| MFX-3990 | Crimp Die - Size 16, 20-22AWG | |
| ATT-16-00 | Hand Crimp Tool - Size 16, 14-16AWG | |
| ATT-16-01 | Hand Crimp Tool - Size 16, 18-20AWG | |
| ATT-1612-03 | Hand Crimp Tool - Size 16, 20-22AWG | |