ACR1004A

Request Samples



Check Inventory (>)



10.0 x 4.0 x 1.5 mm **RoHS/RoHS II Compliant** MSL Level = N/A

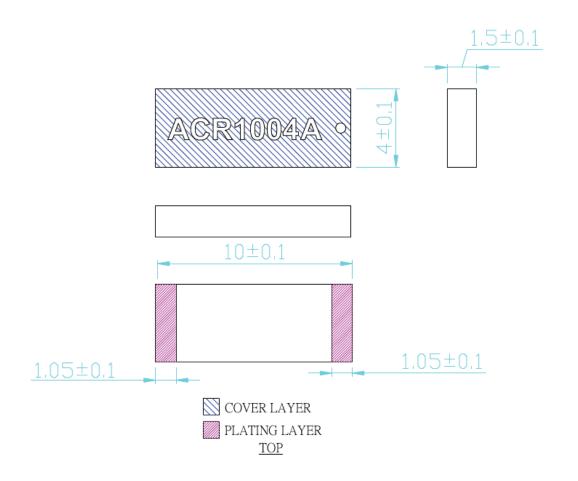
Features

- Compact
- Low Profile
- LTCC Chip Antenna
- High Peak Gain of 4 dBi
- Optimal Efficiency
- SMD Component

Applications

- IoT
- M2M
- Medical devices
- **Smart Wearables**
- **Consumer Electronics**
- VR/AR solutions
- Home / Building Automation

Product Dimensions



Unit: mm



5101 Hidden Creek Ln Spicewood TX 78669 Phone: 512-371-6159 | Fax: 512-351-8858

REVISED: 08-04-21

ACR1004A

Request Samples (>)



Check Inventory (>)



10.0 x 4.0 x 1.5 mm **RoHS/RoHS II Compliant** MSL Level = N/A

Electrical Specification

Parameter		Specification	Unit	
	Min	Тур	Max	Cint
Operating Fraguency	2400		2500	MHz
Operating Frequency	5150		7125	MITZ
Peak Gain			4.02	dBi
Average Gain			-2.71	dBi
Efficiency	53		79	%
Impedance		50	Ω	
Polarization		Linear		

Note: The chip antenna performance is evaluated as per the evaluation board dimension of 100 x 50 mm. Frequency detuning may occur based on the application materials and environment which can be compensated using a suitable matching circuit.

Mechanical Specification

Parameter	Specification
Antenna Dimension	10.0 x 4.0 x 1.5 mm
Evaluation Board Dimension	100.0 x 50.0 x 0.8 mm
Mounting Type	Surface Mount

Environmental Specification

Parameter	Specification
Operating Temperature	-30°C to +85°C
Storage Temperature	-40°C to +85°C
RoHS	Compliant
Termination	Ag
Pb-Free	Yes
Relative Humidity	0-95 %



ACR1004A

Request Samples (>)

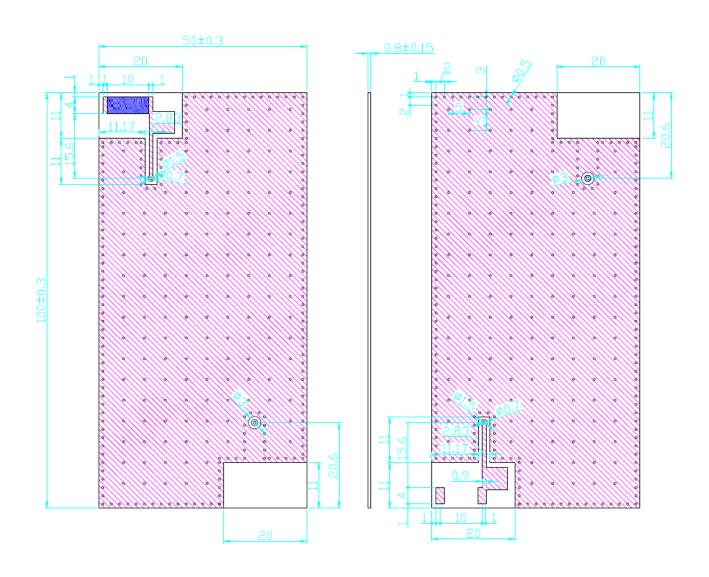


Check Inventory (>)



10.0 x 4.0 x 1.5 mm RoHS/RoHS II Compliant MSL Level = N/A

Evaluation Board Dimensions



Unit: mm



5101 Hidden Creek Ln Spicewood TX 78669 Phone: 512-371-6159 | Fax: 512-351-8858

REVISED: 08-04-21

ACR1004A

Request Samples (>)




Check Inventory (>)




10.0 x 4.0 x 1.5 mm **RoHS/RoHS II Compliant** MSL Level = N/A

Evaluation Board Marking

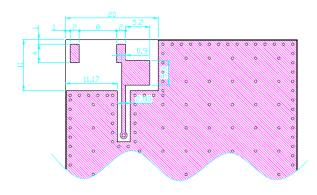


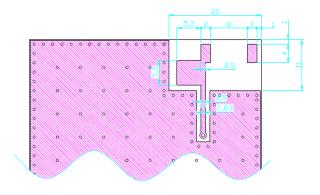
₩elding paint TOP Layer ■Bare copper area



₩ Welding paint Bottom Layer ■ Bare copper area

Layout Dimensions





Unit: mm



5101 Hidden Creek Ln Spicewood TX 78669 Phone: 512-371-6159 | Fax: 512-351-8858

www.abracon.com

For terms and conditions of sales, please visit:

REVISED: 08-04-21

ACR1004A

Request Samples (>)

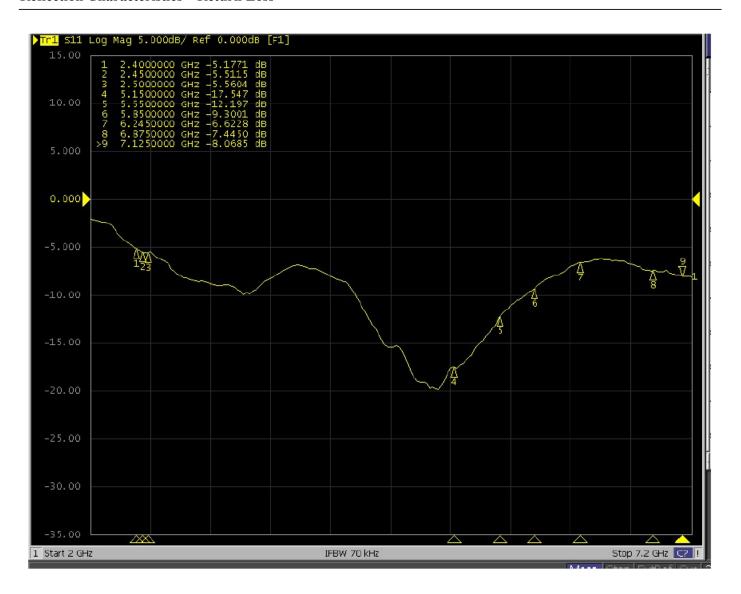


Check Inventory (>)



10.0 x 4.0 x 1.5 mm **RoHS/RoHS II Compliant** MSL Level = N/A

Reflection Characteristics – Return Loss





ACR1004A

Request Samples (>)

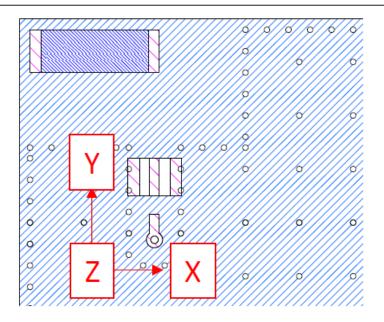


Check Inventory (>)



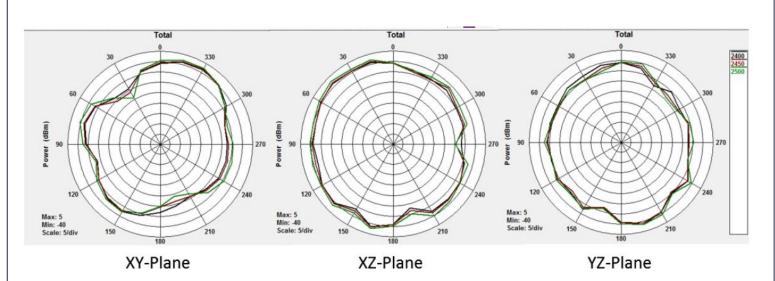
10.0 x 4.0 x 1.5 mm RoHS/RoHS II Compliant MSL Level = N/A

Radiation Characteristics



2D Pattern

2450MHz





ACR1004A

Request Samples (>)

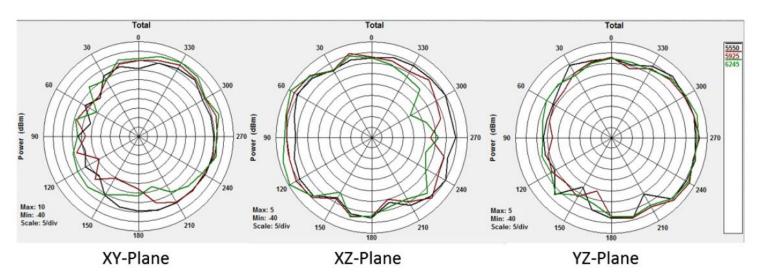


Check Inventory (>)

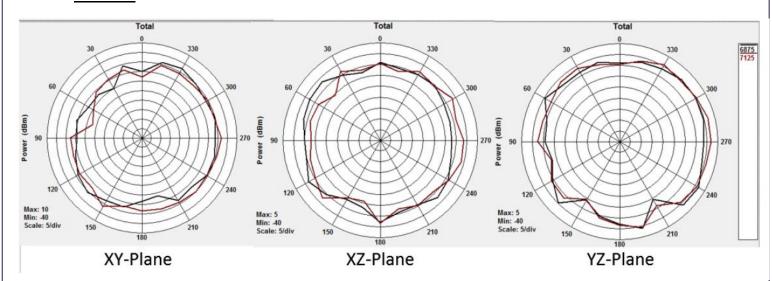


10.0 x 4.0 x 1.5 mm **RoHS/RoHS II Compliant** MSL Level = N/A

5550MHz



6875MHz





ACR1004A

Request Samples (>)



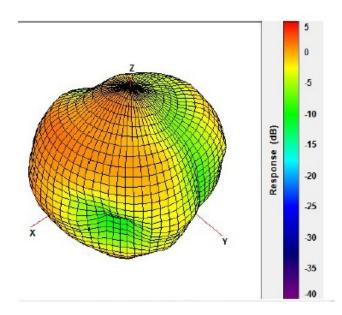
Check Inventory (>)



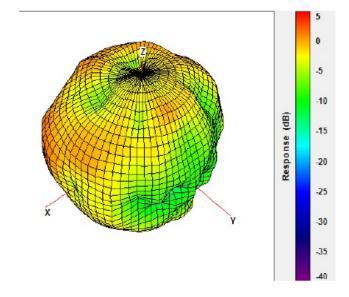
10.0 x 4.0 x 1.5 mm RoHS/RoHS II Compliant MSL Level = N/A

3D pattern

2400 MHz



5550 MHz





5101 Hidden Creek Ln Spicewood TX 78669 Phone: 512-371-6159 | Fax: 512-351-8858

REVISED: 08-04-21

ACR1004A

Request Samples (>)

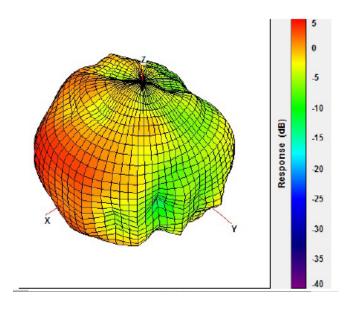


Check Inventory (>)

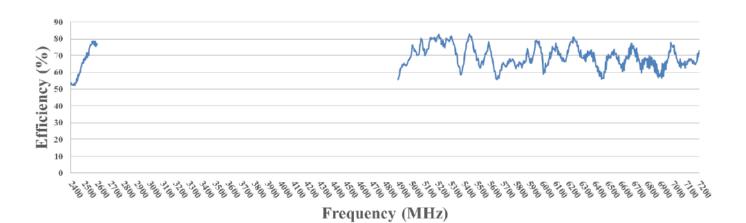


10.0 x 4.0 x 1.5 mm RoHS/RoHS II Compliant MSL Level = N/A

6875 MHz



Efficiency





5101 Hidden Creek Ln Spicewood TX 78669 Phone: 512-371-6159 | Fax: 512-351-8858

REVISED: 08-04-21

ACR1004A

Request Samples

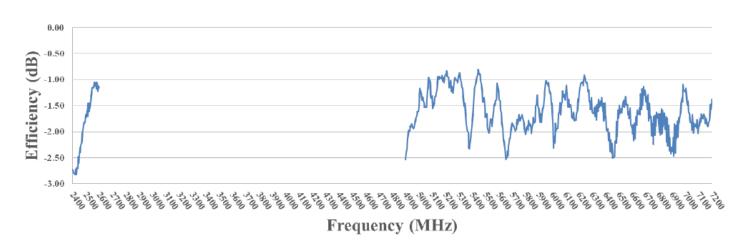


Check Inventory

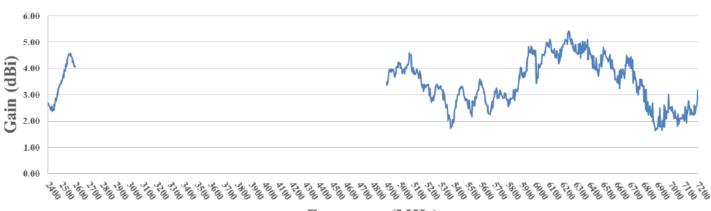


10.0 x 4.0 x 1.5 mm RoHS/RoHS II Compliant MSL Level = N/A

Average Gain



Peak Gain



Frequency (MHz)

Frequency (MHz)	2400	2450	2500	5150	5550	5925	6425	6875	7125
Efficiency (%)	53.55	54.98	67.95	79.58	64.54	68.34	60.61	64.98	67.59
Average Gain (dB)	-2.71	-2.60	-1.68	-0.99	-1.90	-1.65	-2.17	-1.87	-1.70
Peak Gain (dBi)	2.66	2.59	3.54	3.78	2.57	3.74	4.02	2.00	2.29



ACR1004A

Request Samples (>)



Check Inventory (>)



10.0 x 4.0 x 1.5 mm RoHS/RoHS II Compliant MSL Level = N/A

Reliability Test Report

Test Item	Test Condition / Method	Specification
Humidity Test	The device is subjected to +85°C and 90%~95% for 96h~98h, then dry out at normal temperature	After the test, examine its appearance and functions
High Temperature Exposure	Device is subjected to 85°C temperature for 16h, and measured after 24h leaving in 25°C±5°C and less than 65% relative humidity.	After the test, examine its appearance and functions
Low Temperature	Device is subjected to -40°C temperature for 16h, and measured after 24h leaving in 25°C±5°C and less than 65% relative humidity.	After the test, examine its appearance and functions
Sinusoidal Vibration Test	Frequency: 5Hz~200Hz~5Hz Total amplitude: 2.0 mm Test times: 4hrs (Two hrs each in X and Y directions) and 4hrs in Z direction.	After the test, examine its appearance and functions
Vibration test in Packaged condition	Frequency: 15Hz~60Hz~15Hz Total amplitude: 2.0 mm Test times: 6hrs (Two hrs each in X,Y and Z direction.)	After the test, examine its appearance and functions
Solder Ability	Soaked in solder bath at 270°C±5°C for 10s±0.5s and then left for 1hr or more at 25±5°C	After the test, examine its appearance and functions
Adhesion test	Device is subjected to be soldered on test PCB. Then apply 5N of force for 10s±1s in the direction parallel to the substrate	After the test, examine its appearance and functions
Free fall test in packaged condition	Drop the object, to a concrete surface from the height of 90 cm on one corner, 3 edges and six faces once each i.e 10 times in total	After the test, examine its appearance and functions



ACR1004A

Request Samples (>)

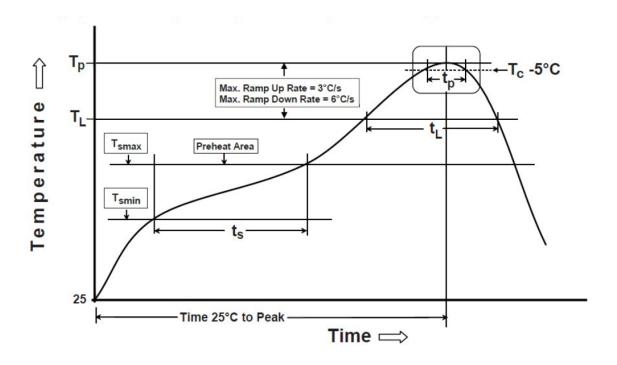


Check Inventory (>)



10.0 x 4.0 x 1.5 mm RoHS/RoHS II Compliant MSL Level = N/A

Recommended Soldering Profile



Phase	Profile features	Pb-Free Assembly (SnAgCu)	
Preheat	-Temperature Min(Tsmin) -Temperature Max(Tsmax) -Time(ts) form (Tsmin to Tsmax)	150°C 200°C 60-120 seconds	
Ramp-up	Avg. Ramp-up Rate (Tsmax to TP)	3°C/second(max)	
Reflow	-Temperature(TL) -Total Time above TL (t L)	217°C 30-100 seconds	
Peak	-Temperature(TP) -Time(tp)	260°C 20-30 second	
Ramp-down	Rate	6°C / second max.	
Time from 25°C to Peak Temperature		8 minutes max.	
Composition of solder paste		96.5Sn/3Ag/0.5Cu	
Solder Paste Model		SHENMAO PF606-P26	



5101 Hidden Creek Ln Spicewood TX 78669 Phone: 512-371-6159 | Fax: 512-351-8858

ACR1004A

Request Samples (>)



Check Inventory (>)

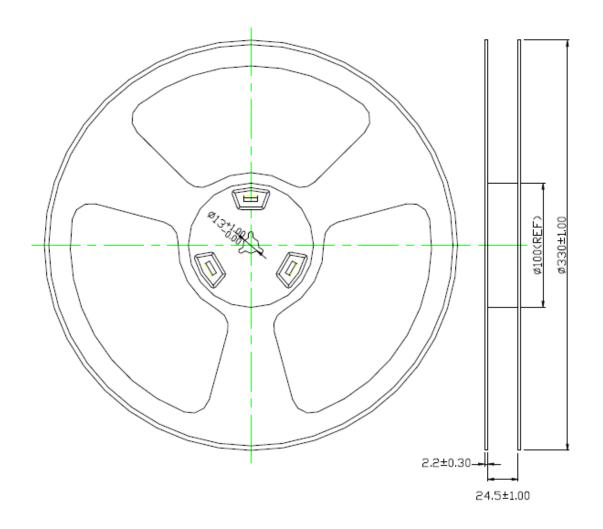


10.0 x 4.0 x 1.5 mm RoHS/RoHS II Compliant MSL Level = N/A

Packaging

Packaging Type: Tape & Reel Number of Pieces per Reel: 2000

Reel Specifications





5101 Hidden Creek Ln Spicewood TX 78669 Phone: 512-371-6159 | Fax: 512-351-8858

REVISED: 08-04-21

ACR1004A

Request Samples (>)

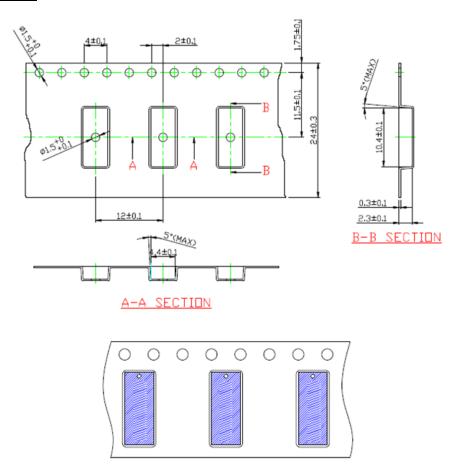


Check Inventory (>)



10.0 x 4.0 x 1.5 mm RoHS/RoHS II Compliant MSL Level = N/A

Tape Specifications



ATTENTION: Abracon LLC's products are COTS – Commercial-Off-The-Shelf products; suitable for Commercial, Industrial and, where designated, Automotive Applications. Abracon's products are not specifically designed for Military, Aviation, Aerospace, Life-dependent Medical applications or any application requiring high reliability where component failure could result in loss of life and/or property. For applications requiring high reliability and/or presenting an extreme operating environment, written consent and authorization from Abracon LLC is required. Please contact Abracon LLC for more information.



5101 Hidden Creek Ln Spicewood TX 78669 Phone: 512-371-6159 | Fax: 512-351-8858

REVISED: 08-04-21