

APPARATUS WITHOUT WRITTEN PERMISSION.

## MATERIAL:

CABLE DIAMETER

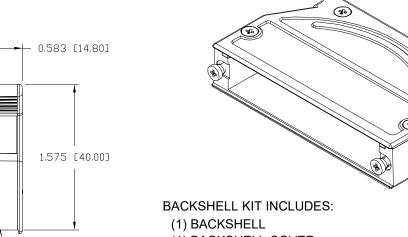
0.551 [14.00] MAX

0.504 [12.80]

BACKSHELL: ZINC ALLOY COVER: ZINC ALLOY

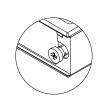
MOUNTING SCREWS: STEEL, NICKEL PLATED HOUSING SCREWS: STEEL, ZINC PLATED GROUNDING SCREW: STEEL, ZINC PLATED

CABLE SLOT COVER: ZINC ALLOY OPERATING TEMP: -55°C TO +90°C



- (1) BACKSHELL COVER
- (2) MOUNTING SCREWS (#4-40)
- (4) HOUSING SCREWS (M2.5x0.45)
- (1) GROUNDING SCREW (M2.5x0.45)
- (2) CABLE SLOT COVER

\*\*SEE PAGE 2 FOR CABLE CLAMPS



Mounting screw(s) shown to the left will not mate with any NorComp current hardware options. Please refer to NorComp 975M Series product page for slide lock hardware options (purchased separately).

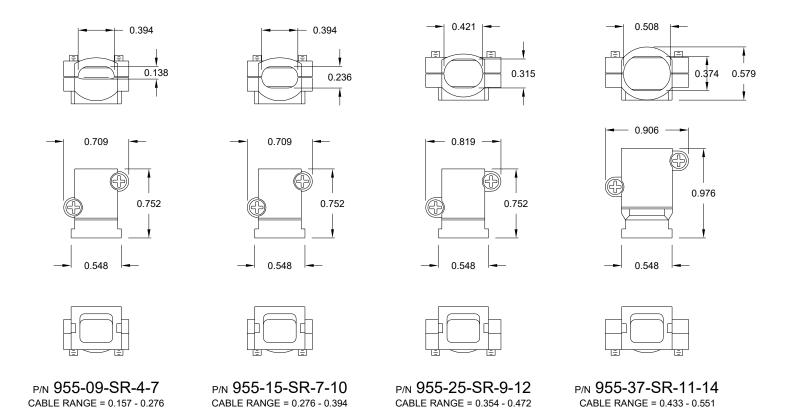
UNITS = inch [mm]

DO NOT SCALE FROM DRAWING



REV SCALE: SHEET OF NTS 1 2 DWG NO. 975M037-030R121

## CABLE CLAMPS ORDERED SEPARATELY



RoHS COMPLIANT



THESE DRAWINGS AND SPECIFICATIONS ARE THE PROPERTY OF NorComp AND SHALL NOT BE REPRODUCED, COPIED OR USED AS THE BASIS FOR THE MANUFACTURE OR SALE OF APPARATUS WITHOUT WRITTEN PERMISSION

DRAWN:

M. SIGMON

DATE: 08/16/2016

UNITS = inch

DO NOT SGALE FROM DRAWING



SCALE: SHEET NTS 2

DWG NO.

975M037-030R121

REV