<u>Contact Dimensions:</u>
521-P.C. Tail .025 Sq.(0.64 Sq.) - Tail LG=.150(3.81)
.100 (2.54) Contact Spacing x .200 (5.08) Row Spacing



.160[4.06] POINT OF CONTACT

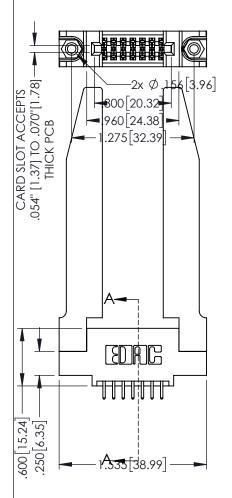
[3.81]

345-ENG-MASTER

DATE:MAY.16/2017

.330[8.38] CARD SLOT

1



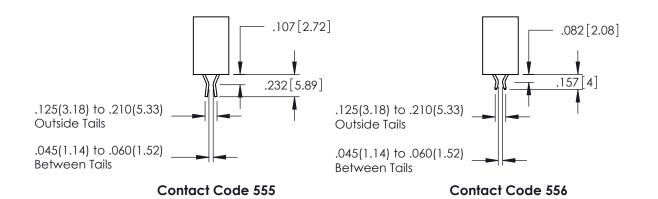
345/395 SERIES CARD EDGE CONNECTOR		ACAD REFERENCE NO	
		DRAWN: R.STA.	MONICA
		CHECKED:	
FDAC INC	THESE DRAWINGS AND SPECIFICATIONS	SOME:	1.1

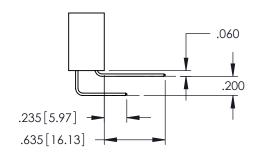
INSULATOR MATERIAL: THERMOPLASTIC PBT BLACK, UL 94V-0 CONTACT MATERIAL; COPPER TIN ALLOY CONTACT PLATING: GOLD ON THE MATING AREA, TIN PLATING ON THE CONTACT TAILS, NICKEL UNDERPLATE

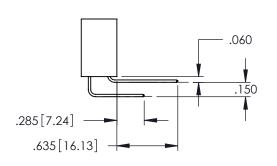
YOUR CONNECTION TO QUALITY & SERVICE

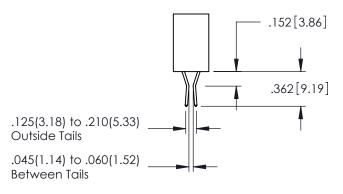
	CHECKED:		DATE:		
	SCALE:	1:1	SHEET '	OF 2	
ED	DRAWING	NUMBER	•	ISSUE	
3	345-ENG-MASTER			1	

SECTION A-A









Contact Code 558

Contact Code 559

Contact Code 560

INSULATOR MATERIAL: THERMOPLASTIC POLYESTER, UL 94V-0 DAP MATERIAL AVAILABLE UPON REQUEST

CONTACT MATERIAL; COPPER ALLOY CONTACT PLATING: GOLD ON THE MATING AREA, TIN PLATING ON THE CONTACT TAILS, NICKEL UNDERPLATE

345/395 SERIES CARD EDGE CONNECTOR CONTACT CODE 555,556,558,559,560 DIMENSIONS

YOUR CONNECTION TO QUALITY & SERVICE

ACAD REFERENCE NO. 345-ENG-MASTER DATE:MAY.16/2017 DRAWN: R.STA.MONICA 1:1 SHEET 2 OF 2

345-ENG-MASTER